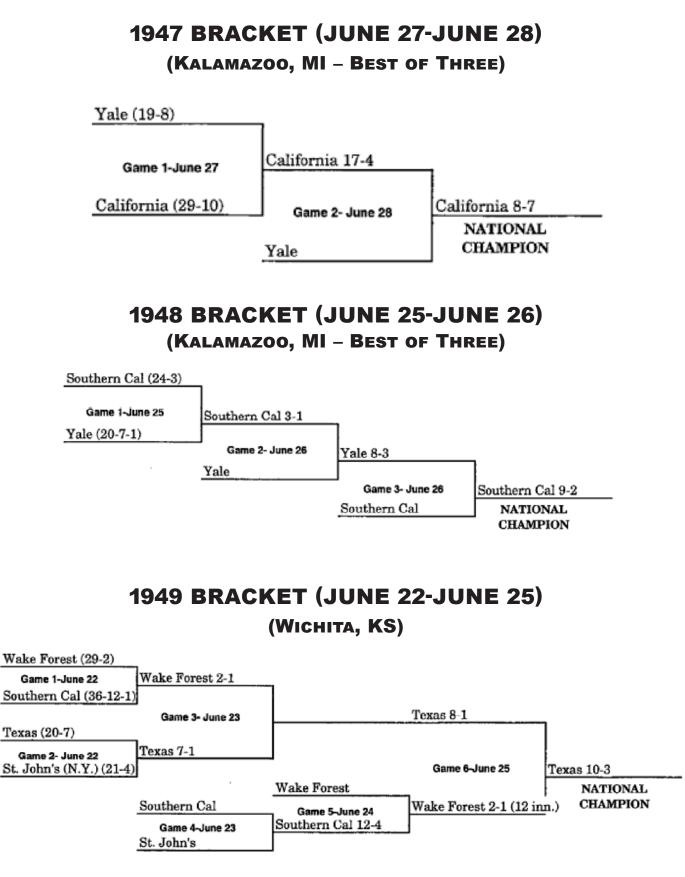
CWS BRACKETS

CWS Brackets 1947-2018 2




CWS BRACKETS 1947-2018

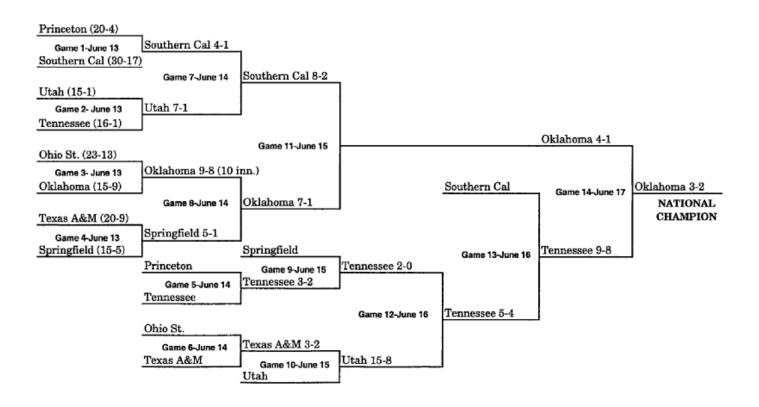
Note: Won-lost records (listed in parenthesis after each team's name) include district/regional/super regional results and reflect that team's record entering the CWS.



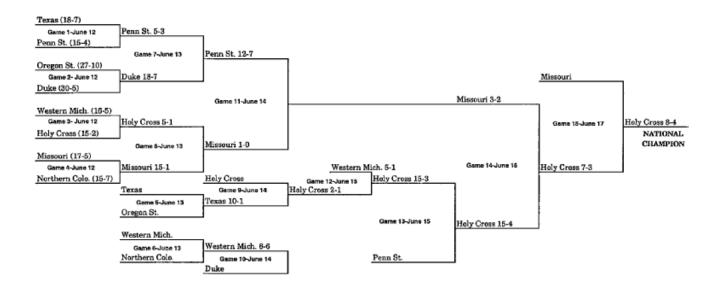
1950 BRACKET (JUNE 15-JUNE 23)



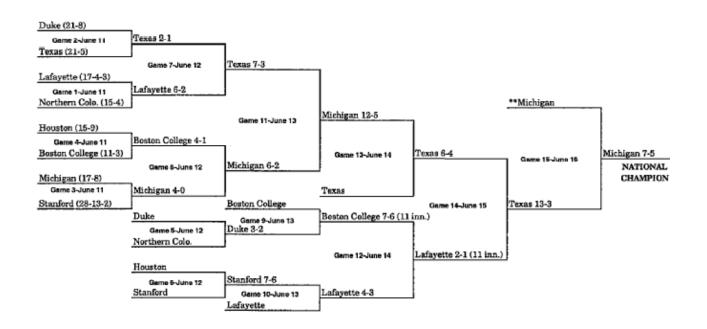
1951 BRACKET (JUNE 13-JUNE 17)



1952 BRACKET (JUNE 12-JUNE 17)



1953 BRACKET (JUNE 11-JUNE 16)



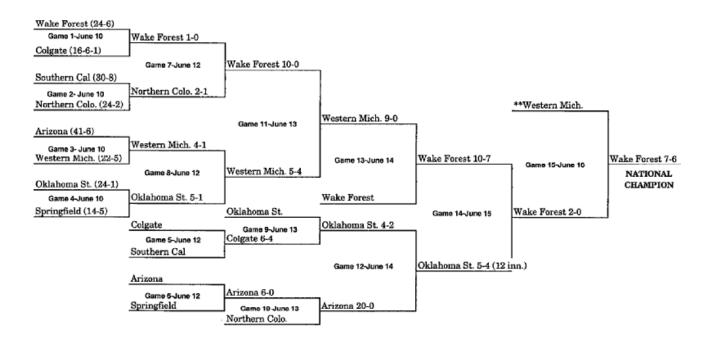
**When three teams remain after Game 13, a drawing determines which team receives a bye to the championship game

1954 BRACKET (JUNE 10-JUNE 16)

| Massachusetts (14-5) | | | | | | |
|-----------------------|-----------------------|-------------------|------------------------|-------------------------|---------------------|--------------|
| Game 1-June 10 | Michigan St. 16-5 | 1 | | | | |
| Michigan St. (22-8-1) | J | | | | | |
| | Game 7-June 11 | Michigan St. 2-1 | | | | |
| Arizona (39-7) | _ | | | | | |
| Game 2- June 10 | Arizona 12-1 | | | | | |
| Oregon (18-6) | | | | | **Rollins | - |
| | | Game 11-June 12 | Rollins 5-4 | | | |
| Rollins (22-6) | _ | | | | | |
| Game 3- June 10 | Rollins 9-5 (11 inn.) | - | | | | |
| Oklahoma St. (16-9) | | | Game 13-June 13 | Michigan St. 3-2 (10 in | n.) Game 15-June 16 | Missouri 4-1 |
| | Game 8-June 11 | Rollins 4-1 | J | | | NATIONAL |
| Lafayette (16-6) | | | | | | CHAMPION |
| Game 4-June 10 | Missouri 5-3 | | Michigan St. | | | |
| Missouri (17-3) | | Missouri | | Game 14-June 14 | Missouri 4-3 |] |
| | Massachusetts | Game 9-June 12 | Missouri 8-1 | | | - |
| | Game 5-June 11 | Massachusetts 5-3 | | | | |
| | Oregon | | | | | |
| | | | Game 12-June 13 | Missouri 7-3 | | |
| | Oklahoma St. | - | | | | |
| | Game 6-June 11 | Oklahoma St. 4-2 | | | | |
| | Lafayette | Game 10-June 12 | Oklahoma St. 5-4 (14 i | nn.) | | |
| | | Arizona |] | | | |

**When three teams remain after Game 13, a drawing determines which team receives a bye to the championship game.

1955 BRACKET (JUNE 10-JUNE 16)



**When three teams remain after Game 13, a drawing determines which team receives a bye to the championship game.

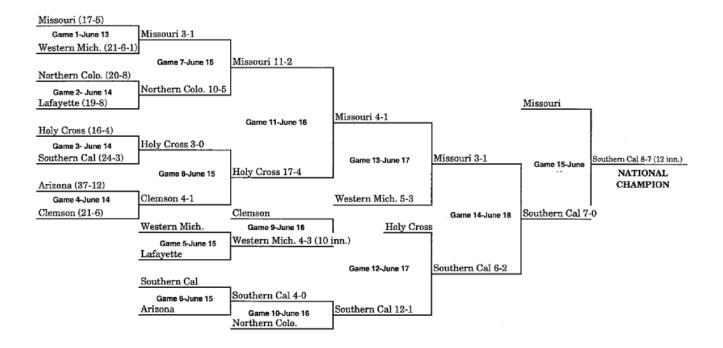
1956 BRACKET (JUNE 9-JUNE 14)

| New York U. (16-4-1) | | | | | | |
|-----------------------|-------------------|-------------------|-----------------|-----------------|------------------|----------------|
| Game 1-June 9 | Arizona 3-0 | _ | | | | |
| Arizona (45-6) | | | | | | |
| | Game 7-June 10 | Minnesota 3-1 | | | | |
| Wyoming (17-13) | | | | | | |
| Game 2- June 9 | Minnesota 4-0 | | | | | |
| Minnesota (28-8) | | | | | Minnesota | |
| | | Game 11-June 11 | Minnesota 13-5 | - | | |
| Mississippi (22-8) | | | | | | |
| Game 3- June 9 | Mississippi 13-12 | | | | | |
| New Hampshire (12-5) | | | Game 13-June 12 | Minnesota 8-3 | Game 15-June 14 | Minnesota 12-1 |
| | Game 8-June 10 | Mississippi 4-0 | | | danie le cane re | NATIONAL |
| Washington St. (28-6) | | | | | | CHAMPION |
| Game 4-June 9 | Bradley 4-3 | J | Bradley 12-8 | | | |
| Bradley (22-6) | | Bradley | | Game 14-June 13 | Arizona 10-4 | |
| | New York U. | Game 9-June 11 | Mississippi | | | |
| | Game 5-June 10 | Wyoming 8-2 | | | | |
| | Wyoming |] | | | | |
| | | | Game 12-June 12 | Arizona 7-3 | | |
| | New Hampshire | , | | | | |
| | | New Hampshire 6-4 | | | | |
| | Washington St. | Game 10-June 11 | Arizona 1-0 | J | | |
| | | Arizona | | | | |


1957 BRACKET (JUNE 8-JUNE 12)



1958 BRACKET (JUNE 13-JUNE 19)



1959 BRACKET (JUNE 12-JUNE 18)




**When three teams remain after Game 13, a drawing determines which team receives a bye to the championship game.

1960 BRACKET (JUNE 13-JUNE 20)

| Oklahoma St. (15-5) | | | | | | |
|--------------------------|--------------------|--------------------------|------------------------|-------------------|-------------------------|-------------------------|
| Game 1-June 13 | Arizona 2-1 | | | | | |
| Arizona (41-7) | | | | | | |
| | Game 7-June 15 | Minnesota 8-5 | _ | | | |
| North Caro. (22-5) | | | | | | |
| Game 2- June 14 | Minnesota 8-3 | J | | | | |
| Minnesota (29-6-1) | | | | | Minnesota | |
| | | Game 11-June 17 | Minnesota 12-11 (10 in | m.) | | |
| Boston College (14-4) | | Game 11-June 17 | |] | | r. |
| Game 3- June 14 | Boston College 8-3 | | | | | |
| Northern Colo. (25-10) | | | Game 13-June 18 | Minnesota 3-1 | Game 15-June 20 | Minnesota 2-1 (10 inn.) |
| | Game 8-June 16 | Southern Cal 5-2 | | | Game 15-5une 20 | NATIONAL |
| St. John's (N.Y.) (19-5) | | | - | | | CHAMPION |
| Game 4-June 14 | Southern Cal 3-1 | | Oklahoma St. 1-0 |] | | |
| Southern Cal (40-14) | | Boston College | | Game 14-June 19 | Southern Cal 4-3 (11 in | un.) |
| | Oklahoma St. | Game 9-June 17 | Southern C | al | | |
| | Game 5-June 15 | Oklahoma St. 7-0 | | | | |
| | North Caro. | | | | | |
| | | • | Game 12-June 18 | Southern Cal 13-1 | | |
| | Northern Colo. | | | | - | |
| | Game 6-June 15 | St. John's 3-2 (18 inn.) | | | | |
| | St. John's | Game 10-June 17 | Arizona 11-4 | | | |
| | | Arizona | | | | |

1961 BRACKET (JUNE 9-JUNE 15)

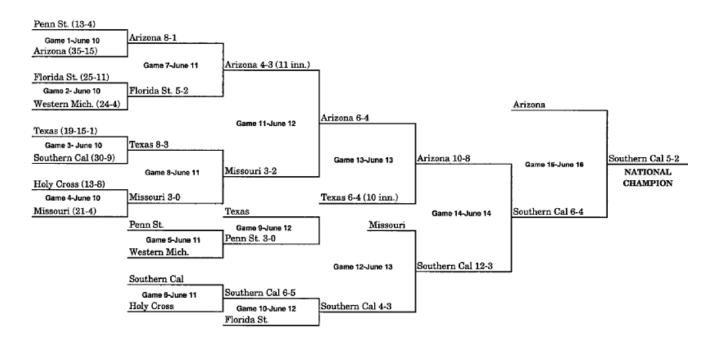


1962 BRACKET (JUNE 11-JUNE 16)

| Northern Colo. (22-9) Game 1-June 11 Holy Cross (20-3) Michigan (27-12) | Holy Cross 4-3 Game 7-June 12 | Michigan 11-4 | 1 | | | |
|--|----------------------------------|-------------------------------|------------------|------------------|------------------------|------------------------------------|
| Game 2- June 11 | Michigan 3-1 | | | | | |
| Texas (19-5) Missouri (22-3) |] | Game 11-June 13 | Michigan 10-7 | 1 | **Michigan | |
| Game 3- June 11 | Ithaca 5-1 | 1 | | | | |
| Ithaca (17-0) | Game 8-June 12 | Florida St. 5-4 | Game 13-June 14 | Texas 7-0 | Game 15-June 16 | Michigan 5-4 (15 inn.) NATIONAL |
| Santa Clara (35-6) | - | | , | | | CHAMPION |
| Game 4-June 11 | Florida St. 5-1 | | Texas 3-2 |] | | |
| Florida St. (21-12) | | Ithaca | | Game 14-June 15 | Santa Clara 4-3 (10 im | n.) |
| | Northern Colo. | Game 9-June 13 | Florida St. | 1 | | |
| | Game 5-June 12 | Texas 12-2 | J | | | |
| | Texas |] | | | | |
| | | | Game 12-June 14 | Santa Clara 11-6 |] | |
| | Missouri | | | | | |
| | Game 6-June 12 | Santa Clara 7-4 (12 in | 1 | | | |
| | Santa Clara | Game 10-June 13 Holy Cross | Santa Clara 12-7 | 1 | | |

** When three teams remain after Game 13, a drawing determines which team receives a bye to the championship game.

1963 BRACKET (JUNE 10-JUNE 16)

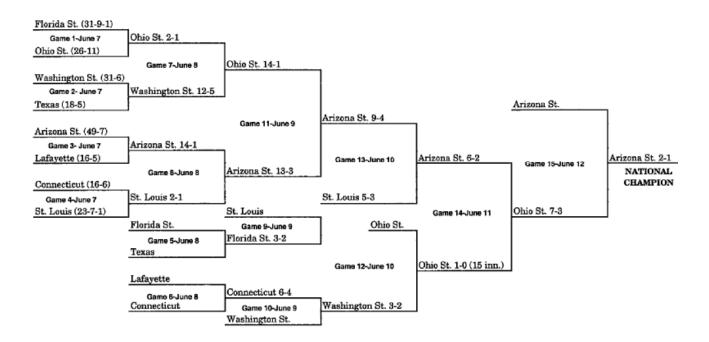


1964 BRACKET (JUNE 8-JUNE 18)

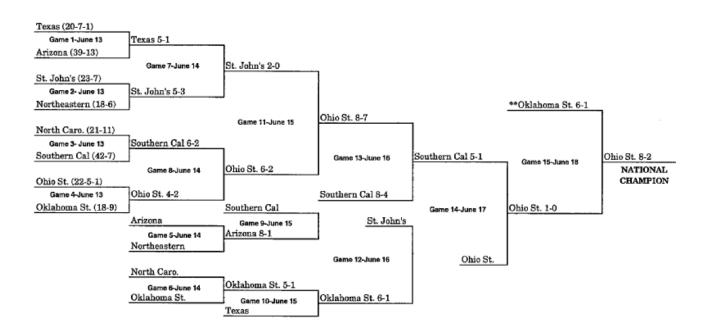
| Seton Hall (24-3) | 1 | | | | | |
|----------------------|------------------|------------------|-----------------|-----------------|-----------------|---------------|
| Game 1-June 8 | Maine 5-1 | 1 | | | | |
| Maine (18-6) |] | | | | | |
| | Game 7-June 12 | Minnesota 12-0 | | | | |
| Texas A&M (19-6) | - | | | | | |
| Game 2- June 8 | Minnesota 7-3 | | | | | |
| Minnesota (27-11) | | | | | **Minnesota | |
| | | Game 11-June 13 | Minnesota 6-5 | 1 | | |
| Southern Cal (39-13) | 1 | | | | | |
| Game 3- June 9 | Southern Cal 3-2 | 1 | | | | |
| Mississippi (24-5) | | | Game 13-June 15 | Missouri 4-1 | Game 15-June 18 | Minnesota 5-1 |
| | Game 8-June 12 | Southern Cal 3-2 | ļ | | | NATIONAL |
| Missouri (23-3) | | | | | | CHAMPION |
| Game 4-June 9 | Missouri 7-0 | | Missouri 3-1 | | | |
| Arizona St. (43-5) | | Missouri | | Game 14-June 17 | Missouri 2-1 | |
| | Texas A&M | Game 9-June 13 | Southern C | al | | |
| | Game 5-June 10 | Seton Hall 14-5 | | | | |
| | Seton Hall | | | | | |
| | | - | Game 12-June 15 | Maine 2-1 | J | |
| | Arizona St. | | | | | |
| | Game 6-June 11 | Arizona St. 5-0 | | | | |
| | Mississippi | Game 10-June 13 | Maine 4-2 |] | | |
| | | Maine | | | | |

**When three teams remain after Game 13, a drawing determines which team receives a bye to the championship game.

1965 BRACKET (JUNE 7-JUNE 12)

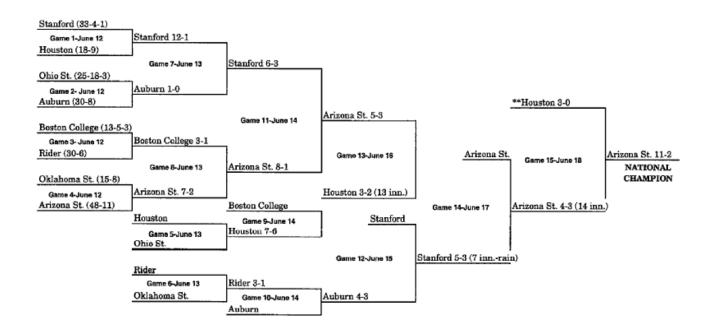


1966 BRACKET (JUNE 13-JUNE 18)



**When three teams remain after Game 13, a drawing determines which team receives a bye to the championship game.

1967 BRACKET (JUNE 12-JUNE 18)



**When three teams remain after Game 13, a drawing determines which team receives a bye to the championship game.

1968 BRACKET (JUNE 10-JUNE 15)

| Harvard (19-7) | | | | | |
|------------------------|---------------------|---------------------------|----------------------|--------------------|------------------|
| Game 1-June 10 | St. John's 2-0 | _ | | | |
| St. John's (23-8) | | 1 | | | |
| | Game 7-June 12 | St. John's 3-2 (12 inn.) | | | |
| Marth Care Ch (00.7) | dame r-vane 12 | Dt. 001113 0-2 (12 1111.) | 1 | | |
| North Caro. St. (23-7) | | | | | |
| Game 2- June 10 | North Caro. St. 7-6 |] | | | |
| Southern Ill. (34-12) | | | | | |
| | - | | Southern Cal 7-6 | | |
| Oklahoma St. (20-7) | | Game 11-June 13 | | 1 | |
| Game 4- June 11 | Oklahoma St. 8-5 | _ | | | |
| Texas (22-9) | | | Game 13-June 14 | Southern Cal 2-0 | _ |
| | Game 8-June 12 | Southern Cal 6-5 | | | |
| Brigham Young (31-15 |) | | | | |
| Game 5-June 11 | Southern Cal 5-3 | | *North Caro. St. 6-5 | | |
| Southern Cal (38-12-1) | | Oklahoma St. | | Game 14-June 15 | |
| | Southern Ill. | Game 10-June 13 | Southern Ill. 7-1 | | Southern Cal 4-3 |
| | Game 3-June 11 | Southern Ill. 2-1 (11 in | n.) | | NATIONAL |
| | Harvard | | | | CHAMPION |
| | | - | Game 12-June 14 | Southern Ill. 15-0 | |
| | Texas | _ | | | _ |
| | Game 6-June 12 | Texas 7-0 | | | |
| | Brigham Young | Game 9-June 13 | *St. John's | | |
| | | North Caro. St. | | - | |

*Pairing adjusted for Games 12 and 13 to match teams which have not played previously, or have not played since first round.

1969 BRACKET (JUNE 13-JUNE 20)

| Texas (33-4) Game 1-June 13 Arizona St. (51-10) UCLA (42-10) | Texas 4-0 Game 7-June 16 | Tulsa 4-2 |] | | | |
|---|---------------------------------|--|------------------|------------------|-----------------|----------------------|
| Game 2- June 13 Tulsa (36-3) | Tulsa 6-5 (10 inn.) | J | | | **Tulsa | |
| Southern Ill. (36-7) | 1 | Game 11-June 17 | Tulsa 2-0 | I | Tuisa | |
| Game 4-June 14 Massachusetts (21-8) | Massachusetts 2-0 |] | Game 13-June 18 | Arizona St. 11-3 | Game 15-June 20 | Arizona St. 10-1 |
| | Game 8-June 16 | New York U. 9-2 | | | | NATIONAL CHAMPION |
| New York U. (19-6) Game 5-June 14 | New York U. 8-3 | | *Arizona St. 4-2 | | | Chapterion |
| Mississippi (26-13) |] | Massachusetts | 1 | | Arizona St. 4-1 | |
| | Arizona St. | Game 10-June 17 | *New York | . U. | | |
| | Game 3-June 14 UCLA | Arizona St. 2-1 (11 inn | ;) | | | |
| | | | Game 12-June 18 | New York U. 3-2 | | |
| | Mississippi | , | | | | |
| | Game 6-June 16 Southern Ill. | Mississippi 8-1 Game 9-June 17 Texas | Texas 14-1 | | | |

*Pairings adjusted for Games 12 and 13 to match teams which have not played previously, or have not played since first round. **When three teams remain after Game 13, a drawing determines which team receives a bye to the championship game.

1970 BRACKET (JUNE 12-JUNE 18)

| Delaware (22-4) | _ | | | | | |
|----------------------|-----------------|--------------------|-------------------|-----------------|------------------------|----------------------------|
| Game 1-June 12 | Texas 12-4 | | | | | |
| Texas (36-6) | |] | | | | |
| | Game 7-June 14 | Texas 7-2 | | | | |
| Ohio (31-4) | | | 1 | | | |
| Game 2- June 12 | Ohio 4-1 | | | | | |
| Southern Cal (41-12) | | - | | | **Southern Cal 8-7 (14 | inn.) |
| | - | | Texas 5-1 | | | 1 |
| Florida St. (45-7-1) | | Game 11-June 15 | | 1 | | |
| Game 4- June 13 | Florida St. 4-0 | | | | | |
| Arizona (44-16) | | 1 | Game 13-June 16 | Texas | | Southern Cal 2-1 (15 inn.) |
| | Game 8-June 14 | Florida St. 6-0 | Game 13-Sune 16 | | Game 15-June 18 | NATIONAL |
| Dartmouth (23-8) | Game 6-June 14 | r torituli Di. O V | 1 | | | CHAMPION |
| Game 5-June 13 | Dartmouth 7-6 | | *Southern Cal 6-1 | | | CRIMINAL ION |
| Iowa St. (18-9) | Dai mouni 1-0 | Dartmouth | Southern Gal 0-1 | 1 | 199 | |
| 10wa BL (10-9) | | | 7 | Game 14-June 17 | Florida St. 11-2 | J |
| | Southern Cal | Game 10-June 15 | *Florida St | | 1 | |
| | Game 3-June 13 | Southern Cal 7-1 | | | | |
| | Delaware | | | | | |
| | | - | Game 12-June 16 | Florida St. 2-0 | | |
| | Arizona | | | | - | |
| | Game 6-June 14 | Iowa St. 7-1 | | | | |
| | Iowa St. | Game 9-June 15 | Ohio 9-6 | | | |
| | | Ohio | | - | | |

*Pairings adjusted for Games 12 and 13 to match teams which have not played previously, or have not played since first round. **When three teams remain after Game 13, a drawing determines which team receives a bye to the championship game.

1971 BRACKET (JUNE 11-JUNE 17)

| Brigham Young (31-14 | <u>1</u>) | | | | | |
|-------------------------|-------------------|---------------------|--------------------|------------------|---------------------|------------------|
| Game 1-June 11 | Harvard 4-1 | _ | | | | |
| Harvard (26-6) | J | | | | | |
| | Game 7-June 13 | Tulsa 9-8 | _ | | | |
| Tulsa (32-10) | - | | Į | | | |
| Game 2- June 11 | Tulsa 5-2 | | | | | |
| Mississippi St. (32-10) | | | | | **Southern Ill. 8-6 | |
| | | Game 11-June 14 | Tulsa 9-4 | _ | | |
| Southern Cal (41-10) | - | | | | | |
| Game 4- June 12 | Southern Cal 5-1 | - | | | | |
| Seton Hall (16-12) |] | | Game 13-June 15 | Southern Cal 8-4 | Game 15-June 17 | Southern Cal 7-2 |
| | Game 8-June 13 | Southern Ill. 8-3 | | | Game 15-Sune 17 | NATIONAL |
| TexPan American (4) | | | | | | CHAMPION |
| Game 5-June 12 | Southern Ill. 5-4 |] | *Southern Cal 8-6 | | | |
| Southern Ill. (40-7) | | Southern Cal | - | Game 14-June 16 | Southern Cal 3-2 | |
| | Mississippi St. | Game 10-June 14 | *Southern | <u>111.</u> | | |
| | Game 3-June 12 | Brigham Young 3-1 | J | | | |
| | Brigham Young | | | | | |
| | | | Game 12-June 15 | Tulsa | J | |
| | Seton Hall | - | | | | |
| | Game 6-June 13 | TexPan American 8-2 | 2 | | | |
| | TexPan American | Game 9-June 14 | TexPan American 1- | 0 | | |
| | | Harvard |] | | | |


*Pairings adjusted for Games 12 and 13 to match teams which have not played previously, or have not played since first round. **When three teams remain after Game 13, a drawing determines which team receives a bye to the championship game.

1972 BRACKET (JUNE 9-JUNE 16)


| Mississippi (28-14) | _ | | | | | |
|-----------------------|------------------------|------------------------|-----------------|------------------------|------------------|------------------|
| Game 1-June 9 | Southern Cal 8-6 | _ | | | | |
| Southern Cal (42-12-1 |) | | | | | |
| | Game 7-June 11 | Southern Cal 5-4 (11 i | nn.) | | | |
| Connecticut (19-5) | _ | |] | | | |
| Game 2- June 9 | Connecticut 3-0 (10 in | n.) | | | | |
| Texas (38-7) | | | | | Arizona | |
| | - | Game 11-June 12 | Arizona St. 3-0 | | | 1 |
| Temple (31-13) | _ | Game 11-50he 12 | | 7 | | |
| Game 4- June 10 | Oklahoma 2-1 (13 inn. |) | | | | |
| Oklahoma (34-15) | |] | Game 13-June 14 | Arizona St. 1-0 | Game 15-June 16 | Southern Cal 1-0 |
| | Game 8-June 11 | Arizona St. 1-0 | | | Game 15-June 16 | NATIONAL |
| Iowa (25-15) | _ | | - | | | CHAMPION |
| Game S-June 10 | Arizona St. 2-1 | | *Temple 7-4 | | | |
| Arizona St. (60-4) | | Oklahoma | _ | Game 14-June 15 | Southern Cal 3-1 | |
| | Texas | Game 10-June 12 | Texas 7-1 | _ | | • |
| | Game 3-June 10 | Texas 9-8 | |] | | |
| | Mississippi | | | | | |
| | | | Game 12-June 14 | Southern Cal 4-3 (10 i | nn.) | |
| | Temple | | | | - | |
| | Game 6-June 11 | Temple 13-9 | | 1 | | |
| | Iowa | Game 9-June 12 | *Southern | Cal | | |
| | | Connecticut | | | | |

*Pairings adjusted for Games 12 and 13 to match teams which have not played previously, or have not played since first round.

1973 BRACKET (JUNE 8-JUNE 13)




1974 BRACKET (JUNE 7-JUNE 15)



*Pairings adjusted for Games 12 and 13 to match teams which have not played previously, or have not played since first round. **When three teams remain after Game 13, a drawing determines which team receives a bye to the championship game.

1975 BRACKET (JUNE 6-JUNE 14)



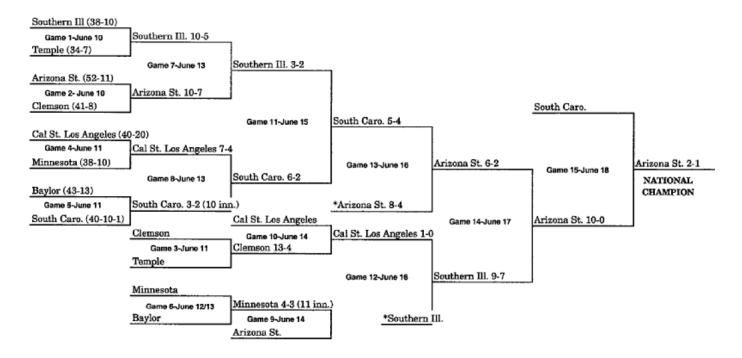
*Pairings adjusted for Games 12 and 13 to match teams which have not played previously, or have not played since first round. **When three teams remain after Game 13, a drawing determines which team receives a bye to the championship game.

1976 BRACKET (JUNE 11-JUNE 19)


| Auburn (37-13) | _ | | | | | |
|-----------------------|-------------------------|-----------------------|------------------|-----------------|-----------------|-------------|
| Game 1-June 11 | Clemson 9-4 | _ | | | | |
| Clemson (35-13) | | | | | | |
| | Game 7-June 13 | Eastern Mich. 3-2 (10 | inn.) | | | |
| Maine (27-7) | _ | |] | | | |
| Game 2- June 11 | Eastern Mich. 3-2 | | | | | |
| Eastern Mich. (43-14) | | - | | | Eastern Mich. | |
| A-i \$1 (60.0) | - | Game 11-June 15 | Eastern Mich 2-1 | 1 | | |
| Arizona St. (62-8) | | | | | | |
| Game 4-June 12 | Arizona St. 7-6 (10 inr | 1.) T | | | | |
| Arizona (51-16) |] | | Game 13-June 16 | Arizona 11-6 | Game 15-June 19 | Arizona 7-1 |
| | Game 8-June 13 | Arizona St. 9-3 | | | | NATIONAL |
| Oklahoma (62-17) | - | | | | - | CHAMPION |
| Game 5-June 12 | Washington St. 6-1 | | *Arizona 10-6 | J | | |
| Washington St. (42-13 | - | Washington St. | - | Game 14-June 18 | Arizona 5-1 | |
| | Auburn | Game 10-June 14 | Maine 6-3 | - | | |
| | Game 3-June 12 | Maine 9-8 | | | | |
| | Maine | | | | | |
| | | | Game 12-June 16 | Arizona St. 7-0 | | |
| | Arizona | - | | | · · | |
| | Game 6-June 13 | Arizona 10-2 | - | | | |
| | Oklahoma | Game 9-June 14 | *Arizona S | it. | | |
| | | Clemson | | | | |

*Pairing adjusted for Games 12 and 13 to match teams which have not played previously, or have not played since first round.

1977 BRACKET (JUNE 10-JUNE 18)

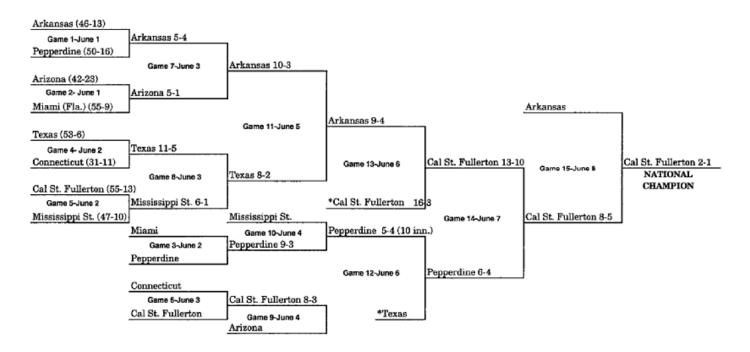


1978 BRACKET (JUNE 2-JUNE 8)



*Pairings adjusted for Games 12 and 13 to match teams which have not played previously, or have not played since first round.

1979 BRACKET (JUNE 1-JUNE 8)

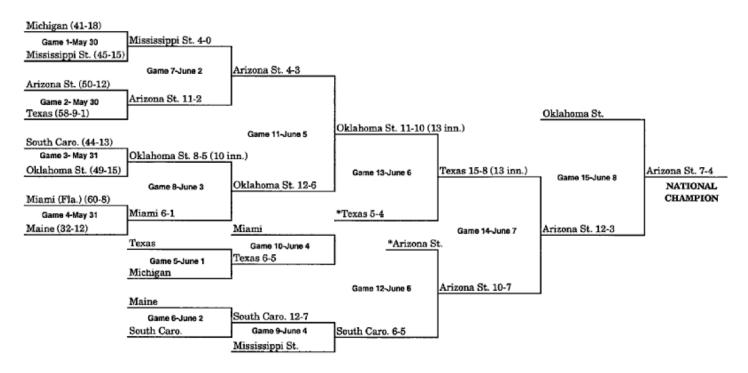


1980 BRACKET (MAY 30-JUNE 6)

| St. John's (29-9) | les tabala en | | | | | |
|----------------------|------------------------|----------------|----------------|----------------|----------------|-------------|
| Game 1-May 30 | St. John's 6-1 | 1 | | | | |
| Arizona (40-20-1) | | | | | | |
| | Game 7-June 1 | Hawaii 7-2 | | | | |
| Florida St. (51-10) | _ | | | | | |
| Game 2- May 30 | Hawaii 7-6 | | | | | |
| Hawaii (57-16) | | | | | Hawaii | |
| | - | Game 11-June 3 | Hawaii 9-3 | | | |
| Clemson (38-19) | _ | | | | | |
| Game 4- May 31 | Miami 13-5 | _ | | | | |
| Miami (Fla.) (57-10) | | | Game 13-June 4 | Arizona 6-4 | Game 15-June 6 | Arizona 5-3 |
| | Game 8-June 2 | Miami 3-2 | | | Game 15-June 6 | NATIONAL |
| Michigan (35-16-1) | | | • | | | CHAMPION |
| Game 5-June 1 | Michigan 9-8 (11 inn.) | | *Arizona 8-0 | | | |
| California (41-21-1) | | Michigan | _ | Game 14-June 5 | Arizona 11-10 | |
| | Arizona | Game 10-June 2 | *Miami | | | |
| | Game 3-May 31 | Arizona 5-3 | |] | | |
| | Florida St. | | | | | |
| | | - | Game 12-June 4 | California 4-3 | | |
| | California | | | | _ | |
| | Game 6-June 2 | California 6-4 | | | | |
| | Clemson | Game 9-June 2 | California 8-5 |] | | |
| | | St. John's | | - | | |

*Pairings adjusted for Games 12 and 13 to match teams which have not played previously, or have not played since first round.

1981 BRACKET (MAY 30-JUNE 8)



1982 BRACKET (JUNE 4-JUNE 12)

| Maine (32-12) | | | | | |
|-------------------------|-------------------|---------------------|------------------|----------------------|-----------|
| Game 1-June 4 | Miami 7-2 | _ | | | |
| Miami (Fla.) (49-18-1) | |] | | | |
| | Game 7-June 7 | Miami 4-3 | | | |
| Wichita St. (70-12) | | | | | |
| Game 2- June 4 | Wichita St. 7-0 | | | | |
| Cal St. Fullerton (51-2 | 1) | | | | |
| | - | | Miami 2-1 | _ | |
| Oklahoma St. (56-14) | | Game 11-June 10 | |] | |
| Game 3- June 5 | Texas 9-1 | | | | |
| Texas (57-4) | |] | Game 13-June 11 | Miami 10-4 | |
| | Game 8-June 8 | Texas 8-6 (12 inn.) | | |] |
| South Caro. (45-11) | | | | | |
| Game 4-June 5 | Stanford 15-4 | | *Maine 8-5 | | |
| Stanford (48-16-1) | | Stanford | | - Game 14-June 12 | |
| | Cal St. Fullerton | Game 10-June 9 | *Texas | Game 14-June 12 | Miami 9-3 |
| | Game 5-June 6 | Maine 6-0 | |] | NATIONAL |
| | Maine | | • | | CHAMPION |
| | | • | Game 12-June 11 | Wichita St. 8-4 | |
| | Oklahoma St. | _ | | | • |
| | Game 6-June 6 | Oklahoma St. 10-8 | | | |
| | South Caro. | Game 9-June 9 | Wichita St. 13-2 | | |
| | | Wichita St. | | | |

*Pairings adjusted for Games 12 and 13 to match teams which have not played previously, or have not played since first round.

1983 BRACKET (JUNE 3-JUNE 11)

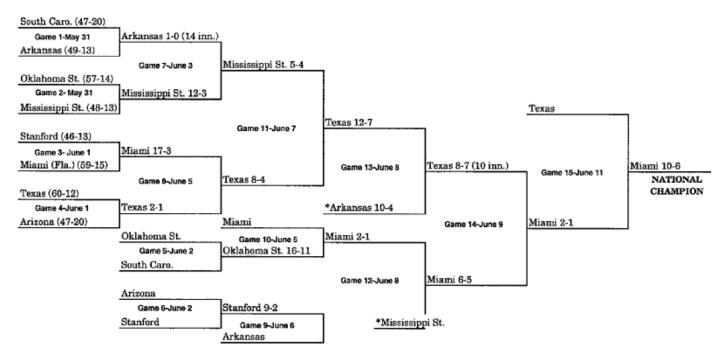
| Texas (61-14) Game 1-June 3 James Madison (37-11) | Texas 12-0 | 1 | | | |
|---|-----------------------|-------------------------------|---------------------|-----------------|-----------|
| Junico Indulcon (of 11) | Game 7-June 6 | Texas 6-5 (11 inn.) | _ | | |
| Stanford (40-15-1) | , | | | | |
| Game 2- June 3 | Oklahoma St. 3-1 |] | | | |
| Oklahoma St. (47-14) | 1 | | Texas 6-4 (10 inn.) | | |
| Michigan (48-7) | | Game 11-June 9 | Texas 0-4 (10 mm.) | 1 | |
| Game 3- June 4 | Michigan 6-5 | _ | | | |
| Maine (29-14) | | | Game 13-June 10 | Texas 4-2 | |
| | Game 8-June 7 | Alabama 6-5 | J | | |
| Arizona St. (42-22) | Alabama 6-5 (11 inn.) | | *Michigan 11-4 | | |
| Game 4-June 4 Alabama (43-9) | Alabama 0-0 (11 mm.) | Michigan | Micingan 11-4 | J | |
| Alabalia (40-0) | J James Madison | Game 10-June 8 | *Alabama | Game 14-June 11 | Texas 4-3 |
| | Game 5-June 5 | Stanford 3-1 | |] | NATIONAL |
| | Stanford | | | | CHAMPION |
| | | | Game 12-June 10 | Alabama 6-0 | J |
| | Maine | 1 | | | |
| | Game 6-June 5 | Arizona St. 7-0 | 1 | | |
| | Arizona St. | Game 9-June 8 Oklahoma St. | Arizona St. 6-5 | 1 | |

1984 BRACKET (JUNE 1-JUNE 10)

| New Orleans (45-24) Game 1-June 1 Texas (57-12) Michigan (43-18) Game 2-June 1 | Texas 6-3 Game 7-June 4 Cal St. Fullerton 8-4 | Texas 6-4 |] | | | |
|--|---|-------------------|------------------------|-----------------------|------------------------|-----------------------|
| Cal St. Fullerton (61-1 | | | | | Texas | _ |
| Miami (Fla.) (47-26) | _ | Game 11-June 7 | Texas 8-4 | | | |
| Game 3- June 2 | Arizona St. 9-6 | - | | | | |
| Arizona St. (53-18) | | | Game 13-June 8 | Oklahoma St. 18-13 | Game 15-June 10 | Cal St. Fullerton 3-1 |
| | Game 8-June 5 | Arizona St. 23-12 | J | | | NATIONAL |
| Maine (33-18) | Oklahoma St. 9-5 | | *Oblahama St. 9.7 (10 | inn) | | CHAMPION |
| Game 4-June 2 | Okianoma St. 9-5 |] Oklahoma St. | *Oklahoma St. 8-7 (10 | | Cal Ct. Bullantan 10.0 | |
| Oklahoma St. (58-13) |) Mishissa | | 1 ******** | Game 14-June 9 | Cal St. Fullerton 10-2 | |
| | Michigan | Game 10-June 6 | *Arizona S | t. 1 | | |
| | Game 5-June 3 | New Orleans 11-3 | J | | | |
| | New Orleans |] | | | | |
| | | | Game 12-June 8 | Cal St. Fullerton 6-1 | 1 | |
| | Maine | | | | | |
| | Game 5-June 3 | Miami 13-7 | | | | |
| | Miami | Game 9-June 6 | Cal St. Fullerton 13-5 |] | | |
| | | Cal St. Fullerton | | | | |

*Pairings adjusted for Games 12 and 13 to match teams which have not played previously, or have not played since first round.

1985 BRACKET (MAY 31-JUNE 11)

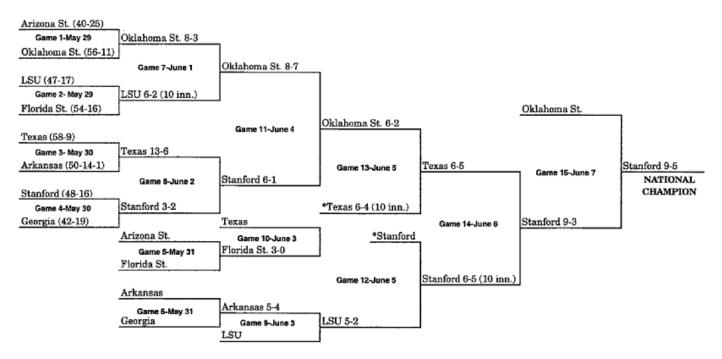


1986 BRACKET (MAY 30-JUNE 9)

| LSU (54-12) | | | | | | |
|----------------------|---------------------|------------------|-------------------|-----------------|-----------------|--------------|
| Game 1-May 30 | Loyola Marymount 4- | 3 | | | | |
| Loyola Marymount (4 | 9-13) |] | | | | |
| | - Game 7-June 2 | Arizona 7-5 | _ | | | |
| Maine (41-21) | _ | | 1 | | | |
| Game 2- May 30 | Arizona 8-7 | | | | | |
| Arizona (45-18) | | _ | | | Arizona | |
| | - | Game 11-June 6 | Arizona 9-5 | _ | | |
| Miami (Fla.) (46-15) | - | dame rr-oute v | |] | | |
| Game 3- May 31 | Miami 6-2 | - | | | | |
| Oklahoma St. (54-13) | | | Game 13-June 7 | Miami 4-2 | Game 15-June 9 | Arizona 10-2 |
| | Game 8-June 3 | Florida St. 7-2 | | | | NATIONAL |
| Indiana St. (48-19) | - | | | | | CHAMPION |
| Game 4-May 31 | Florida St. 5-3 | | *Miami 4-3 | | | |
| Florida St. (57-11) |] | Miami | | Game 14-June 8 | Florida St. 4-3 | ļ |
| | LSU | Game 10-June 5 | *Florida St | t. | | |
| | Game 5-June 1 | LSU 8-4 | J | | | |
| | Maine | | | | | |
| | | | Game 12-June 7 | Florida St. 6-5 | J | |
| | Oklahoma St. | , | | | | |
| | Game 6-June 1 | Oklahoma St. 4-0 | , | | | |
| | Indiana St. | Game 9-June 4/5 | Oklahoma St. 11-5 | J | | |
| | | Loyola Marymount | | | | |

*Pairings adjusted for Games 12 and 13 to match teams which have not played previously, or have not played since first round.

1987 BRACKET (MAY 29-JUNE 7)



1988 BRACKET (JUNE 3-JUNE 11)

| BRACKET ONE | | | | | |
|---------------------------------------|---------------------|-----------------------|-------------------------|------------------|--------------------------------------|
| 1 Arizona St. (56-11) | | | | | |
| Game 1-June 3 8 California (40-23) | Arizona St. 4-2 |] | | | |
| | Game 6-June 5 | Wichita St. 7-4 | | | |
| 4 Wichita St. (54-14-1) | | | | | |
| Game 2- June 3 5 Florida (47-17-1) | Wichita St. 5-4 | Game 11-June 8 | Arizona St. 4-3 (10 inn | .)] | |
| | Arizona St. | _ | Game 13-June 10 | Arizona St. 19-1 | |
| California | . Game 9-June 7 | Arizona St. 10-1 | | | |
| Game 5-June 5 | Florida 6-5 | | Wichita St. | j | |
| Florida | | | | | |
| BRACKET TWO 2 Fresno St. (56-10) | | | | Game 15-June 11 | Stanford 9-4 NATIONAL CHAMPION |
| | Stanford 10-3 | | | | CHAMPION |
| Game 3-June 4 7 Stanford (41-22) | blandru 10-0 | 1 | Cal St. Fullerton | | |
| (Dumoru (AL-22) | J Game 8-June 6 | Cal St. Fullerton 5-3 | Car br. 1 uncruin | 1 | |
| 3 Miami (Fla.) (51-12-1 | | | Game 14-June 10 | Stanford 9-5 | |
| | | Game 12-June 9 | Stanford 4.1 | | |
| 6 Cal St. Fullerton (41- | Stanford | | Stanford 4-1 | 1 | |
| Fresno St. | Game 10-June 7 | Stanford 2-1 | | | |
| Game 7-June 6 Miami | Miami 8-4 (12 inn.) | 1 | | | |

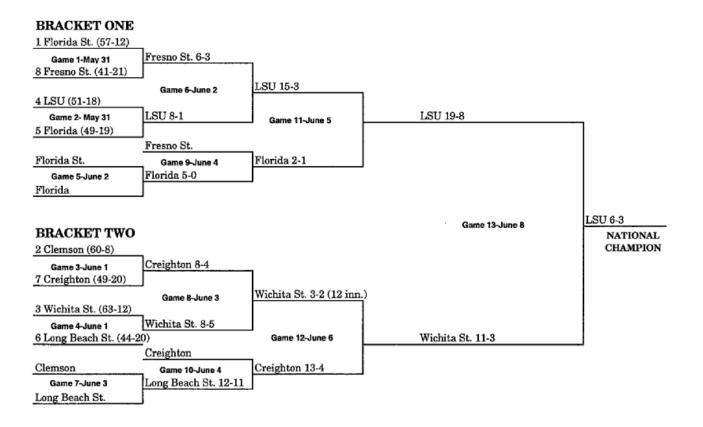
1989 BRACKET (JUNE 2-JUNE 10)

| BRACKET ONE | | | | | |
|---|------------------|-----------------|-----------------|------------------|---|
| 1 Florida St. (52-16) | | | | | |
| Game 1-June 2 | Florida St. 4-2 | | | | |
| 8 North Caro. (41-16-1) | 2 | | | | |
| | Game 6-June 4 | Florida St. 4-2 | | | |
| 4 Wichita St. (63-15) | | | | | |
| Game 2- June 2 | Wichita St. 3-1 | Game 11-June 7 | Wichita St. 7-4 | - | |
| 5 Arkansas (50-14) | | | | | |
| | Wichita St. | | Game 13-June 9 | Wichita St. 12-9 | |
| North Caro. | Game 9-June 6 | Wichita St. 8-4 | | | |
| Game 5-June 4 | Arkansas 7-3 | | Florida St. | | |
| Arkansas | | | | | |
| BRACKET TWO 2 Texas (51-17) Game 3-June 3 | Texas 7-1 | | | Bame 14-June 10 | Wichita St. 5-3 NATIONAL CHAMPION |
| 7 Long Beach St. (50-1 | 3) | | | | |
| <u>3 Miami (Fla.) (48-16)</u> | Game 8-June 5 | Texas 12-2 |] | | |
| Game 4-June 3 | Miami 5-2 | | | | |
| 6 LSU (53-15) | | Game 12-June 8 | | Texas 12-7 |] |
| | Miami | | | | |
| Long Beach St. | · Game 10-June 6 | LSU 6-3 | | | |
| Game 7-June 5 LSU | LSU 8-5 | ļ | | | |

1990 BRACKET (JUNE 1-JUNE 9)

| BRACKET ONE | | | | | |
|--|--|------------------------------------|----------------|-----------------------------------|-------------------------|
| 1 Stanford (56-10) | | | | | |
| Game 1-June 1 | Stanford 5-4 (10 inn.) | _ | | | |
| 8 Ga. Southern (50-17) | |] | | | |
| | Game 6-June 3 | Georgia 16-2 | | | |
| 4 Georgia (48-18) | | | | | |
| Game 2- June 1 | Georgia 3-0 | Game 11-June 6 | Stanford 4-2 | | |
| 5 Mississippi St. (49-19 | 2) | danis i Poule o | | | |
| | Stanford | _ | Game 13-June 8 | Georgia 5-1 | - |
| Ga. Southern | Game 9-June 5 | Stanford 6-1 | | |] |
| Game 5-June 3 | Mississippi St. 15-1 | | Georgia | | |
| Mississippi St. | | _ | | - | |
| | | | | | |
| | | | | | |
| | | | | | Georgia 2-1 |
| BRACKET TWO | | | Gar | me 14-June 9 | Georgia 2-1 NATIONAL |
| BRACKET TWO 2 LSU (52-17) | | | Gar | me 14-June 9 | <u> </u> |
| | LSU 8-2 | _ | Gar | me 14June 9 | NATIONAL |
| 2 LSU (52-17) | LSU 8-2 | 1 | Ga | ne 14-June 9 | NATIONAL |
| 2 LSU (52-17) Game 3-June 2 | LSU 8-2 Game 8-June 4 | Oklahoma St. 7-1 | Gai | ne 14-June 9 | NATIONAL |
| 2 LSU (52-17) Game 3-June 2 | Game 8-June 4 | Oklahoma St. 7-1 | Gar | ne 14-june 9 | NATIONAL |
| 2 LSU (52-17) Game 3-June 2 7 Citadel (45-12) | Game 8-June 4 | | Gar | ne 14-june 9 | NATIONAL |
| 2 LSU (52-17) Game 3-June 2 7 Citadel (45-12) 3 Oklahoma St. (53-16) | Game 8-June 4 Oklahoma St. 14-4 | Oklahoma St. 7-1 Game 12-June 7 | Gar | ne 14-June 9 Oklahoma St. 14-3 | NATIONAL |
| 2 LSU (52-17) Game 3-June 2 7 Citadel (45-12) 3 Oklahoma St. (53-16) Game 4-June 2 | Game 8-June 4 Oklahoma St. 14-4 | | Gar | | NATIONAL |
| 2 LSU (52-17) Game 3-June 2 7 Citadel (45-12) 3 Oklahoma St. (53-16) Game 4-June 2 | Game 8-June 4) Oklahoma St. 14-4 21) | | Gar | | NATIONAL |
| 2 LSU (52-17) Game 3-June 2 7 Citadel (45-12) 3 Oklahoma St. (53-16) Game 4-June 2 6 Cal St. Fullerton (36- | Game 8-June 4 Oklahoma St. 14-4 21) LSU | Game 12-June 7 | Gar | | NATIONAL |

1991 BRACKET (MAY 31-JUNE 8)



1992 BRACKET (MAY 29-JUNE 6)

| 1 Miami (Fla.) (53-8) Game 1-May 29 8 California (35-26) Game 6-May 31 Miami 4-3 4 Cal St. Fullerton (42-15) Game 2- May 29 Cal St. Fullerton 7-2 | |
|---|---|
| 8 California (35-26) Game 6-May 31 4 Cal St. Fullerton (42-15) Game 2- May 29 Cal St. Fullerton 7-5 | |
| 4 Cal St. Fullerton (42-15) Game 2- May 29 Cal St. Fullerton 7-2 Cal St. Fullerton 7-5 | |
| Game 2- May 29 Cal St. Fullerton 7-2 Cal St. Fullerton 7-5 | |
| Game 2- May 29 Cal St. Fullerton 7-2 Cal St. Fullerton 7-5 | |
| Game 11-June 3 Game 11-June 3 | |
| 5 Florida St. (48-19) | |
| Cal St. Fullerton Game 13-June 5 Cal St. Fullerton 8-1 | |
| California Game 9-June 2 Cal St. Fullerton 6-0 | |
| Game 5-May 31 Florida St. 5-4 Miami | |
| Florida St. | |
| | |
| Pepperdine 3-2 | |
| BRACKET TWO Game 14-June 6 NATIONAL | L |
| 2 Wichita St. (56-9) | Ν |
| Game 3-May 30 Pepperdine 6-0 | |
| 7 Pepperdine (44-11-1) | |
| Game 8-June 1 Pepperdine 7-0 | |
| 3 Texas (46-15) | |
| Game 4-May 30 Texas 15-3 | |
| 6 Oklahoma (42-22) Game 12-June 4 Pepperdine 5-4 | |
| Texas | |
| Wichita St. Game 10-June 2 Texas 8-5 | |
| Game 7-June 1 Oklahoma 8-4 | |
| Oklahoma | |

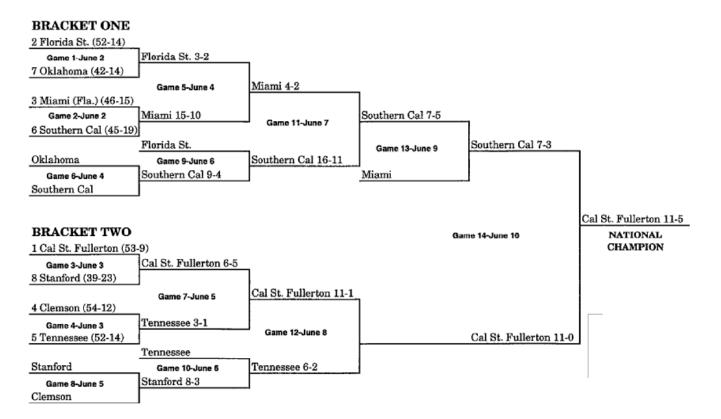
1993 BRACKET (JUNE 4-JUNE 12)

| BRACKET ONE | | | | | |
|------------------------|--------------------------|--------------------|---------------------|------------------|----------|
| 1 Texas A&M (52-9) | _ | | | | |
| Game 1-June 4 | Texas A&M 5-1 | _ | | | |
| 8 Kansas (45-16) | |] | | | |
| | Game 6-June 6 | LSU 13-8 | | | |
| 4 Long Beach St. (43-1 | 7) | | | | |
| Game 2- June 4 | LSU 7-1 | Game 11-June 9 | Long Beach St. 10-8 | _ | |
| 5 LSU (49-16-1) | | Game 11-June 9 | |] | |
| | Texas A&M | _ | Game 13-June 11 | LSU 6-5 | _ |
| Kansas | Game 9-June 8 | Long Beach St. 6-2 | | | |
| Game 5-June 6 | Long Beach St. 6-1 | | LSU | | |
| Long Beach St. | | | | - | |
| | | | | | |
| | | | | | LSU 8-0 |
| BRACKET TWO | | | Gam | ne 14-June 12 | NATIONAL |
| 2 Arizona St. (46-18) | | | | | CHAMPION |
| Game 3-June 5 | Wichita St. 4-3 (11 inn. | .) | | | |
| 7 Wichita St. (55-16) | | | | | |
| | Game 8-June 7 | Wichita St. 7-6 | | | |
| 3 Texas (50-14) | _ | | | | |
| Game 4-June 5 | Texas 6-5 | | | | |
| 6 Oklahoma St. (43-15) |) | Game 12-June 10 | | Wichita St. 10-4 | |
| | Texas | | | | , |
| Arizona St. | Game 10-June 8 | Oklahoma St. 7-6 | | | |
| Game 7-June 7 | Oklahoma St. 5-4 | | | | |
| Oklahoma St. | | - | | | |

1994 BRACKET (JUNE 3-JUNE 11)

| BRACKET ONE | | | | |
|-----------------------------------|-----------------------------|------------------------|----------------------------|---------------|
| 2 Georgia Tech (47-16) |) | | | |
| Game 1-June 3 | Georgia Tech 2-0 | _ | | |
| 7 Cal St. Fullerton (45 | -14) | | | |
| | Game 5-June 5 | Georgia Tech 12-4 (10 | inn.) | |
| 3 LSU (46-18) | _ | | | |
| Game 2- June 3 | Florida St. 6-3 | Game 11-June 8 | Georgia Tech 3-2 (12 inn.) | _ |
| 6 Florida St. (52-20) | | Game 11-June 8 | |] |
| | Florida St. | | | |
| Cal St. Fullerton | Game 9-June 7 | Cal St. Fullerton 10-3 | | |
| Game 6-June 5 | Cal St. Fullerton 20-6 | | | |
| LSU | | • | | |
| | - | | | |
| | | | Game 13-June 11 | Oklahoma 13-5 |
| BRACKET TWO | | | Game 13-50he 11 | NATIONAL |
| 1 Miami (Fla.) (48-12) | | | | CHAMPION |
| Game 3-June 4 | Arizona St. 4-0 | | | |
| 8 Arizona St. (43-16) | | 1 | | |
| | J Game 8-June 6 | Oklahoma 4-3 (11 inn.) | | |
| 4 Oklahoma (46-17) | | | 1 | |
| | Oklahoma 5-4 | | | |
| Game 4-June 4 5 Auburn (44-19) | Oklahoma 0-4 | Game 12-June 9 | Oklahoma 6-1 | |
| J Auburn (H-18) | J Arizona St. | | Oklandina 0-1 | 1 |
| Nr | Arizona St. | | | |
| | | Arizona St. 0.5 | | |
| Miami | Game 10-June 7 | Arizona St. 9-5 |] | |
| Game 7-June 6 Auburn | Game 10-June 7 Miami 7-5 | Arizona St. 9-5 |] | |

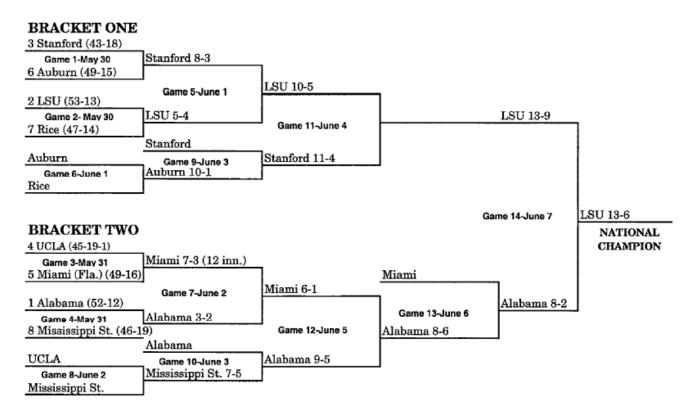
1995 BRACKET (JUNE 2-JUNE 10)



1996 BRACKET (MAY 31-JUNE 8)

| BRACKET ONE | | | | |
|---|-------------------------------------|---------------------------|---------------------------|---------------------------------|
| 1 Alabama (49-17) | | | | |
| Game 1-May 31 | Alabama 7-5 | | | |
| 8 Oklahoma St. (45-19 |)) |] | | |
| 4 Clemson (49-15) | Game 5-June 2 | Miami 15-1 | | |
| Game 2- May 31 | Miami 7-3 | | Miami 14-5 | _ |
| 5 Miami (Fla.) (47-13) | • | Game 11-June 5 | | |
| | Alabama | | | |
| Oklahoma St. | Game 9-June 4 | Clemson 14-13 | | |
| Game 6-June 2 | Clemson 8-5 (10 inn.) |] | | |
| Clemson |] | | | |
| | | | | |
| | | | | TOTTO O |
| BRACKET TWO | | | Game 13-June 8 | LSU 9-8 NATIONAL |
| BRACKET TWO 2 Florida (48-16) | | | Game 13-June 8 | LSU 9-8 NATIONAL CHAMPION |
| | Florida 5-2 | _ | Game 13-June 8 | NATIONAL |
| 2 Florida (48-16) | Florida 5-2 | 1 | Game 13-June 8 | NATIONAL |
| 2 Florida (48-16) Game 3-June 1 | Florida 5-2 Game 7-June 3 | LSU 9-4 | Game 13-June 8 | NATIONAL |
| 2 Florida (48-16) Game 3-June 1 | | LSU 9-4 | Game 13-June 8 | NATIONAL |
| 2 Florida (48-16) Game 3-June 1 7 Florida St. (51-15) | | LSU 9-4 | Game 13-June 8 | NATIONAL |
| 2 Florida (48-16) Game 3-June 1 7 Florida St. (51-15) 3 Wichita St. (54-9) | Game 7-June 3 | LSU 9-4 Game 12-June 6 | Game 13-June 8 LSU 2-1 | NATIONAL |
| 2 Florida (48-16) Game 3-June 1 7 Florida St. (51-15) 3 Wichita St. (54-9) Game 4-June 1 6 LSU (48-15) | Game 7-June 3 | Game 12-June 6 | | NATIONAL |
| 2 Florida (48-16) Game 3-June 1 7 Florida St. (51-15) 3 Wichita St. (54-9) Game 4-June 1 | Game 7-June 3 LSU 9-8 | | | NATIONAL |
| 2 Florida (48-16) Game 3-June 1 7 Florida St. (51-15) 3 Wichita St. (54-9) Game 4-June 1 6 LSU (48-15) | Game 7-June 3 LSU 9-8 Florida | Game 12-June 6 | | NATIONAL |

1997 BRACKET (MAY 30-JUNE 7)



1998 BRACKET (MAY 29-JUNE 6)

| BRACKET ONE | | | | | |
|--------------------------|-----------------------|---------------------|--------------------|-------------------|---------------------------|
| 6 Arizona St. (38-22) | | | | | |
| Game 1-May 29 | Arizona St. 11-10 | _ | | | |
| 3 Florida St. (53-18) | | | | | |
| | Game 5-May 31 | Arizona St. 9-2 | - | | |
| 2 Miami (Fla.) (50-10) | | | | | |
| Game 2- May 29 | Miami (Fla.) 3-1 | | Arizona | a St. 14-4 | |
| 7 Long Beach St. (41-2 | 1-1) | Game 11-June 3 | | | |
| | Miami (Fla.) | | | | |
| Long Beach St. | Game 9-June 2 | Long Beach St. 6-3 | J | | |
| Game 6-May 31 | Long Beach St. 7-4 | | | | |
| Florida St. | | | | | |
| | | | 0 | | |
| DDA OTTET (DWO | | | Ga | ame 14-June 6 | Southern California 21-14 |
| BRACKET TWO | | | | | NATIONAL |
| 5 LSU (46-17) | | | | | CHAMPION |
| Game 3-May 30 | LSU 12-10 | 1 | | | |
| 4 Southern California | (44-16) | | LSU | , | |
| | Game 7-June 1 | LSU 10-8 | • | | |
| 8 Mississippi St. (41-2) | | | Game 13-June 5 | Southern Californ | nia 7-3 |
| Game 4-May 30 | Mississippi St. 14-13 | Game 12-June 4 | | Ι | |
| 1 Florida (46-16) | | Game 12-5une 4 | Southern Californi | a 5-4 | |
| | Mississippi St. | | | | |
| Southern California | Game 10-June 2 | Southern California | <u>(-1</u> | | |
| Game 8-June 1 | Southern California 1 | 2-10 (11 inn.) | | | |
| Florida | 1 | | | | |

Note: Beginning in 1999, the Division I Baseball Committee selected the eight national seeds at the beginning of the championship. Number before team names are national seed numbers only.


1999 BRACKET (JUNE 11-JUNE 19)

| BRACKET ONE Oklahoma St. (46-19) Game 1-June 11 5 Alabama (51-14) 8 Rice (58-13) Game 2- June 11 1 Miami (Fla.) (46-13) | Alabama 11-3 Game 5-June 13 Miami (Fla.) 8-4 | Miami (Fla.) 8-1 | Miami (Fla.) | 5-2 | |
|---|---|----------------------------------|--|---------------|--|
| Oklahoma St. Game 6-June 13 Rice | Alabama Game 9-June 16 Rice 7-2 | Alabama 6-5 | | | |
| BRACKET TWO 7 Texas A&M (52-16) | | | Game 14- | June 19 | Miami (Fla.) 6-5 NATIONAL CHAMPION |
| Game 3-June 12 2 Florida St. (53-12 6 Stanford (48-13) Game 4-June 12 3 Cal St. Fullerton (49 | Florida St. 7-3 Game 7-June 14 Stanford 9-2 -12) | Stanford 10-6 Game 12-June 17 | Stanford Game 13-June 18 Florida St. 8-6 | ida St. 14-11 | (13 inn.) |
| Texas A&M Game 8-June 14 Cal St. Fullerton | Florida St. Game 10-June 16 Cal St. Fullerton 4-2 | Florida St. 7-2 | | | |

2000 BRACKET (JUNE 9-JUNE 17)

| BRACKET ONE | | | | |
|--------------------------|--|-----------------|-----------------|----------|
| San Jose St. (41-22) | | | | |
| Game 1-June 9 | Clemson 10-6 | | | |
| 4 Clemson (50-16) | | 1 | | |
| LaLafayette (47-18) | Game 5-June 11 | Stanford 10-4 | 1 | |
| Game 2- June 9 | Stanford 6-4 | | Stanford 19-9 | |
| 8 Stanford (47-15) | | Game 11-June 15 | |] |
| | Clemson | | | |
| San Jose St. | Game 9-June 14 | LaLafayette 5-4 | | |
| Game 6-June 11 | LaLafayette 6-3 | | | |
| LaLafayette | ······································ | - | | |
| | • | | | |
| | | | Game 13-June 17 | LSU 6-5 |
| BRACKET TWO | | | | NATIONAL |
| Southern California (43- | 18) | | | CHAMPION |
| Game 3-June 10 | Southern California 6 | -4 | | |
| 6 Florida St. (51-17) | | | | |
| | Game 7-June 12 | LSU 10-4 | | |
| Texas (46-19) | _ | | | |
| Game 4-June 10 | LSU 13-5 | | | |
| 2 LSU (48-17) | | Game 12-June 15 | LSU 6-3 | |
| | Southern California | _ | | _ |
| Florida St. | Game 10-June 14 | Florida St. 3-2 | | |
| Game 8-June 12 | Florida St. 6-2 | | - | |
| Texas | | | | |

2001 BRACKET (JUNE 8-JUNE 16)



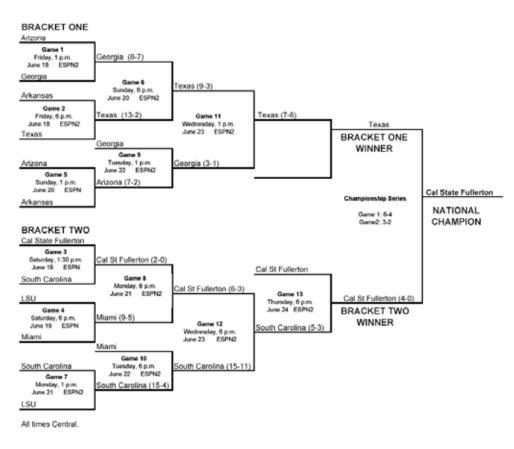
2002 BRACKET (JUNE 14-JUNE 22)

| BRACKET ONE | | | | | |
|------------------------|---------------------|--------------------|---------------------|---------------------|------------|
| South Carolina (53-16) | | | | | |
| Game 1 -June14 | Georgia Tech 11-0 | _ | | | |
| Georgia Tech (51-14) | | | | | |
| | Game 6 - June 16 | Clemson 9-7 | | | |
| Clemson (52-15) | | | South Carolina 12-4 | L . | |
| Game 2 -June 14 | Clemson 11-10 | | | | |
| Nebraska (47-19) | | Game 11 -June 19 | Game 13-June 21 | | |
| | | | | South Carolina 10-2 | |
| | Georgia Tech | | Clemson | | |
| South Carolina | Game 9 -June 18 | South Carolina 9-5 | | | |
| Game 5 -June 16 | South Carolina 10-8 | J | | | |
| Nebraska | | | | | |
| | | | | | |
| | | | | | |
| BRACKET TWO | | | Ga | me 14 - June 22 | Texas 12-6 |
| Stanford (45-16) | | | | | NATIONAL |
| Game 3 - June 15 | Stanford 4-3 | , | | | CHAMPION |
| Notre Dame (49-16) | | | | | |
| | Game 8 - June 17 | Texas 8-7 | | | |
| Rice (52-12) | - | | | | |
| Game 4 - June 15 | Texas 2-1 | Game 12 - June 20 | | | |
| Texas (53-15) | | | Texas 6-5 | | |
| | Stanford | 10 | | | |
| Notre Dame | Game 10 - June 18 | Stanford 5-3 | } | | |
| Game 7 -June 17 | Notre Dame 5-3 | 1 | | | |
| Rice | J | | | | |

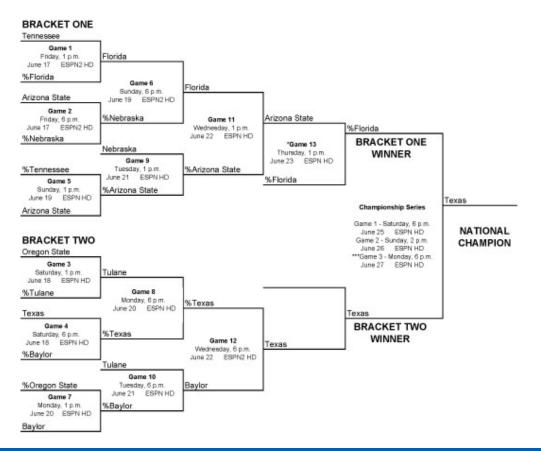
2003 BRACKET (JUNE 13-JUNE 23)

| BRACKET ONE | | | | | |
|----------------------------------|-----------------------|-----------------------|-------------------|--------------------|---------------------|
| South Carolina (44-20) | | | | | |
| Game 1 -June13 | Stanford 8-0 | | | | |
| Stanford (46-15) | Game 6 - June 15 | Cal St. Fullerton 6-5 | | | |
| Cal St. Fullerton (48-1 | 4) | | Stanford 5-3 | | |
| Game 2 -June 13 LSU (45-20-1) | Cal St. Fullerton 8-2 | Game 11 -June 18 | Game 13-June 19 | Stanford 7-5 | |
| | Stanford | | Cal St. Fullerton | Stamoru 7-5 | |
| LSU | Game 9 -June 17 | Stanford 13-6 | Car St. Pullerton | , | |
| Game 5 -June 15 | South Carolina 11-10 | | , | | |
| South Carolina | | • | | | |
| BRACKET TWO | | | Game | 14-16 - June 21-23 | Rice 4-3, 3-8, 14-2 |
| Southwest Mo. St. (40- | | | | | NATIONAL |
| Game 3 - June 14 Rice (53-11) | Rice 4-2 | | | | CHAMPION |
| Texas (48-18) | Game 8 - June 16 | Rice 12-2 | | | |
| | Texas 13-2 | Game 12 - June 18 | | | |
| Miami (Fla.) (44-15-1) | | | Rice 5-4 | | |
| | Texas | Im | | | |
| Southwest Mo. St. | Game 10 - June 17 | Texas 5-1 | 1 | | |
| Game 7 -June 16 Miami (Fla.) | Miami (Fla.) 7-5 | 1 | | | |
| Mianni (Fia.) | | | | | |

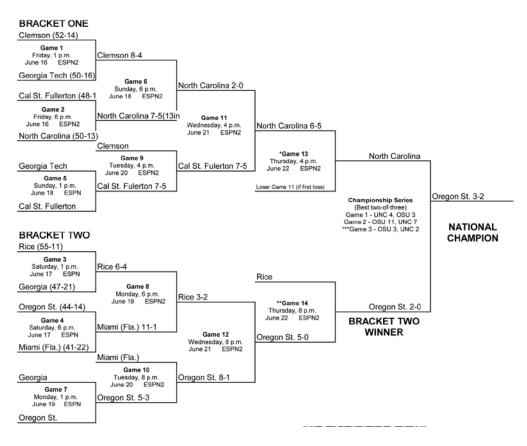
2004 BRACKET (JUNE 18-JUNE 27)



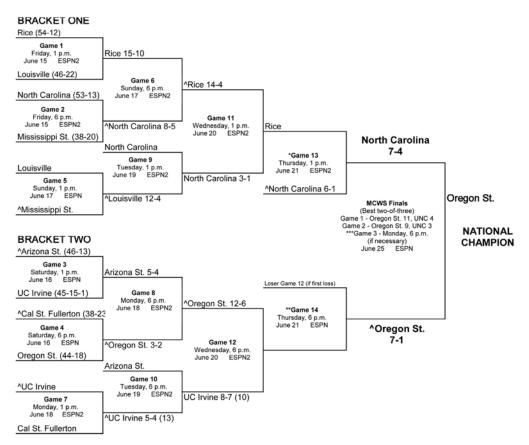
2005 BRACKET (JUNE 17- JUNE 26)



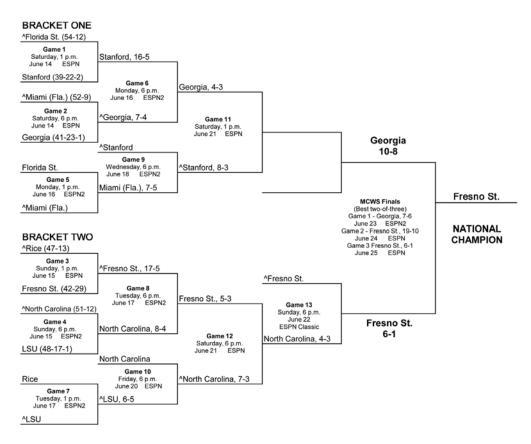
2006 BRACKET (JUNE 16- JUNE 26)



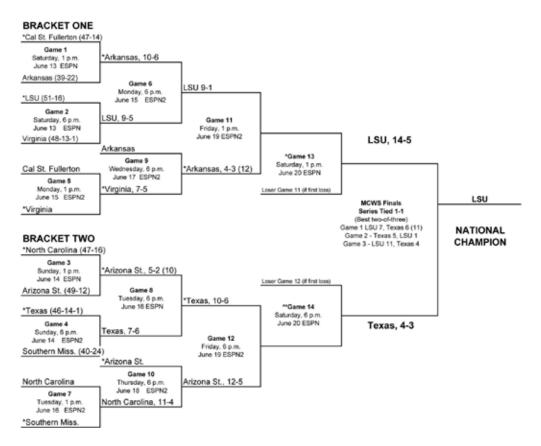
2007 BRACKET (JUNE 15- JUNE 24)



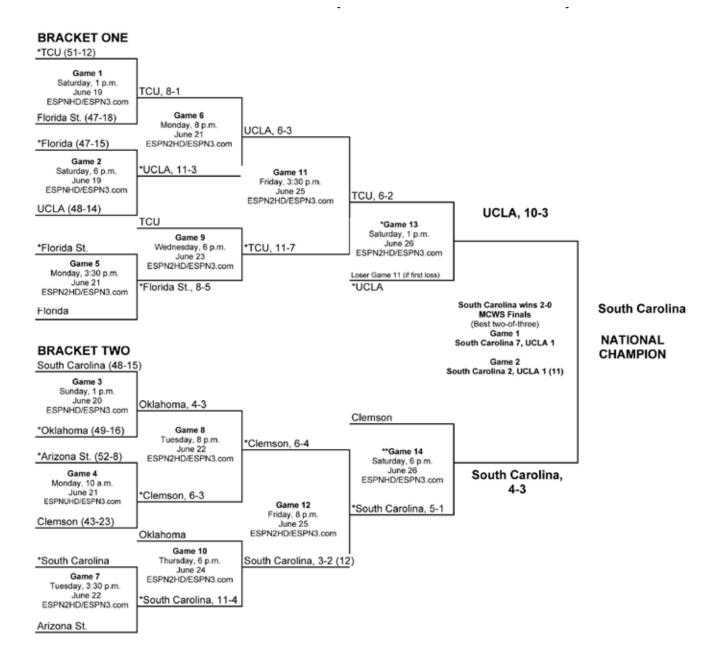
2008 BRACKET (JUNE 14- JUNE 25)



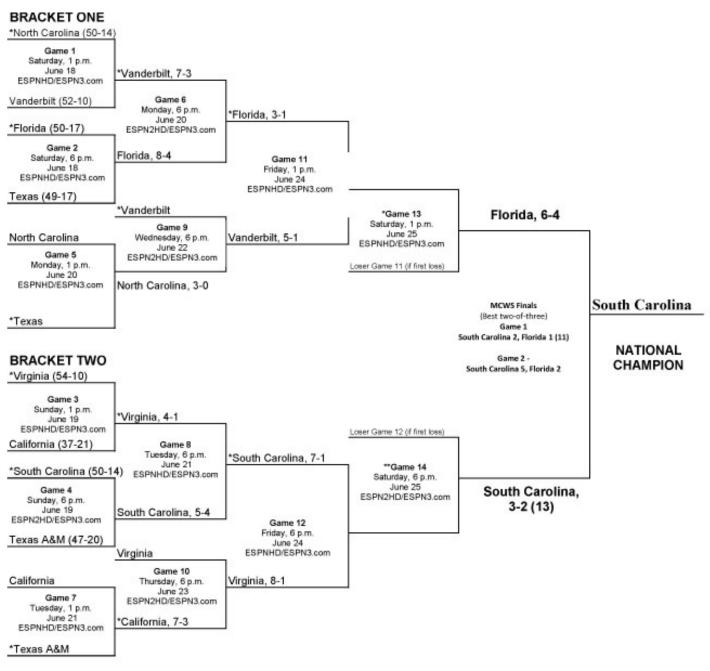
2009 BRACKET (JUNE 13- JUNE 24)



2010 BRACKET (JUNE 19 - JUNE 29)



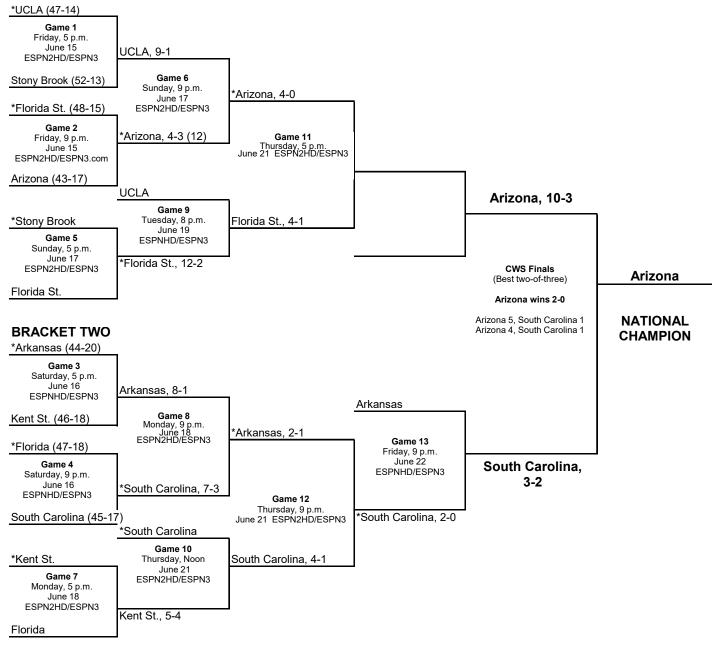
2011 BRACKET (JUNE 18 - JUNE 28)



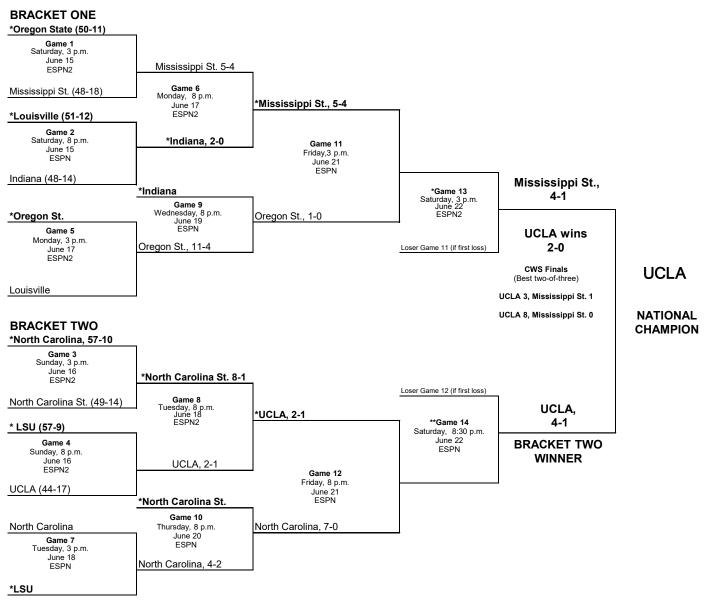
All times Central.

2012 BRACKET (JUNE 15 - JUNE 25)

BRACKET ONE



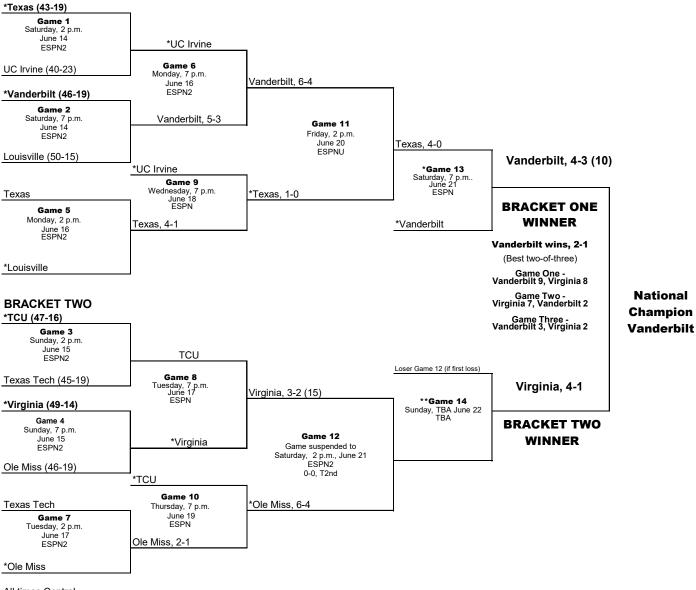
2013 BRACKET (JUNE 15 - JUNE 25)



All times Eastern. *Home Team

2014 BRACKET (JUNE 14 - JUNE 25)

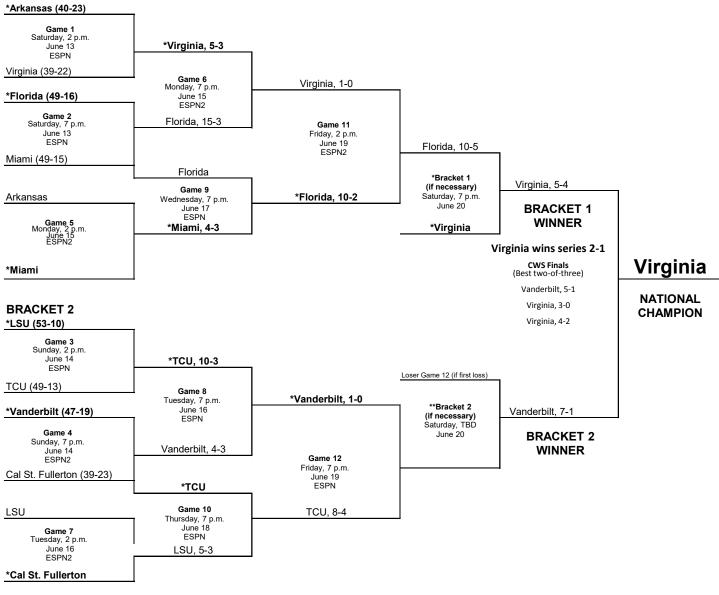
BRACKET ONE



All times Central. *Home Team

2015 BRACKET (JUNE 13 - JUNE 24)

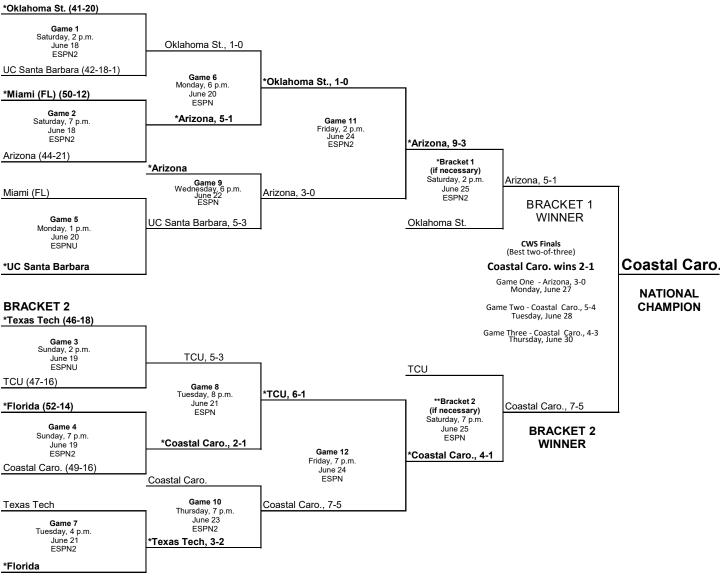
BRACKET 1



All times Central. *Home Team

2016 BRACKET (JUNE 18 - JUNE 30)

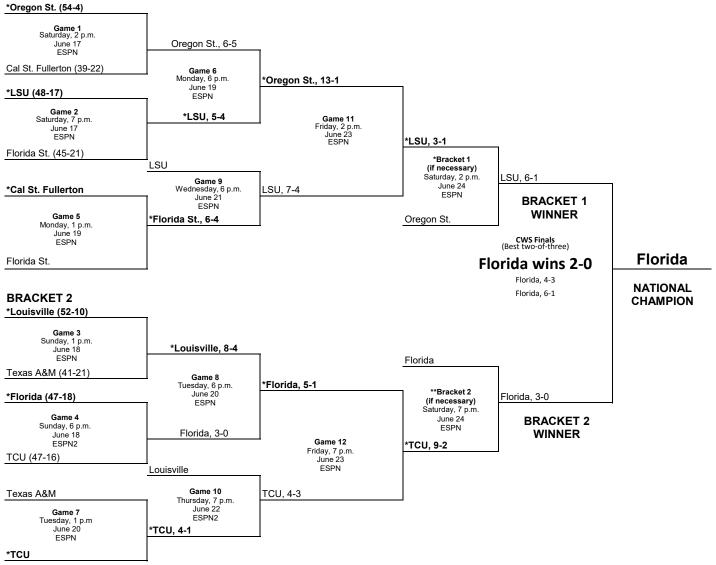
BRACKET 1



All times Central *Home Team

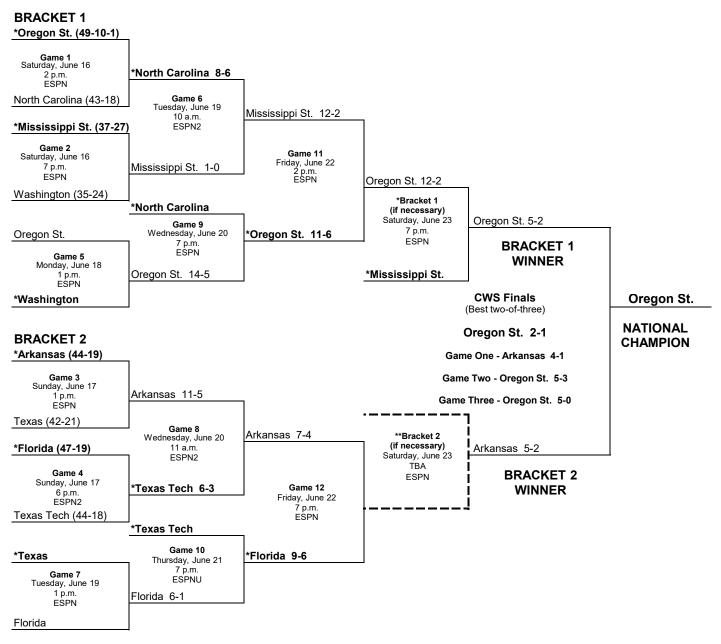
2017 BRACKET (JUNE 17 - JUNE 27)

BRACKET 1



All times Central *Home Team

2018 BRACKET (JUNE 16 - JUNE 28)



All times Central. *Home Team