Attendance and **Sites**

Attendance History	11	0
Attendance Records	11	0
All-Time Site and Arena History	11	11
Tournament Game Sites by State	11	12
Future Dates and Sites	12	22



Indianapolis' Conseco Fieldhouse, site of the 2011 Women's Final Four



110 ATTENDANCE HISTORY

Attendance History

(19	82-201	1)											
	FIRS	T/SECOND R	OUND	1	REGIONALS			FINALS			TOTALS		
YEAR	SESSIONS	TOTAL *ATTEND.	AVG. SESSION	SESSIONS	TOTAL *ATTEND.	AVG. SESSION	SESSIONS	TOTAL *ATTEND.	AVG. SESSION	SESSIONS	TOTAL *ATTEND.	AVG. SESSION	
1982 1983 1984 1985 1986	16 20 15 16 24	32,737 32,876 36,678 44,517 50,780	2,046 1,644 2,445 2,782 2,116	8 8 8 8 8	18,656 24,558 36,943 39,042 30,486	2,332 3,070 4,618 4,880 3,811	2 2 2 2 2 2 2	15,531 16,253 11,537 15,245 15,556	7,766 8,127 5,769 7,623 7,778	26 30 25 26 34	66,924 73,687 85,158 98,804 96,822	2,574 2,456 3,406 3,800 2,848	
1987 1988 1989 1990 1991	24 24 32 32 32	61,740 82,068 101,848 102,621 109,553	2,573 3,420 3,183 3,207 3,424	8 8 8 8	28,942 34,507 46,949 49,408 28,590	3,618 4,313 5,869 6,176 3,574	2 2 2 2 2 2	31,230 17,167 18,788 39,490 15,796	15,615 8,584 9,394 19,745 7,898	34 34 42 42 42	121,912 133,742 167,585 191,519 153,939	3,586 3,934 3,990 4,560 3,665	
1992 1993 1994 1995 1996	32 32 48 32 32	131,097 135,198 212,812 152,968 173,284	4,097 4,225 4,434 4,780 5,415	8 8 8 8	42,074 63,887 43,750 59,490 54,510	5,259 7,986 5,469 7,436 6,814	2 2 2 2 2	24,493 32,282 23,932 36,076 46,582	12,247 16,141 11,966 18,038 23,291	42 42 58 42 42	197,664 231,367 280,494 248,534 274,376	4,706 5,509 4,836 5,917 6,533	
1997 1998 1999 2000 2001	32 32 32 32 32	158,476 177,423 199,866 199,793 208,801	4,952 5,544 6,246 6,244 6,525	8 8 8 8	34,019 72,053 65,155 49,534 70,159	4,252 9,007 8,144 6,192 8,770	2 2 2 2 2	33,428 35,952 35,506 40,120 41,102	16,714 17,976 17,753 20,060 20,551	42 42 42 42 42	225,923 285,428 300,527 269,387 320,062	5,379 6,796 7,155 6,414 7,621	
2002 2003 2004 2005 2006	32 32 32 24 24	212,175 204,213 214,290 135,591 90,483	6,655 6,382 6,697 5,650 3,770	8 8 8 8	55,354 73,954 67,954 39,601 61,562	6,919 9,244 8,494 4,950 7,695	2 2 2 2 2	59,238 56,420 36,422 57,874 37,284	29,619 28,210 18,211 28,937 18,642	42 42 42 34 34	326,767 334,587 318,666 233,066 189,329	7,778 7,966 7,587 6,855 5,569	
2007 2008 2009 2010 2011 TOTAL	24 24 32 32 32 859	114,932 140,429 131,156 141,460 146,787 3,936,652	4,502 5,851 4,099 4,421 4,587 4,583	8 8 8 8 8	43,592 52,725 49,865 41,432 68,021 1,446,772	5,449 6,591 6,233 5,179 8,503 6,028	2 2 2 2 2 2	41,408 43,310 37,099 48,752 33,894 997,776	20,704 21,655 18,550 24,376 16,947 16,630	34 34 42 42 42 42 1,159	199,932 236,464 218,120 231,644 248,702 6,361,131	5,880 6,955 5,194 5,516 5,922 5,489	

^{*} Figures taken from official box scores

Attendance Records



Venus Lacy led Louisiana Tech to the 1988 national title.

TOURNAMENT

- 29,619—National semifinals at Alamodome, San Antonio, 3-29-02
- 29,619—National championship at Alamodome, San Antonio, 3-31-02
- 28,937—National semifinals at RCA Dome, Indianapolis,
- 28,937—National championship at RCA Dome, Indianapolis, 4-5-05

- 28,210—National semifinals at Georgia Dome, Atlanta, 4-6-03 28,210—National championship at Georgia Dome,
- Atlanta, 4-8-03 25,816—National semifinals at Alamodome, San Antonio,
- 4-4-10
 23,291—National semifinals at Charlotte Coliseum,
- Charlotte, NC, 3-29-96 23,291—National championship at Charlotte Coliseum, Charlotte, NC, 3-31-96
- 22,936—National championship at Alamodome, San Antonio, 4-6-10
- 21,655—National semifinals at St. Pete Times Forum, Tampa, FL, 4-6-08
- 21,655—National championship at St. Pete Times Forum, Tampa, FL, 4-8-08
- 20,704—National semifinals at Quicken Loans Arena, Cleveland, 4-1-07
- 20,704—National championship at Quicken Loans Arena, Cleveland, 4-3-07
- 20,551—National semifinals at Savvis Center, St. Louis, 3-31-01
- 20,551—National championship at Savvis Center, St. Louis, 4-1-01
- 20,060—National semifinals at First Union Center, Philadelphia, 3-31-00
- 20,060—National championship at First Union Center, Philadelphia, 4-2-00 20,023—National championship at Thompson-Boling
- Arena, Knoxville, TN, 4-1-90 19,467—National semifinals at Thompson-Boling Arena,
- Knoxville, TN, 3-30-90 18,642—National semifinals at TD Banknorth Garden,
- Boston, 4-2-06 18,642—National championship at TD Banknorth Garden,
- Boston, 4-4-06 18,038—National semifinals at Target Center, Minneapolis,
- 18,038—National championship at Target Center, Minneapolis. 4-2-95

- 17,976—National semifinals at Kemper Arena, Kansas City, MO, 3-27-98
- 17,976—National championship at Kemper Arena, Kansas City, MO, 3-29-98

NATIONAL CHAMPIONSHIP

29,619—at Alamodome, San Antonio, 3-31-02 28,937—at RCA Dome, Indianapolis, 4-5-05

28,210—at Georgia Dome, Atlanta, 4-8-03 23,291—at Charlotte Coliseum, Charlotte, NC,

3-31-96 22,936—at Alamodome, San Antonio, 4-6-10 21,655—at St. Pete Times Forum, Tampa, FL, 4-8-08

21,655—at St. Pete Times Forum, Tampa, FL, 4-8-08 20,704—at Quicken Loans Arena, Cleveland, 4-3-07 20,551—at Savvis Center, St. Louis, 4-1-01

NATIONAL SEMIFINALS

29,619—at Alamodome, San Antonio, 3-29-02

28,937—at RCA Dome, Indianapolis, 4-3-05

28,210—at Georgia Dome, Atlanta, 4-6-03

25,816—at Alamodome, San Antonio, 4-4-10 23,291—at Charlotte Coliseum, Charlotte, NC,

21,655—at St. Pete Times Forum, Tampa, FL, 4-8-08 20,704—at Ouicken Loans Arena, Cleveland, 4-1-07

20,704—at Quicken Loans Arena, Cleveland, 4-1-07 20,551—at Savvis Center, St. Louis, 3-31-01

REGIONALS, SINGLE-SESSION

- 16,182—Midwest semifinals at University Arena/The Pit, Albuquerque, NM, 3-29-03
- 14,855—East final at Hartford Civic Center, Hartford, CT, 3-29-04
- 14,848—Mideast final at Memorial Gym, Nashville, TN, 3-23-98
- 14,711—Mideast semifinals at Memorial Gym, Nashville, TN, 3-21-98
- 14,253—East semifinals at Hartford Civic Center, Hartford, CT. 3-27-04
- 13,466—Mideast final at Thompson-Boling Arena, Knoxville, TN, 3-25-95
- 13,204—East semifinals at Greensboro Coliseum, Greensboro, N.C. 3-20-99

ATTENDANCE RECORDS

- 12,874—West final at Frank Erwin Special Events Center, Austin, TX, 3-25-89
- 12,413—Midwest final at University Arena/The Pit, Albuquerque, NM, 3-31-03
- 12,390—Midwest final at Frank Erwin Center, Austin, TX, 3-24-90
- 12,343—Mideast final at Carver-Hawkeye Arena, Iowa City, IA, 3-27-93
- 12,288—Midwest final at Frank Erwin Center, Austin, TX, 3-26-88
- 12,235—East final at Greensboro Coliseum, Greensboro, NC, 3-22-99
- 11,646 Spokane final at Spokane Veterans Memorial Arena, Spokane, WA, 3-28-11
- 11,529—Oklahoma City final at Ford Center, Oklahoma Citv, OK, 3-31-09
- 11,508 Dallas final at American Airlines Center, Dallas, TX. 3-29-11
- 11,144—West final at Spokane Arena, Spokane, WA, 3-26-
- 10,948—West semifinals at Spokane Arena, Spokane,
- WA, 3-24-01 10,629—Mideast semifinals at Thompson-Boling Arena,
- Knoxville, TN, 3-23-95 10,559—Midwest semifinals at Pepsi Arena, Denver,
- 3-24-01 10,507—Mideast semifinals at Thompson-Boling Arena, Knoxville, TN, 3-29-03
- 10,343—Oklahoma City semifinals at Ford Center, Oklahoma City, OK, 3-29-09

REGIONALS, BOTH SESSIONS

- 29,559-Mideast at Memorial Gym, Nashville, TN, 3-21 & 23-98
- 29,108—East at Hartford Civic Center, Hartford, CT, 3-27 & 29-04
- 28,595—Midwest at University Arena/The Pit, Albuquerque, NM, 3-29 & 31-03
- 25,439—East at Greensboro Coliseum, Greensboro, NC,
- 3-20 & 22-99 24,095—Mideast at Thompson-Boling Arena, Knoxville, TN, 3-23 & 25-95
- 22,575—West at Frank Erwin Special Events Center,
- Austin, TX, 3-23 & 25-89 22,363—Spokane Regional at Spokane Veterans Memorial Arena, Spokane, WA, 3-26 & 28-11
- 22,092-West at Spokane Arena, Spokane, WA, 3-24 & 26-01
- 21,872—Oklahoma City Regional at Ford Center, Oklahoma City, OK, 3-29 & 31-09
- 20,724—Mideast at Thompson-Boling Arena, Knoxville, TN, 3-29 & 31-03
- 20,719—Mideast at Carver-Hawkeye Arena, Iowa City, IA, 3-25 & 27-95

FIRST/SECOND ROUNDS

16,955 —at Thompson-Boling Arena, Knoxville, TN, 3-19

- 16,804 at Ferrel Center, Waco, TX, 3-20 & 22-11
- 16,214—at University Arena/The Pit, Albuquerque, NM, Midwest 2nd, 3-24-03
- 16,151—at University Arena/The Pit, Albuquerque, NM, Midwest 1st, 3-22-03
- 16.029—at University Arena/The Pit, Albuquerque, NM. Midwest 1st, 3-20-04
- 15,544—at University Arena/The Pit, Albuquerque, NM, Midwest 2nd, 3-22-04
- 13,617—at James H. Hilton Coliseum, Ames, IA, Midwest 1st, 3-17-00 13,478—at James H. Hilton Coliseum, Ames, IA, Midwest
- 2nd. 3-19-00
- 13,425—at Williams Arena, Minneapolis, Mideast 2nd, 3-23-04
- 13,188—at Thompson-Boling Arena, Knoxville, TN, 2nd, 3-22-05
- 12,577—at Thompson-Boling Arena, Knoxville, TN,
- Mideast 1st, 3-14-98 12,422 — at Maples Pavilion, Stanford, CA, 3-19 & 21-11
- 12,357—at Williams Arena, Minneapolis, Mideast 1st, 3-21-04
- 12.337—at James H. Hilton Coliseum, Ames, IA, Mideast 1st. 3-12-99
- 12,161—at United Spirit Arena, Lubbock, TX, Mideast 2nd, 3-18-01
- 12,146 —at Harry
- 12,000—at St. John's Arena, Columbus, OH, East 2nd, 3-21-93
- 11,895—at United Spirit Arena, Lubbock, TX, Mideast 1st, 3-18-00
- 11,786—at Bramlage Coliseum, Manhattan, KS, Mideast 2nd, 3-17-02
- 11,756—at James H. Hilton Coliseum, Ames, IA, Midwest 2nd, 3-18-01
- 11,719—at James H. Hilton Coliseum, Ames, IA, Mideast 2nd, 3-14-99
- 11,631—at United Spirit Arena, Lubbock, TX, Mideast 2nd. 3-20-00
- 11,534—at Bramlage Coliseum, Manhattan, KS, East 2nd, 3-25-03
- 11,462—at James H. Hilton Coliseum, Ames, IA, Midwest 1st, 3-16-01

FIRST ROUND, SINGLE SESSION

- 16,151—at University Arena/The Pit, Albuquerque, NM, Midwest, 3-22-03
- 16,029—at University Arena/The Pit, Albuquerque, NM, Midwest, 3-20-04
- 13.617—at James H. Hilton Coliseum, Ames, IA, Midwest, 3-17-00
- 12,577—at Thompson-Boling Arena, Knoxville, TN, Mideast, 3-14-98
- 12,357—at Williams Arena, Minneapolis, Mideast, 3-21-04 12,337—at James H. Hilton Coliseum, Ames, IA, Mideast,
- 3-12-99

- 11,895—at United Spirit Arena, Lubbock, TX, Mideast,
- 11,462—at James H. Hilton Coliseum, Ames, IA, Midwest, 3-16-01
- 11,312—at Williams Arena, Minneapolis, 2nd session, 3-19-05
- 11,200—at Lloyd Noble Center, Norman, OK, West, 3-16-02

FIRST ROUND, BOTH SESSIONS

- 19,676—at Thompson-Boling Arena, Knoxville, TN,
- 18,722—at Williams Arena, Minneapolis, 3-19-05
- 15,720—at University Arena/The Pit, Albuquerque, NM, 3-22-08
- 14.271—at Wells Fargo Arena, Des Moines, IA, 3-22-08
- 13.600—at Comcast Center, College Park, MD, 3-23-08
- 13,457—at Hartford Civic Center, Hartford, CT, 3-18-07
- 13,284—at Breslin Student Events Center, East Lansing, MI, 3-18-07
- 12,405-at Harry A. Gampel Pavilion, Storrs, CT, 3-20-05
- 12,390—at Peterson Events Center, Pittsburgh,
- 11,254—at Reunion Arena, Dallas, 3-19-05
- 11.187—at Arena at Harbor Yard, Bridgeport, CT, 3-23-08 9,532—at Maples Pavilion, Stanford, CA, 3-22-08
- 9.049—at Ted Constant Convocation Center, Norfolk, VA. 3-23-08
- 8,299—at RBC Center, Raleigh, NC, 3-18-07
- 8,250—at Comcast Center, College Park, MD, 3-20-05

SECOND ROUND

- 16,214—at University Arena/The Pit, Albuquerque, NM, Midwest, 3-24-03
- 15,544—at University Arena/The Pit, Albuquerque, NM, Midwest, 3-22-04
- 13,478—at James H. Hilton Coliseum, Ames, IA, Midwest, 3-19-00
- 13,425—at Williams Arena, Minneapolis, Mideast, 3-23-04
- 13,188—at Thompson-Boling Arena, Knoxville, TN, 3-22-05
- 12,161—at United Spirit Arena, Lubbock, TX, Mideast, 3-18-01
- 12,000—at St. John's Arena, Columbus, OH, East, 3-21-93
- 11,786—at Bramlage Coliseum, Manhattan, KS, Mideast, 3-17-02
- 11,756—at James H. Hilton Coliseum, Ames, IA, Midwest, 3-18-01
- 11,719—at James H. Hilton Coliseum, Ames, IA, Mideast, 3-14-99

All-Time Site and Arena History

TOURNAMENT GAMES BY ARENA

- -Thompson-Boling Arena, Knoxville, TN, 1988-2010
- 53—Frank Erwin Center, Austin, TX, 1983-2010
- 53—Maples Pavilion, Stanford, CA, 1982-2010
- 45—Thomas Assembly Center, Ruston, LA, 1983-2003
- 45—Harry A. Gampel Pavilion, Storrs, CT, 1990-2009
- 44—Mackey Arena, West Lafayette, IN, 1989-2008 38—Ted Constant Convocation Center, Norfolk, VA, 1982-REGIONAL GAMES BY CITY

REGIONAL GAMES BY ARENA

- 18—Frank Erwin Center, Austin, TX, 1986-88-89-90-91-94
- 12—Pauley Pavilion, Los Angeles, 1983-85-87-95
- 12—ODU Field House, Norfolk, VA, 1984-85-88-90
- 12—Carver-Hawkeye Arena, Iowa City, IA, 1986-90-93-97

12—Maples Pavilion, Stanford, CA, 1982-90-94-2003 **WOMEN'S FINAL FOUR GAMES BY ARENA**

- -The Scope, Norfolk, VA, 1982-83
- -Frank Erwin Center, Austin, TX, 1985-87
- -Tacoma Dome, Tacoma, WA, 1987-88 6—Scottrade Center, St. Louis, MO, 2001-09

TOURNAMENT GAMES BY CITY

- 73-Knoxville, TN, 1982-2011
- -Norfolk, VA, 1982-2010
- -Austin, TX, 1983-2010 49-Ruston, LA, 1982-2003
- 49—Los Angeles, 1982-2009 47—Storrs, CT, 1990-2011

- 18-Austin, TX, 1986-88-89-90-91-94
- 18—Los Angeles, 1983-84-85-87-95-99
- 18—Knoxville, TN, 1982-84-87-91-95-2003
- 15-Norfolk, VA, 1984-85-88-90-2004
- 12—lowa City, IA, 1986-90-93-97

New Orleans, 1991-2004 -St. Louis, 2001-09

WOMEN'S FINAL FOUR GAMES BY CITY

- -Norfolk, VA, 1982-83 -Austin, TX, 1985-87
- -Tacoma, WA, 1987-88
- Los Angeles, 1984-92 -Atlanta, 1993-2003
- 12-Ruston, LA, 1982-83-84-89

48-California, 1982-2009

- 34—Texas, 1985-2011
- 30—Tennessee, 1982-2010

TOURNAMENT GAMES BY STATE

155-California, 1982-2011

120—Tennessee, 1982-2011

101—North Carolina, 1982-2011

REGIONAL GAMES BY STATE

117-Virginia, 1982-2010

121—Texas, 1983-2011

- 27—Virginia, 1984-2004

21—Louisiana, 1985-2008 **WOMEN'S FINAL FOUR GAMES BY STATE**

- 10—Texas (Austin, 1985-87; San Antonio, 2002-10) 9—California (Los Angeles, 1984-92; San Jose, 1999) -Virginia (Norfolk, 1982-83; Richmond, 1994

Tournament Game Sites By State

Number of games is indicated by (G), number of sessions by (S), opening round by (OR), first round by (1st), second round by (2nd),

re	gio	nal by	(Rgnl), East	region by (E),	(15t), second round by (2nd), Mideast region by (ME), by (W) and non-campus arena by (#).
		AMA	gion by (ivivi	r), west region	by (w) and non-campus arena by (#).
1 1 1 1 1 1 3 1 1	\$ 1 1 1 1 1 2 1 1 1 1 1 1 1 1 1 1 1 1 1	Yr. 1983 1985 1986 1987 1988 1989 1989 1990 1991 1993	Round MW 1st MW 1st MW 2nd ME 2nd ME 2nd ME 2nd ME 2nd ME 2nd ME 2nd ME 2nd ME 2nd	City Auburn	Facility Memorial Coliseum Memorial Coliseum Memorial Coliseum Memorial Coliseum Joel H. Eaves Memorial Coliseum (name change) Joel H. Eaves Memorial Coliseum
3 3 1 1 3 3 3 3	2 2 1 1 2 2 2 2	2011 2001 1992 1993 1995 1996 1997 1998	1st-2nd ME Rgnl ME 1st ME 1st E 1st-2nd W 1st-2nd E 1st-2nd MW 1st-2nd	Auburn Birmingham Tuscaloosa Tuscaloosa Tuscaloosa Tuscaloosa Tuscaloosa Tuscaloosa Tuscaloosa	(now named Beard-Eaves-Memorial Coliseum) Beard-Eaves Memorial Coliseum #Birmingham-Jefferson Convention Complex Arena Coleman Coliseum
_		NSAS		~	F 104
1 1 3	1 1 2	Yr. 1990 1991 1994	W 1st MW 2nd ME Rgnl	City Fayetteville Fayetteville Fayetteville	Facility Barnhill Arena Barnhill Arena Bud Walton Arena
AF G	RIZO S	NA Yr.	Round	City	Facility
1 1 3 3 3 6	1 1 2 2 2 2 2 3	1982 1983 2004 2005 2010 1998 2006	MW 1st W 1st MW 1st-2nd Rgnl 1st-2nd E 1st-2nd 1st-2nd	City Tempe Tempe Tempe Tempe Tempe Tucson Tucson	University Activity Center University Activity Center Wells Fargo Arena (name change) Wells Fargo Arena Wells Fargo Arena McKale Center McKale Center
		ORNIA	130 2110	rucson	McKaic Certier
G 1 3 3	S 1 2 2	Yr. 1992 2009 2010	Round W 1st Regional 1st-2nd	City Berkeley Berkeley Berkeley	Facility Harmon Gym Haas Pavilion Haas Pavilion
1 6 3 1	1 3 2 1	1988 2005 2007 1991	W 2nd 1st-2nd Regional W 1st	Carson Fresno Fresno Fullerton	Torodome Save Mart Center Save Mart Center Titan Gym
1 1 1 3 1 1 1 1 1	1 1 1 2 1 1 1 1 1	1982 1983 1985 1988 1986 1987 1988 1989 1990 1991	W 1st W 1st W 1st W Rgnl W 2nd W 2nd W 2nd E 2nd W 1st W 2nd	Long Beach	University Gym
3 3 1 1 1 2 3 1 1 1 3 3 3 3 3 3 3 3 3 3	2 2 1 1 1 1 1 2 1 1 2 2 1 2 2 2 2 1 2 2 1	1986 2007 2009 1982 1983 1984 1984 1986 1987 1992 1993 1994 1999 1991 1983 1984 1985 1987 1992	W Rgnl 1st-2nd 1st-2nd ME 1st W 1st W 1st W Rgnl W 2nd MW 2d Final Four W 2nd ME 1st-2nd W Rgnl W 1st W Rgnl W 1st W Rgnl W 1st-2nd W Rgnl W 1st W Rgnl Final Four W Rgnl Final Four W Rgnl W Rgnl Final Four	Long Beach Los Angeles	#Long Beach Arena Galen Center Galen Center Los Angeles Memorial Sports Arena Los Angeles Memorial Sports A



Quicken Loans Arena in Cleveland was the site of the 2007 Women's Final Four.



Vanderbilt's Heidi Gillingham

2	2	1005	W/ Danl	Los Angolos	Paulov Pavilion
3	2	1995 1999	W Rgnl W 1st-2nd	Los Angeles Los Angeles	Pauley Pavilion Pauley Pavilion
3	2	1998	W Rgnl	Oakland	#New Arena
3	2	2010	Regional	Sacramento	ARCO Arena
1 1	1 1	1992 1993	W 1st W 1st	Santa Barbara Santa Barbara	UCSB Events Center UCSB Events Center
3	2	2000 2004	W 1st-2nd E 1st-2nd	Santa Barbara Santa Barbara	The Thunderdome (name change) The Thunderdome
1	1	1984	W 1st	San Diego	Peterson Gym
3	2	1995 2009	W 1st-2nd 1st-2nd	San Diego San Diego	Peterson Gym Cox Arena
3	2	1999	Final Four	San Jose	#San Jose Arena
3 1	2 1	1982	W Rgnl	Stanford	Maples Pavilion
1	1	1989 1990	MW 2nd W 2nd	Stanford Stanford	Maples Pavilion Maples Pavilion
3 1	2	1990 1991	W Rgnl W 2nd	Stanford Stanford	Maples Pavilion Maples Pavilion
1	1	1992	MW 2nd	Stanford	Maples Pavilion
1 3	1 2	1993 1994	W 2nd W 1st-2nd	Stanford Stanford	Maples Pavilion Maples Pavilion
3	2	1994 1995	W Rgnl W 1st-2nd	Stanford Stanford	Maples Pavilion Maples Pavilion
3	2	1996	W 1st-2nd	Stanford	Maples Pavilion
3	2	1997 1998	W 1st-2nd W 1st-2nd	Stanford Stanford	Maples Pavilion Maples Pavilion
3	2	2002	W 1st-2nd	Stanford	Maples Pavilion
3 3 3 3 3 3 3 3 6	2	2003 2003	W 1st-2nd W Rgnl	Stanford Stanford	Maples Pavilion Maples Pavilion
6 6	3	2007 2008	1st-2nd 1st-2nd	Stanford Stanford	Maples Pavilion Maples Pavilion
3	2	2010	1st-2nd	Stanford	Maples Pavilion
3	2	2011	1st-2nd	Stanford	Maples Pavilion
		RADO	Danual	City.	Fa-:life.
G	S	Yr. 1989	Round W 2nd	City Boulder	Facility CU Events Center
1	1	1992	MW 1st	Boulder	Coors Events Center (name change)
3 1	2 1	1992 1993	MW Rgnl W 2nd	Boulder Boulder	Coors Events Center Coors Events Center
3	2	1994 1995	W 1st-2nd MW 1st-2nd	Boulder Boulder	Coors Events Center Coors Events Center
3	2	1996	W 1st-2nd	Boulder	Coors Events Center
3 3 3 3 3	2	1997 2002	MW 1st-2nd W 1st-2nd	Boulder Boulder	Coors Events Center Coors Events Center
	2	2003	ME 1st-2nd	Boulder	Coors Events Center
3 6	2	2001 2006	MW Rgnl 1st-2nd	Denver Denver	#Pepsi Arena #Pepsi Arena
3	2	1999	W 1st-2nd	Fort Collins	Moby Arena
G	NN S	ECTICU Yr.	T Round	City	Facility
3	2	2004	E 1st-2nd	Bridgeport	#Bridgeport Arena at Harbor Yard
3 6	2	2006 2008	Regional 1st-2nd	Bridgeport Bridgeport	#Bridgeport Arena at Harbor Yard #Bridgeport Arena at Harbor Yard
3	2	2004	E Rgnl	Hartford	#Hartford Civic Center
6 1	3 1	2007 1989	1st-2nd E 1st	Hartford Storrs	#Hartford Civic Center Storrs Field House
1	1	1990	E 2nd	Storrs	Harry A. Gampel Pavilion
1 1	1 1	1991 1992	E 2nd E 1st	Storrs Storrs	Harry A. Gampel Pavilion Harry A. Gampel Pavilion
1 3	1 2	1993 1994	ME 1st E 1st-2nd	Storrs Storrs	Harry A. Gampel Pavilion Harry A. Gampel Pavilion
3	2	1995	E 1st-2nd	Storrs	Harry A. Gampel Pavilion
3	2	1995 1996	E Rgnl ME 1st-2nd	Storrs Storrs	Harry A. Gampel Pavilion Harry A. Gampel Pavilion
3	2	1997 1998	MW 1st-2nd E 1st-2nd	Storrs	Harry A. Gampel Pavilion
3	2	1999	ME 1st-2nd	Storrs Storrs	Harry A. Gampel Pavilion Harry A. Gampel Pavilion
3	2	2000 2001	E 1st-2nd E 1st-2nd	Storrs Storrs	Harry A. Gampel Pavilion Harry A. Gampel Pavilion
3	2	2002	ME 1st-2nd	Storrs	Harry A. Gampel Pavilion
3 3 3 3 3 3 3 6	2	2003 2005	E 1st-2nd 1st-2nd	Storrs Storrs	Harry A. Gampel Pavilion Harry A. Gampel Pavilion
3	2	2009 2011	1st-2nd 1st-2nd	Storrs Storrs	Harry A. Gampel Pavilion Harry A. Gampel Pavilion
DI:	STR	ICT OF	COLUMBIA		
G	S	Yr. 1992	Round E 1st	City Washington	Facility Charles E. Smith Center
3	2	1995	MW 1st-2nd	Washington	Charles E. Smith Center
3 1	2 1	1997 1993	E 1st-2nd E 1st	Washington Washington	Charles E. Smith Center McDonough Arena
	ı ∩DII		L 13t	vasinigion	MEDONOUGH AICHA

FacilityKnight Sports Complex
Knight Sports Complex


FLORIDA G S Yr.

1 1992 1 1993 Round

E 2nd E 1st City

Coral Gables Coral Gables

3	2	1994 1997	W 1st-2nd ME 1st-2nd	Gainesville	Stephen C. O'Connell Center
3 3 3	2	1998	W 1st-2nd	Gainesville Gainesville	Stephen C. O'Connell Center Stephen C. O'Connell Center
3	2 1	2001 1990	W 1st-2nd E 1st	Gainesville Tallahassee	Stephen C. O'Connell Center Tully Gymnasium
1	1	1991	ME 1st	Tallahassee	Tully Gymnasium
3	2	2004 2010	MW 1st-2nd 1st-2nd	Tallahassee Tallahassee	Tallahassee Leon County Civic Center Donald L. Tucker Center
3	2	2008	Final Four	Tampa Bay	St. Pete Times Forum
	OR				
G 1	S	Yr. 1983	Round ME 1st	City Athens	Facility Georgia Coliseum
1	1	1984	ME 1st	Athens	Georgia Coliseum
1 1	1 1	1985 1986	W 1st ME 2nd	Athens Athens	Georgia Coliseum Georgia Coliseum
1 1	1 1	1987 1988	MW 2nd ME 2nd	Athens Athens	Georgia Coliseum Georgia Coliseum
3	2	1988 1989	ME Rgnl ME 1st	Athens Athens	Georgia Coliseum
1	1	1990	W 2nd	Athens	Georgia Coliseum Georgia Coliseum
1 1	1	1991 1993	W 2nd W 1st	Athens Athens	Georgia Coliseum Georgia Coliseum
3 3 3 3 3 3 3	2	1995 1996	MW 1st-2nd MW 1st-2nd	Athens Athens	Georgia Coliseum Stegeman Coliseum (name change)
3	2	1997	W 1st-2nd	Athens	Stegeman Coliseum
3	2 2	1999 2000	ME 1st-2nd W 1st-2nd	Athens Athens	Stegeman Coliseum Stegeman Coliseum
3	2	2001 2003	E 1st-2nd MW 1st-2nd	Athens Athens	Stegeman Coliseum Stegeman Coliseum
3	2	1993	Final Four	Atlanta	#The Omni
3	2	2003 2009	Final Four 1st-2nd	Atlanta Duluth	#Georgia Dome Arena at Gwinnett
	- AHC		150 2.10	2 414 411	, acid at commett
G	S	Yr.	Round	City	Facility
3	2	2002	W Rgnl	Boise	Boise State University Pavilion
G	-INC S	Yr.	Round	City	Facility
1 3	1	1987 1998	ME 1st ME 1st-2nd	Champaign Champaign	Assembly Hall Assembly Hall
3	2	1997	MW 1st-2nd	Champaign	Huff Hall
1	1	1988	W 1st	Charleston	Lantz Gym
	1 1 1	1988 1990 1992			
1 1 1 3	1 1 2	1990 1992 1996	W 1st ME 1st MW 1st ME Rgnl	Charleston Chicago Chicago Chicago	Lantz Gym Alumni Hall Alumni Hall #Rosemont Horizon
1 1 1	1 1	1990 1992	W 1st ME 1st MW 1st	Charleston Chicago Chicago Chicago Chicago	Lantz Gym Alumni Hall Alumni Hall #Rosemont Horizon #Rosemont Horizon
1 1 1 3 6 1	1 1 2 3 1	1990 1992 1996 2006 1990 1992	W 1st ME 1st MW 1st ME Rgnl 1st-2nd MW 1st ME 1st	Charleston Chicago Chicago Chicago Chicago DeKalb DeKalb	Lantz Gym Alumni Hall Alumni Hall #Rosemont Horizon #Rosemont Horizon Evans Field House Evans Field House
1 1 1 3 6	1 1 2 3	1990 1992 1996 2006 1990	W 1st ME 1st MW 1st ME Rgnl 1st-2nd MW 1st	Charleston Chicago Chicago Chicago Chicago DeKalb	Lantz Gym Alumni Hall Alumni Hall #Rosemont Horizon #Rosemont Horizon Evans Field House
1 1 1 3 6 1 1 1 1	1 1 2 3 1 1 1 1	1990 1992 1996 2006 1990 1992 1987 1990 1991	W 1st ME 1st MW 1st ME Rgnl 1st-2nd MW 1st ME 1st MW 1st MW 1st MW 1st MW 2nd MW 1st	Charleston Chicago Chicago Chicago Chicago DeKalb DeKalb Evanston Evanston Evanston	Lantz Gym Alumni Hall Alumni Hall #Rosemont Horizon #Rosemont Horizon Evans Field House Evans Field House Welsh-Ryan Arena Welsh-Ryan Arena Welsh-Ryan Arena
1 1 1 3 6 1 1 1 1 1	1 1 2 3 1 1 1 1 1 1	1990 1992 1996 2006 1990 1992 1987 1990 1991 1993 1989	W 1st ME 1st MW 1st ME Rgnl 1st-2nd MW 1st ME 1st ME 1st MW 1st ME 1st MW 1st ME 2nd MW 1st ME 1st MW 1st ME 1st	Charleston Chicago Chicago Chicago Chicago DeKalb DeKalb Evanston Evanston Evanston Evanston Normal	Lantz Gym Alumni Hall Alumni Hall #Rosemont Horizon #Rosemont Horizon Evans Field House Evans Field House Welsh-Ryan Arena Welsh-Ryan Arena Welsh-Ryan Arena Welsh-Ryan Arena Redbird Arena
1 1 1 3 6 1 1 1 1 1 1 1 3	1 1 2 3 1 1 1 1 1 1 1 1 2	1990 1992 1996 2006 1990 1992 1987 1990 1991 1993 1989 1999	W 1st ME 1st MW 1st ME Rgnl 1st-2nd MW 1st ME 1st MW 1st MW 1st MW 1st MW 1st ME 2nd MW 1st ME 1st	Charleston Chicago Chicago Chicago Chicago DeKalb DeKalb Evanston Evanston Evanston Evanston	Lantz Gym Alumni Hall Alumni Hall #Rosemont Horizon #Rosemont Horizon Evans Field House Evans Field House Welsh-Ryan Arena Welsh-Ryan Arena Welsh-Ryan Arena Welsh-Ryan Arena
1 1 1 3 6 1 1 1 1 1 1 1 3 8 IN	1 1 2 3 1 1 1 1 1 1 1 2 DIA	1990 1992 1996 2006 1990 1992 1987 1990 1991 1993 1989 1999 NA Yr.	W 1st ME 1st MW 1st ME Rgnl 1st-2nd MW 1st ME 1st ME 1st MW 1st ME 1st MW 1st MW 1st MW 1st MW 1st MW 1st MR 1st MW 1st MR 1st MW Rgnl	Charleston Chicago Chicago Chicago Chicago DeKalb DeKalb Evanston Evanston Evanston Evanston Normal Normal	Lantz Gym Alumni Hall Alumni Hall #Rosemont Horizon #Rosemont Horizon Evans Field House Evans Field House Welsh-Ryan Arena Welsh-Ryan Arena Welsh-Ryan Arena Welsh-Ryan Arena Redbird Arena Redbird Arena Redbird Arena
1 1 3 6 1 1 1 1 1 1 3 I	1 1 2 3 1 1 1 1 1 1 1 2 DIA	1990 1992 1996 2006 1990 1992 1987 1990 1991 1993 1989 1999	W 1st ME 1st MW 1st ME Rgnl 1st-2nd MW 1st ME 1st ME 1st MW 1st ME 1st MW 1st ME 2nd MW 1st ME 1st MW 1st ME 1st	Charleston Chicago Chicago Chicago Chicago DeKalb DeKalb Evanston Evanston Evanston Normal Normal City Indianapolis	Lantz Gym Alumni Hall Alumni Hall #Rosemont Horizon #Rosemont Horizon Evans Field House Evans Field House Welsh-Ryan Arena Welsh-Ryan Arena Welsh-Ryan Arena Welsh-Ryan Arena Redbird Arena Redbird Arena
1 1 1 3 6 1 1 1 1 1 1 3 IN G IN IN IN IN IN IN IN IN	1 1 2 3 1 1 1 1 1 1 1 2 DIA 5 2 2	1990 1992 1996 2006 1990 1992 1987 1990 1991 1993 1989 NA Yr. 2005 2011 1983	W 1st ME 1st MW 1st ME Rgnl 1st-2nd MW 1st ME 1st MW 1st ME 2nd MW 1st ME 2nd MW 1st ME 2nd MW 1st ME 1st MW 1st MF 1st MW 1st MF 1st MW Rgnl Round Final Four Final Four Final Four	Charleston Chicago Chicago Chicago Chicago DeKalb DeKalb Evanston Evanston Evanston Normal Normal City Indianapolis Indianapolis South Bend	Lantz Gym Alumni Hall Alumni Hall #Rosemont Horizon #Rosemont Horizon Evans Field House Evans Field House Welsh-Ryan Arena Welsh-Ryan Arena Welsh-Ryan Arena Welsh-Ryan Arena Welsh-Ryan Arena Facility #RCA Dome Conseco Fieldhouse Athletic & Convocation Center
1 1 1 3 6 1 1 1 1 1 1 3 IN G IN IN IN IN IN IN IN IN	1 1 2 3 1 1 1 1 1 1 2 DIA 2 2 2 2 1 2	1990 1992 1996 2006 1990 1992 1987 1990 1991 1993 1989 1999 NA Yr. 2005 2011 1983 1994 2000	W 1st ME 1st MW 1st ME Rgnl 1st-2nd MW 1st ME 1st ME 1st MW 1st ME 2nd MW 1st ME 2nd MW Rgnl Round Final Four Final Four ME Rgnl E 1st ME 1st ME 1st	Charleston Chicago Chicago Chicago Chicago DeKalb DeKalb Evanston Evanston Evanston Normal Normal City Indianapolis Indianapolis South Bend South Bend	Lantz Gym Alumni Hall Alumni Hall #Rosemont Horizon #Rosemont Horizon Evans Field House Evans Field House Welsh-Ryan Arena Welsh-Ryan Arena Welsh-Ryan Arena Welsh-Ryan Arena Welsh-Ryan Arena Facility #RCA Dome Conseco Fieldhouse Athletic & Convocation Center Joyce Center Joyce Center
1 1 1 3 6 1 1 1 1 1 1 3 IN G IN IN IN IN IN IN IN IN	1 1 2 3 1 1 1 1 1 1 1 2 DIA 5 2 2 2 2 2 2	1990 1992 1996 2006 1990 1992 1987 1990 1991 1993 1989 1999 NA Yr. 2005 2011 1983 1994 2000 2001 2004	W 1st ME 1st MW 1st ME Rgnl 1st-2nd MW 1st ME 1st MW 1st ME 2nd MW 1st ME 2nd MW 1st ME 1st MW 1st ME 1st MW Rgnl Round Final Four Final Four ME Rgnl E 1st ME 1st-2nd MW 1st-2nd E 1st-2nd	Charleston Chicago Chicago Chicago Chicago Chicago DeKalb DeKalb Evanston Evanston Evanston Evanston Vormal Normal City Indianapolis Indianapolis South Bend South Bend South Bend South Bend South Bend South Bend	Lantz Gym Alumni Hall Alumni Hall #Rosemont Horizon #Rosemont Horizon Evans Field House Evans Field House Welsh-Ryan Arena Welsh-Ryan Arena Welsh-Ryan Arena Welsh-Ryan Arena Welsh-Ryan Arena Facility #RCA Dome Conseco Fieldhouse Athletic & Convocation Center Joyce Center
1 1 1 3 6 1 1 1 1 1 1 1 3 8 INI G	1 1 2 3 1 1 1 1 1 1 2 DIA 5 2 2 2 2 1 2 2	1990 1992 1996 2006 1990 1992 1987 1990 1991 1993 1989 1999 NA Yr. 2005 2011 1983 1994 2000 2001	W 1st ME 1st MW 1st ME Rgnl 1st-2nd MW 1st ME 1st MW 1st ME 2nd MW 1st ME 2nd MW 1st ME 9nd MW 1st ME 1st MW 1st ME 1st MW Rgnl Round Final Four Final Four Final Four ME Rgnl E 1st ME 1st-2nd MW 1st-2nd	Charleston Chicago Chicago Chicago Chicago Chicago DeKalb DeKalb Evanston Evanston Evanston Normal Normal City Indianapolis Indianapolis South Bend South Bend South Bend South Bend	Lantz Gym Alumni Hall Alumni Hall #Rosemont Horizon #Rosemont Horizon Evans Field House Evans Field House Welsh-Ryan Arena Welsh-Ryan Arena Welsh-Ryan Arena Welsh-Ryan Arena Redbird Arena Redbird Arena Redbird Arena Redbird Arena Facility #RCA Dome Conseco Fieldhouse Athletic & Convocation Center Joyce Center
1 1 1 3 6 1 1 1 1 1 1 3 3 3 3 3 3 3 3 3	1 1 2 3 1 1 1 1 1 1 2 DIA S 2 2 2 2 2 2 1 2 2 2 2 1 1	1990 1992 1996 2006 1990 1992 1987 1990 1991 1993 1989 1999 NA Yr. 2005 2011 1983 1998 2000 2001 2004 2009 2010 1989	W 1st ME 1st MW 1st ME Rgnl 1st-2nd MW 1st ME 1st ME 1st MW 1st ME 2nd MW 1st ME 2nd MW 1st ME 1st MW 1st ME 1st MW 1st MW Rgnl Round Final Four Final Four ME Rgnl E 1st ME 1st MU 1st-2nd MI 1st-2nd MI 1st-2nd MW 1st	Charleston Chicago Chicago Chicago Chicago Chicago DeKalb DeKalb Evanston Evanston Evanston Normal Normal City Indianapolis Indianapolis Indianapolis South Bend	Lantz Gym Alumni Hall Alumni Hall #Rosemont Horizon #Rosemont Horizon Evans Field House Evans Field House Welsh-Ryan Arena Welsh-Ryan Arena Welsh-Ryan Arena Welsh-Ryan Arena Welsh-Ryan Arena Facility #RCA Dome Conseco Fieldhouse Athletic & Convocation Center Joyce Center
1 1 1 3 6 1 1 1 1 1 1 3 3 3 3 3 3 3 3 3	1 1 2 3 1 1 1 1 1 1 1 2 2 2 2 2 2 2 2 1 1 1	1990 1992 1996 2006 1990 1992 1987 1990 1991 1993 1989 1999 NA Yr. 2005 2011 1983 1994 2000 2001 2004 2009 2010 1989 1999	W 1st ME 1st MW 1st ME Rgnl 1st-2nd MW 1st ME 1st MW 1st ME 2nd MW 1st ME 2nd MW 1st ME 1st MW 1st ME 1st MW 1st MW 1st MW 1st MW 1st MW 1st And Four E 1st ME 1st-2nd E 1st-2nd E 1st-2nd 1st-2nd MW 1st-2nd MW 1st-2nd MW 1st MW 2nd MW 2nd	Charleston Chicago Chicago Chicago Chicago Chicago DeKalb DeKalb Evanston Evanston Evanston Evanston Aormal Normal City Indianapolis Indianapolis Indianapolis South Bend West Lafayette West Lafayette West Lafayette	Lantz Gym Alumni Hall Alumni Hall #Rosemont Horizon #Rosemont Horizon Evans Field House Evans Field House Welsh-Ryan Arena Welsh-Ryan Arena Welsh-Ryan Arena Welsh-Ryan Arena Welsh-Ryan Arena Facility #RCA Dome Conseco Fieldhouse Athletic & Convocation Center Joyce Center (name change) Joyce Center Mackey Arena Mackey Arena Mackey Arena Mackey Arena
1 1 1 3 6 1 1 1 1 1 3 IN G 3 3 3 3 3 3 3 3 1 1	1 1 2 3 1 1 1 1 1 1 1 2 2 2 2 2 2 2 2 2	1990 1992 1996 2006 1990 1992 1987 1990 1991 1993 1989 1999 NA Yr. 2005 2011 1983 1994 2000 2001 2004 2009 2010 1989	W 1st ME 1st MW 1st ME Rgnl 1st-2nd MW 1st ME 1st MW 1st ME 2nd MW 1st ME 2nd MW 1st ME 1st MW 1st ME 1st MW 1st MW 1st MW Rgnl Round Final Four Final Four Final Four ME Rgnl E 1st E 1st ME 1st-2nd MW 1st-2nd E 1st-2nd MW 1st-2nd MW 1st-2nd MW 1st-2nd MW 2nd MW 2nd MW 2nd ME 2nd ME 2nd	Charleston Chicago Chicago Chicago Chicago Chicago DeKalb DeKalb Evanston Evanston Evanston Normal Normal Normal City Indianapolis Indianapolis Indianapolis South Bend	Lantz Gym Alumni Hall Alumni Hall #Rosemont Horizon #Rosemont Horizon Evans Field House Evans Field House Welsh-Ryan Arena Welsh-Ryan Arena Welsh-Ryan Arena Welsh-Ryan Arena Redbird Arena Mackey Arena
1 1 1 3 6 1 1 1 1 1 1 1 1 3 3 3 3 3 3 3	1 1 2 3 1 1 1 1 1 2 DIA S 2 2 2 2 2 2 1 1 1 1 1 2 2 2 2 2 2 2 2	1990 1992 1996 2006 1990 1992 1987 1990 1991 1993 1989 1999 NA Yr. 2005 2011 1983 1994 2000 2001 2004 2009 2010 1989 1990 1991 1990 1991 1992 1992	W 1st ME 1st MW 1st ME Rgnl 1st-2nd MW 1st ME 1st MW 1st ME 2nd MW 1st ME 1st MW 1st ME 1st MW 1st ME 1st MW 1st ME 1st MW 1st MW 1st ME 1st MW 2nd MW 1st-2nd MW 1st-2nd MW 1st-2nd MW 1st-2nd MW 1st-2nd MW 1st-2nd MW 1st	Charleston Chicago Chicago Chicago Chicago Chicago Chicago DeKalb DeKalb Evanston Evanston Evanston Evanston Normal Normal City Indianapolis Indianapolis Indianapolis South Bend South Be	Lantz Gym Alumni Hall Alumni Hall #Rosemont Horizon #Rosemont Horizon Evans Field House Evans Field House Welsh-Ryan Arena Welsh-Ryan Arena Welsh-Ryan Arena Welsh-Ryan Arena Welsh-Ryan Arena Facility #RCA Dome Conseco Fieldhouse Athletic & Convocation Center Joyce Arena Mackey Arena
1 1 1 3 6 1 1 1 1 1 1 1 1 3 3 3 3 3 3 3	1 1 2 3 1 1 1 1 1 1 1 1 1 1 2 2 2 2 2 2	1990 1992 1996 2006 1990 1992 1987 1990 1991 1993 1989 1999 NA Yr. 2005 2011 1983 1994 2000 2001 2004 2009 2010 1989 1989 1990 1991 1992 1992 1997	W 1st ME 1st MW 1st ME Rgnl 1st-2nd MW 1st ME 1st ME 1st MW 1st ME 2nd MW 1st ME 2nd MW 1st ME 1st MW 1st ME 1st MW 1st MW 1st MW Rgnl Round Final Four Final Four ME Rgnl E 1st L1st MW 1st-2nd E 1st-2nd MW 1st-2nd MI 1st-2nd MW 1st-2nd MW 2nd MW 2nd MW 2nd ME 2nd ME 2nd ME Rgnl W 1st-2nd ME Rgnl ME 2nd ME 2nd ME 2nd ME 2nd ME Rgnl W 1st-2nd ME Rgnl W 1st-2nd ME Rgnl W 1st-2nd ME Rgnl	Charleston Chicago Chicago Chicago Chicago Chicago DeKalb DeKalb Evanston Evanston Evanston Normal Normal City Indianapolis Indianapolis Indianapolis South Bend Sou	Lantz Gym Alumni Hall Alumni Hall Alumni Hall #Rosemont Horizon #Rosemont Horizon Evans Field House Evans Field House Welsh-Ryan Arena Welsh-Ryan Arena Welsh-Ryan Arena Welsh-Ryan Arena Redbird Arena Redbird Arena Redbird Arena Facility #RCA Dome Conseco Fieldhouse Athletic & Convocation Center Joyce Center Mackey Arena
1 1 1 3 6 1 1 1 1 1 1 1 1 3 3 3 3 3 3 3	1 1 2 3 1 1 1 1 1 2 DIA S 2 2 2 2 2 2 2 2 2 2 2 2 2 2 2 2 2 2	1990 1992 1996 2006 1990 1992 1987 1990 1991 1993 1989 1999 NA Yr. 2005 2011 1983 1994 2000 2001 2004 2009 2010 1989 1990 1991 1992 1994 1992 1998 1999	W 1st ME 1st MW 1st ME Rgnl 1st-2nd MW 1st ME 1st MW 1st ME 2nd MW 1st ME 1st MW 1st ME 1st MW 1st ME 1st MW 1st MW 1st ME 1st MW 1st MW 1st-2nd E 1st-2nd MW 1st-2nd Ist-2nd MW 1st-2nd MW 2nd MW 2nd MW 2nd ME 2nd ME Rgnl W 1st-2nd ME Rgnl W 1st-2nd ME Rgnl MW 1st-2nd ME Rgnl W 1st-2nd MW 1st-2nd MW 1st-2nd MW 1st-2nd MW 1st-2nd MW 1st-2nd MW 1st-2nd	Charleston Chicago Chicago Chicago Chicago Chicago DeKalb DeKalb Evanston Evanston Evanston Evanston Vormal Normal City Indianapolis Indianapolis Indianapolis South Bend South	Lantz Gym Alumni Hall Alumni Hall Alumni Hall #Rosemont Horizon #Rosemont Horizon Evans Field House Evans Field House Welsh-Ryan Arena Welsh-Ryan Arena Welsh-Ryan Arena Welsh-Ryan Arena Welsh-Ryan Arena Welsh-Ryan Arena Facility #RCA Dome Conseco Fieldhouse Athletic & Convocation Center Joyce Arena Mackey Arena
1 1 1 3 6 1 1 1 1 1 1 1 1 3 3 3 3 3 3 3	1 1 2 3 1 1 1 1 1 2 DIA S 2 2 2 1 2 2 2 2 2 2 2 2 2 2 2 2 2 2 2	1990 1992 1996 2006 1992 1987 1990 1991 1993 1989 1999 NA Yr. 2005 2011 1983 1994 2000 2001 2004 2000 2001 2004 2000 1989 1990 1990 1991 1992 1992 1992 1998	W 1st ME 1st MW 1st ME Rgnl 1st-2nd MW 1st ME 1st MW 1st ME 2nd MW 1st ME 2nd MW 1st ME 1st MW 1st ME 1st MW 1st MW Rgnl Round Final Four Final Four Final Four ME Rgnl E 1st AME 1st-2nd MW 1st-2nd Ist-2nd MW 1st-2nd MW 2nd MW 2nd MW 2nd MW 2nd ME 2nd ME 2nd ME Rgnl W 1st-2nd ME Rgnl W 1st-2nd ME Rgnl MY 1st-2nd ME Rgnl MY 1st-2nd ME Rgnl MY 1st-2nd ME Rgnl MY 1st-2nd	Charleston Chicago Chicago Chicago Chicago Chicago Chicago DeKalb DeKalb Evanston Evanston Evanston Evanston Normal Normal Normal City Indianapolis Indianapolis Indianapolis South Bend S	Lantz Gym Alumni Hall Alumni Hall #Rosemont Horizon #Rosemont Horizon Evans Field House Evans Field House Welsh-Ryan Arena Welsh-Ryan Arena Welsh-Ryan Arena Welsh-Ryan Arena Redbird Arena Redbird Arena Redbird Arena Facility #RCA Dome Conseco Fieldhouse Athletic & Convocation Center Joyce Center Mackey Arena
1 1 1 3 6 1 1 1 1 1 1 1 1 3 3 3 3 3 3 3	1 1 2 3 1 1 1 1 1 1 2 2 2 2 2 2 2 2 2 2	1990 1992 1996 2006 1990 1992 1987 1990 1991 1993 1989 1999 NA Yr. 2005 2011 2004 2000 2001 2004 2000 1989 1990 1990 1991 1992 1992 1994 1992 1994 1999 1999	W 1st ME 1st MW 1st ME Rgnl 1st-2nd MW 1st ME 1st MW 1st ME 2nd MW 1st ME 1st MW 1st ME 1st MW 1st ME 1st MW 2nd MW 1st-2nd MW 1st-2nd MW 2nd MW 2nd MW 2nd MW 2nd ME 1st-2nd ME 1st-2nd MW 1st-2nd MW 1st-2nd ME 1st-2nd MW 1st-2nd MI 1st-2nd ME 1st-2nd ME 1st-2nd ME 1st-2nd ME 1st-2nd ME 1st-2nd ME 1st-2nd	Charleston Chicago Chicago Chicago Chicago Chicago Chicago DeKalb DeKalb Evanston Evanston Evanston Evanston Normal Normal Normal City Indianapolis Indianapolis Indianapolis South Bend S	Lantz Gym Alumni Hall Alumni Hall Alumni Hall #Rosemont Horizon #Rosemont Horizon Evans Field House Evans Field House Welsh-Ryan Arena Welsh-Ryan Arena Welsh-Ryan Arena Welsh-Ryan Arena Redbird Arena Redbird Arena Redbird Arena Redbird Arena Redbird Arena Facility #RCA Dome Conseco Fieldhouse Athletic & Convocation Center Joyce Center Mackey Arena
1 1 1 3 6 1 1 1 1 1 1 3 3 3 3 3 3 3 3 3	1 1 2 3 1 1 1 1 1 2 DIA S 2 2 2 1 2 2 2 2 2 2 2 2 2 2 2 2 2 2 2	1990 1992 1996 2006 1990 1991 1993 1989 1999 NA Yr. 2005 2011 1983 1999 2010 1989 1999 2010 1989 1990 1991 1992 1992 1992 1994 1997 1998 1999 2000 2001	W 1st ME 1st MW 1st ME Rgnl 1st-2nd MW 1st ME 1st MW 1st ME 1st MW 1st ME 2nd MW 1st ME 2nd MW 1st ME 1st MW 1st MW Rgnl Round Final Four Final Four ME Rgnl E 1st F1st MW 1st-2nd MI 1st-2nd MI 1st-2nd MW 1st-2nd MW 2nd MW 1st-2nd ME 1st-2nd	Charleston Chicago Chicago Chicago Chicago Chicago Chicago DeKalb DeKalb Evanston Evanston Evanston Evanston Normal Normal City Indianapolis Indianapolis Indianapolis South Bend South Be	Lantz Gym Alumni Hall Alumni Hall Alumni Hall #Rosemont Horizon #Rosemont Horizon Evans Field House Evans Field House Welsh-Ryan Arena Welsh-Ryan Arena Welsh-Ryan Arena Welsh-Ryan Arena Redbird Arena Redbird Arena Redbird Arena Facility #RCA Dome Conseco Fieldhouse Athletic & Convocation Center Joyce Center Mackey Arena



Indianapolis played host to the 2005 Women's Final Four at the RCA Dome.



Long Beach State's Cindy Brown earned Women's Final Four All-Tournament honors in 1987.

10	WA				
G	S	Yr.	Round	City	Facility
3	2	1998 1999	ME 1st-2nd ME 1st-2nd	Ames Ames	James H. Hilton Coliseum James H. Hilton Coliseum
3 3 3 3 3 3 3	2	2000 2001	MW 1st-2nd MW 1st-2nd	Ames Ames	James H. Hilton Coliseum James H. Hilton Coliseum
3	2	2002	MW 1st-2nd	Ames	James H. Hilton Coliseum
3	2	2002 2004	MW Rgnl W 1st-2nd	Ames Ames	James H. Hilton Coliseum James H. Hilton Coliseum
	2	2010	1st-2nd	Ames	James H. Hilton Coliseum
1 1	1 1	1982 1986	W 1st MW 1st	Des Moines Des Moines	Drake Fieldhouse Drake Fieldhouse
3	2	1995	MW Rgnl	Des Moines	Knapp Center
6 3	3 2	2008 1986	1st-2nd ME Rgnl	Des Moines Iowa City	#Wells Fargo Arena Carver-Hawkeye Arena
1	1	1987	MW 2nd	Iowa City	Carver-Hawkeye Arena
1 1	1 1	1988 1989	W 2nd MW 2nd	lowa City Iowa City	Carver-Hawkeye Arena Carver-Hawkeye Arena
1 3	1	1990 1990	ME 2nd ME Rgnl	lowa City Iowa City	Carver-Hawkeye Arena Carver-Hawkeye Arena
1	1	1992	W 2nd	Iowa City	Carver-Hawkeye Arena
3 3 3	2	1993 1994	ME Rgnl MW 1st-2nd	lowa City Iowa City	Carver-Hawkeye Arena Carver-Hawkeye Arena
3	2	1996 1997	ME 1st-2nd MW Rgnl	lowa City Iowa City	Carver-Hawkeye Arena Carver-Hawkeye Arena
3	2	1998 2009	W 1st-2nd 1st-2nd	Iowa Citý Iowa City	Carver-Hawkeye Arena Carver-Hawkeye Arena
	NS/		130 2110	iowa city	curver riawiceye riicha
G 1	S	Yr. 1988	Round MW 1st	City	Facility Allen Field House
1	1	1993	MW 1st	Lawrence Lawrence	Allen Field House
3 3	2	1996 1997	E 1st-2nd W 1st-2nd	Lawrence Lawrence	Allen Field House Allen Field House
1 1	1 1	1982 1983	E 1st MW 1st	Manhattan Manhattan	Ahearn Field House Ahearn Field House
3	2	2002	ME 1st-2nd	Manhattan	Bramlage Coliseum
3	2	2003 2011	E 1st-2nd 1st-2nd	Manhattan Wichita	Bramlage Coliseum INTRUST Bank Arena
		JCKY			
G 1	S	Yr. 1985	Round ME 1st	City Bowling Green	Facility E.A. Diddle Arena
3	2	1985 1986	ME Rgnl E 2nd	Bowling Green Bowling Green	E.A. Diddle Arena E.A. Diddle Arena
1	1	1989	E 1st	Bowling Green	E.A. Diddle Arena
3 1	2 1	1989 1991	E Rgnl ME 2nd	Bowling Green Bowling Green	E.A. Diddle Arena E.A. Diddle Arena
1 1	1 1	1992 1993	ME 2nd E 2nd	Bowling Green Bowling Green	E.A. Diddle Arena E.A. Diddle Arena
3	2	1995 2009	ME 1st-2nd 1st-2nd	Bowling Green Bowling Green	E.A. Diddle Arena E.A. Diddle Arena
1	1	1982	MW 1st	Lexington	Memorial Coliseum
1 3	1 2	1983 1986	ME 1st Final Four	Lexington Lexington	Memorial Coliseum #Rupp Arena
3	2	2010	1st-2nd	Louisville	Freedom Hall
LO G	UIS S	IANA Yr.	Round	City	Facility
1 1	1 1	1984 1986	MW 1st ME 2nd	Baton Rouge	LSU Assembly Center
1	1	1987	MW 2nd	Baton Rouge Baton Rouge	LSU Assembly Center LSU Assembly Center
3 3 3 6	2	1997 1999	ME 1st-2nd W 1st-2nd	Baton Rouge Baton Rouge	Pete Maravich Assembly Center (name change) Pete Maravich Assembly Center
3	2	2000 2004	E 1st-2nd W 1st-2nd	Baton Rouge Baton Rouge	Pete Maravich Assembly Center Pete Maravich Assembly Center
6	3	2008 2009	1st-2nd 1st-2nd	Baton Rouge	Pete Maravich Assembly Center
1	1	1983	W OR	Baton Rouge Monroe	Pete Maravich Assembly Center Wilson Ewing Coliseum
1 1	1 1	1984 1985	MW 1st MW 1st	Monroe Monroe	Wilson Ewing Coliseum Wilson Ewing Coliseum
3	2	1985 1987	MW Rgnl MW 1st	Monroe Monroe	Wilson Ewing Coliseum Wilson Ewing Coliseum
3	2	1987	MW Rgnl	Monroe	Wilson Ewing Coliseum
3	2	1991	Final Four	New Orleans	Kiefer UNO Lakefront Arena
3	2	2004 2008	Final Four Regional	New Orleans New Orleans	#New Orleans Arena #New Orleans Arena
1	1	1982 1982	MW 1st MW Rgnl	Ruston Ruston	Memorial Gym
		1983	MW 1st	Ruston	Memorial Gym Thomas Assembly Center
1	1		A AVA / D. I	Ruston	Thomas Assembly Center
3 1	1 2 1	1983 1984	MW Rgnl MW 1st	Ruston	Thomas Assembly Center
3 1 3	2 1 2	1984 1984	MW 1st MW Rgnl	Ruston Ruston	Thomas Assemblý Center Thomas Assembly Center
3 1	2 1	1984	MW 1st	Ruston	Thomas Assembly Center

1 1 3 1 1 3 3 3 3 3 3 3 3 3 3 3 3	1 1 2 1 1 2 2 2 2 2 2 2 2 2 2 2 2 2	1988 1989 1989 1990 1993 1994 1995 1996 1997 1998 1999 2000 2001 2003 2011	MW 2nd MW 2nd MW 2nd MW 2nd MW 1st ME 1st-2nd E 1st-2nd MW 1st-2nd MW 1st-2nd W 1st-2nd MW 1st-2nd WW 1st-2nd E 1st-2nd W 1st-2nd	Ruston	Thomas Assembly Center CenturyTel Center
_		LAND			
G 1 1 1 1 1 1 1 6 6 3	\$ 1 1 1 1 1 1 3 3 2 2	Yr. 1982 1983 1988 1989 1990 1992 1993 2005 2008 2009	Round W 1st E 1st ME 2nd W 2nd E 1st ME 2nd MW 2nd 1st-2nd 1st-2nd	City College Park	Facility Cole Field House Comcast Center Comcast Center Comcast Center
3	2	2011	1st-2nd	College Park	Comcast Center
M G 3	ASS . S 2	ACHUS Yr. 2006 1991	Round Final Four ME 1st	City Boston Worcester	Facility #TD Banknorth Garden Hart Center
MI	CHI	GAN			
G 6 3	S 3 2	Yr. 2007 2009	Round 1st-2nd 1st-2nd	City East Lansing East Lansing	Facility Breslin Student Events Center Breslin Student Events Center
1	1	1984	ME 1st	Mt. Pleasant	Daniel P. Rose Arena
MI	NNI	ESOTA			
G 3	S 2	Yr. 1995	Round Final Four	City Minneapolis	Facility #Target Center
3 6 6 3	2 3 3 2	2004 2005 2007	ME 1st-2nd 1st-2nd 1st-2nd	Minneapolis Minneapolis Minneapolis	Williams Arena Williams Arena Williams Arena
		2010 SSIPPI	1st-2nd	Minneapolis	Williams Arena
G	S .	Yr.	Round	City	Facility
1	1	1990	MW 1st	Hattiesburg	Reed Green Coliseum
3 1	2 1	1994	E 1st-2nd	Hattiesburg	Reed Green Coliseum
1	1	1983 1983	MW OR ME 1st	Jackson Oxford	JSU Athletics and Assembly Center C.M. "Tad" Smith Coliseum
1	1	1985	ME 1st	Oxford	C.M. "Tad" Smith Coliseum
1	1 1	1986 1987	MW 2nd W 2nd	Oxford Oxford	C.M. "Tad" Smith Coliseum C.M. "Tad" Smith Coliseum
1	1	1988	MW 2nd	Oxford	C.M. "Tad" Smith Coliseum
1 1	1 1	1989 1990	ME 2nd W 1st	Oxford Oxford	C.M. "Tad" Smith Coliseum C.M. "Tad" Smith Coliseum
1	1	1992	W 2nd	Oxford	C.M. "Tad" Smith Coliseum
MI G	SSC S	OURI Yr.	Dound	City	Encility
1	1	1986	Round MW 1st	City Columbia	Facility Hearnes Center
3	2	1998	Final Four	Kansas City	#Kemper Arena
3	2	2000	MW Rgnl	Kansas City	#Municipal Auditorium
3	2	2005 2010	Regional Regional	Kansas City Kansas City	#Municipal Auditorium #Sprint Center
3	2	2001	Final Four	St. Louis	#Savvis Center
3	2	2009	Final Four	St. Louis	Scottrade Center
1 1 1	1 1 1	1991 1992 1993	ME 1st MW 1st MW 1st	Springfield Springfield Springfield	Hammonds Student Center Hammonds Student Center Hammonds Student Center
M	ОМТ	ANA		-	
G	S	Yr.	Round	City	Facility
1 1	1 1	1984 1986	W 1st W 1st	Missoula Missoula	Dahlberg Arena Dahlberg Arena
1 1	1 1	1988 1989	MW 2nd W 1st	Missoula	Dahlberg Arena
1	1	1990	W 1st	Missoula Missoula	Dahlberg Arena Dahlberg Arena
1	1	1991 1993	W 1st W Rgnl	Missoula Missoula	Dahlberg Arena Dahlberg Arena
3	2	1997	W Rgnl	Missoula	Dahlberg Arena
3	2	2004	ME 1st-2nd	Missoula	Adams Center/Dahlberg Arena (name chang

Question...

How many times have the NCAA Division I tournament semifinals and championship game been attended by at least 20,000 spectators?


Answer...

Tournament trivia

Sixteen, including a record 29,619 for both sessions at the Alamodome in San Antonio in 2002.



North Carolina's LaToya Pringle.



Connecticut's Diana Taurasi at the 2002 Women's Final Four in San Antonio, won by the Huskies.

NE		ASKA			
G	S	Yr.	Round	City	Facility
1	1	1993	W 1st	Lincoln	Bob Devaney Sports Center
1	1	1992	W 1st	Omaha	Omaha Civic Auditorium
NE	VAI	DA			
G	S	Yr.	Round	City	Facility
1 1	1 1	1989 1990	W 1st W 2nd	Las Vegas Las Vegas	South Gym South Gym
1 1 3	1 1 2	1985 1991 1991	MW 1st W 1st W Rgnl	Las Vegas Las Vegas Las Vegas	Thomas and Mack Center Thomas and Mack Center Thomas and Mack Center
NE	w F	IAMPS	HIRE		
G	S	Yr.	Round	City	Facility
1	1	1983	E OR	Hanover	Alumni Hall
NE	w J	ERSEY			
G	S	Yr.	Round	City	Facility
1 1 1 1 1 1 1 3 3 3 3 3 6 3	1 1 1 1 1 1 1 2 2 2 2 2 2 2 2 2 3	1986 1987 1988 1989 1991 1992 1994 1999 2000 2001 2009 1994 2006 2009	E 2nd E 2nd E 2nd E 2nd ME 1st E 1st ME 1st E Rgnl MW 1st-2nd W 1st-2nd W 1st-2nd 1st-2nd MW 1st-2nd	Piscataway Fiscataway Piscataway Fiscataway	Louis Brown Athletic Center Louis Brown Athletic Center Walsh Gym #Sovereign Bank Arena #Sovereign Bank Arena
		VEXICO	_		= +1+.
G	S	Yr.	Round	City	Facility
3 3 3 6 3 3	2 2 2 3 2 2	2003 2003 2004 2006 2008 2009 2011	MW 1st-2nd MW Rgnl ME 1st-2nd Regional 1st-2nd 1st-2nd 1st-2nd	Albuquerque Albuquerque Albuquerque Albuquerque Albuquerque Albuquerque Albuquerque	University Arena/The Pit University Arena/The Pit University Arena/The Pit University Arena/The Pit University Arena/The Pit University Arena/The Pit University Arena/The Pit

5	2	2011	ist-zna	Albuquerque	University Arena/ The Pit				
NE	W Y	ORK							
G	S	Yr.	Round	City	Facility				
1	1	1988	E 1st	Jamaica	Alumni Hall				
NORTH CAROLINA									
G	S	Yr.	Round	City	Facility				
1	1	1984	E 1st	Chapel Hill	Carmichael Auditorium				
1	1	1986	W 2nd	Chapel Hill	Carmichael Auditorium				
1	1	1987	ME 2nd	Chapel Hill	Carmichael Auditorium				
1	1	1992	E 1st	Chapel Hill	Carmichael Auditorium				
1	1	1993	ME 2nd	Chapel Hill	Carmichael Auditorium				
3	2	1994	E 1st-2nd	Chapel Hill	Carmichael Auditorium				
3	2	1995	W 1st-2nd	Chapel Hill	Carmichael Auditorium				
3	2	1997 1998	E 1st-2nd	Chapel Hill	Carmichael Auditorium				
2	2	1996	ME 1st-2nd MW 1st-2nd	Chapel Hill Chapel Hill	Carmichael Auditorium Carmichael Auditorium				
3 3 3 3 3	2	2002	MW 1st-2nd	Chapel Hill	Carmichael Auditorium				
6	3	2002	1st-2nd	Chapel Hill	Dean E. Smith Center				
3	2	1996	Final Four	Charlotte	#Charlotte Coliseum				
1	1	1987	E 1st	Durham	Cameron Indoor Stadium				
	2	1996	ME 1st-2nd	Durham	Cameron Indoor Stadium				
3	2	1998	W 1st-2nd	Durham	Cameron Indoor Stadium				
3	2	1999	E 1st-2nd	Durham	Cameron Indoor Stadium				
3	2	2000	E 1st-2nd	Durham	Cameron Indoor Stadium				
3	2	2001	W 1st-2nd	Durham	Cameron Indoor Stadium				
3	2	2002	E 1st-2nd	Durham	Cameron Indoor Stadium				
3	2	2004	ME 1st-2nd	Durham	Cameron Indoor Stadium				
3 3 3 3 3 3 3 3 3	2	2010	1st-2nd	Durham	Cameron Indoor Stadium				
	2	2011	1st-2nd	Durham	Cameron Indoor Stadium				
3	2	1987	E Rgnl	Fayetteville	Cumberland County Memorial Arena				
3 3 3	2	1999	E Rgnl	Greensboro	#Greensboro Coliseum				
3	2	2007	Regional	Greensboro	#Greensboro Coliseum				
3	2	2008 2002	Regional	Greensboro	#Greensboro Coliseum				
	3		E Rgnl	Raleigh	#Entertainment & Sports Arena				
6 3	2	2007 2009	1st-2nd Regional	Raleigh Raleigh	#RBC Center (name change) #RBC Center				
1	1	1982	E 1st	Raleigh	William Neal Reynolds Coliseum				
3	2	1982	E Rgnl	Raleigh	William Neal Reynolds Coliseum				
1	1	1983	E 1st	Raleigh	William Neal Reynolds Coliseum				
i	1	1984	E 1st	Raleigh	William Neal Reynolds Coliseum				
1	1	1985	E 1st	Raleigh	William Neal Reynolds Coliseum				
1	1	1989	ME 2nd	Raleigh	William Neal Reynolds Coliseum				
1	1	1990	MW 2nd	Raleigh	William Neal Reynolds Coliseum				

1 3	1 2	1991 1998	E 2d E 1st-2nd	Raleigh Raleigh	William Neal Reynolds Coliseum William Neal Reynolds Coliseum
3	2	2001	E 1st-2nd MW 1st-2nd	Raleigh	William Neal Reynolds Coliseum
OH	110			Raleigh	William Neal Reynolds Coliseum
G 1	S	Yr. 1986	Round ME 1st	City Athens	Facility Convocation Center
1	1	1989	W 1st	Bowling Green	Anderson Arena
1 3	1	1993 2001	E 1st ME 1st-2nd	Bowling Green Cincinnati	Anderson Arena Cintas Center
3	2	1997	Final Four	Cincinnati	#Riverfront Coliseum
3	2	1999 2003	ME Rgnl W 1st-2nd	Cincinnati Cincinnati	Shoemaker Center Fifth Third Arena at Shoemaker Center
					(name change)
3	2	2010 2011	1st-2nd 1st-2nd	Cincinnati Cincinnati	Cintas Center Cintas Center
3	2	2006	Regional	Cleveland	#Quicken Loans Arena
3 1	2 1	2007 1984	Final Four ME 1st	Cleveland Columbus	#Quicken Loans Arena St. John Arena
1 1	1	1985 1986	E 1st ME 2nd	Columbus Columbus	St. John Arena St. John Arena
i 1	i 1	1988 1989	ME 2nd E 2nd	Columbus Columbus	St. John Arena St. John Arena
1	1	1990	MW 1st	Columbus	St. John Arena
1 3	1 2	1993 2004	E 2nd ME 1st-2nd	Columbus Columbus	St. John Arena St. John Arena
3	2	2009 2011	1st-2nd	Columbus	Nationwide Arena
3	2	1998	1st-2nd E Rgnl	Columbus Dayton	St. John Arena University of Dayton Arena
3	2	2003 2007	E Rgnl Rgnl	Dayton Dayton	University of Dayton Arena University of Dayton Arena
3	2	2010 2011	Rgnl Rgnl	Dayton Dayton	University of Dayton Arena University of Dayton Arena
		HOMA	rigini	Duyton	onversity of Bayton Auctia
G	S	Yr.	Round	City	Facility
1 3	1	1986 2001	MW 2nd W 1st-2nd	Norman Norman	Lloyd Noble Center Lloyd Noble Center
3	2	2002 2003	W 1st-2nd ME 1st-2nd	Norman Norman	Lloyd Noble Center Lloyd Noble Center
3	2	2004	MW Rgnl	Norman	Lloyd Noble Center
				Norman	Lloyd Noble Center
3 3 3	2 2 2	2010 2008 2009	1st-2nd Regional Regional	Norman Oklahoma City Oklahoma City	Lloyd Noble Center #Ford Center #Ford Center
3 3 1	2 2 1	2008 2009 1989	Regional Regional MW 1st	Oklahoma City Oklahoma City Stillwater	#Ford Center #Ford Center Gallagher-Iba Arena
3	2	2008 2009 1989 1990 1991	Regional Regional MW 1st MW 1st MW 1st	Oklahoma City Oklahoma City Stillwater Stillwater Stillwater	#Ford Center #Ford Center Gallagher-Iba Arena Gallagher-Iba Arena Gallagher-Iba Arena
3 3 1 1 1 1 0	2 2 1 1 1 1	2008 2009 1989 1990 1991 1991 ON	Regional Regional MW 1st MW 1st MW 1st MW 2nd	Oklahoma City Oklahoma City Stillwater Stillwater Stillwater Stillwater	#Ford Center #Ford Center Gallagher-Iba Arena Gallagher-Iba Arena Gallagher-Iba Arena
3 3 1 1 1 1 OR G	2 2 1 1 1 1 8 EG (2008 2009 1989 1990 1991 1991 ON Yr.	Regional Regional MW 1st MW 1st MW 2nd Round	Oklahoma City Oklahoma City Stillwater Stillwater Stillwater Stillwater	#Ford Center #Ford Center Gallagher-Iba Arena Gallagher-Iba Arena Gallagher-Iba Arena Gallagher-Iba Arena Gallagher-Iba Arena
3 3 1 1 1 1 OR G	2 2 1 1 1 1	2008 2009 1989 1990 1991 1991 ON Yr. 1983 1982	Regional Regional MW 1st MW 1st MW 1st MW 2nd Round W 1st W 1st	Oklahoma City Oklahoma City Stillwater Stillwater Stillwater Stillwater	#Ford Center #Ford Center Gallagher-lba Arena Gallagher-lba Arena Gallagher-lba Arena Gallagher-lba Arena Gallagher-lba Arena Gallagher-lba Arena
3 3 1 1 1 1 OR G	2 2 1 1 1 1 REG (S	2008 2009 1989 1990 1991 1991 ON Yr. 1983	Regional Regional MW 1st MW 1st MW 2nd Round W 1st	Oklahoma City Oklahoma City Stillwater Stillwater Stillwater Stillwater City Corvallis Eugene Eugene	#Ford Center #Ford Center Gallagher-Iba Arena Gallagher-Iba Arena Gallagher-Iba Arena Gallagher-Iba Arena Gallagher-Iba Arena Facility Gill Coliseum
3 3 1 1 1 1 OR G	2 2 1 1 1 1 REG (S 1	2008 2009 1989 1990 1991 1991 ON Yr. 1983 1982 1987	Regional Regional MW 1st MW 1st MW 1st MW 2nd Round W 1st W 1st W 1st W 2d W 1st-2nd	Oklahoma City Oklahoma City Stillwater Stillwater Stillwater Stillwater City Corvallis Eugene Eugene Eugene Eugene	#Ford Center #Ford Center Gallagher-Iba Arena Gallagher-Iba Arena Gallagher-Iba Arena Gallagher-Iba Arena Gallagher-Iba Arena Facility Gill Coliseum McArthur Court McArthur Court
3 3 1 1 1 1 0 6 1 1 1 1 1 3	2 2 1 1 1 1 1 1 REG (S 1 1 1 1 1	2008 2009 1989 1990 1991 1991 ON Yr. 1983 1982 1987 1987 2000	Regional Regional MW 1st MW 1st MW 2nd Round W 1st W 1st W 1st W 2d	Oklahoma City Oklahoma City Stillwater Stillwater Stillwater Stillwater City Corvallis Eugene Eugene Eugene	#Ford Center #Ford Center Gallagher-lba Arena Gallagher-lba Arena Gallagher-lba Arena Gallagher-lba Arena Gallagher-lba Arena Gallagher-lba Arena Facility Gill Coliseum McArthur Court McArthur Court McArthur Court McArthur Court McArthur Court
3 3 1 1 1 1 1 0 6 1 1 1 1 1 3 3 3 3 PE	2 2 1 1 1 1 1 1 1 1 1 1 1 1 1 1 1 1 1 1	2008 2009 1989 1990 1991 1991 ON Yr. 1983 1982 1987 2000 2003 2000 SYLVAN	Regional Regional MW 1st MW 1st MW 1st MW 2nd Round W 1st W 1st W 1st W 2d W 1st-2nd W 1st-2nd W Rgnl	Oklahoma City Oklahoma City Stillwater Stillwater Stillwater Stillwater City Corvallis Eugene Eugene Eugene Eugene Eugene Portland	#Ford Center #Ford Center Gallagher-lba Arena Gallagher-lba Arena Gallagher-lba Arena Gallagher-lba Arena Facility Gill Coliseum McArthur Court
3 3 1 1 1 1 1 1 1 1 1 1 1 3 3 3 3 PEG 1	2 2 1 1 1 1 1 1 1 1 1 1 1 1 2 2 2 2 NNS 5	2008 2009 1989 1990 1991 1991 ON Yr. 1983 1982 1987 1987 2000 2003 2000 SYLVAN Yr. 1982	Regional Regional MW 1st MW 1st MW 2st MW 2nd Round W 1st W 1st W 1st W 2d W 1st-2nd W 1st-2nd W 1st-2nd E 1st	Oklahoma City Oklahoma City Stillwater Stillwater Stillwater Stillwater City Corvallis Eugene Eugene Eugene Eugene Fortland	#Ford Center #Ford Center Gallagher-lba Arena Gallagher-lba Arena Gallagher-lba Arena Gallagher-lba Arena Gallagher-lba Arena Facility Gill Coliseum McArthur Court Memorial Coliseum
3 3 1 1 1 1 1 1 1 1 1 1 3 3 3 3 PE G	2 2 1 1 1 1 1 1 1 1 1 1 1 1 1 2 2 2 NNS	2008 2009 1989 1990 1991 1991 ON Yr. 1983 1982 1987 2000 2003 2000 SYLVAN Yr.	Regional Regional MW 1st MW 1st MW 1st MW 2nd Round W 1st W 1st W 1st W 1st W 1st-2nd W 1st-2nd W 1st-2nd W Rgnl	Oklahoma City Oklahoma City Stillwater Stillwater Stillwater Stillwater City Corvallis Eugene Eugene Eugene Eugene Eugene Fortland	#Ford Center #Ford Center Gallagher-lba Arena Gallagher-lba Arena Gallagher-lba Arena Gallagher-lba Arena Gallagher-lba Arena Facility Gill Coliseum McArthur Court Memorial Coliseum
3 3 1 1 1 1 1 OR G 1 1 1 3 3 3 3 PE G 1 1 1 1 1 1	2 2 1 1 1 1 1 1 2 2 2 NNS S 1 1 1 1 2 2 2 1 1 1 1	2008 2009 1989 1990 1991 1991 ON Yr. 1983 1982 1987 2000 2003 2000 SYLVAN Yr. 1983 1984 1984	Regional Regional MW 1st MW 1st MW 1st MW 2nd Round W 1st W 1st W 1st W 2d W 1st-2nd W 1st-2nd W Rgnl NIA Round E 1st E 1st E 1st E 1st	Oklahoma City Oklahoma City Stillwater Stillwater Stillwater Stillwater Stillwater City Corvallis Eugene Eugene Eugene Eugene Fortland City Cheyney Cheyney Philadelphia	#Ford Center #Ford Center Gallagher-lba Arena Gallagher-lba Arena Gallagher-lba Arena Gallagher-lba Arena Gallagher-lba Arena Gallagher-lba Arena Facility Gill Coliseum McArthur Court Memorial Coliseum Facility Cope Hall Cope Hall Cope Hall Alumni Memorial Fieldhouse
3 3 1 1 1 1 1 1 OPR G 1 1 1 3 3 3 PE G 1 1 1 1 1	2 2 1 1 1 1 1 1 2 2 2 NNS S 1 1 1 1 2 2 2	2008 2009 1989 1990 1991 1991 ON Yr. 1983 1987 2000 2003 2000 SYLVAN Yr. 1982 1983 1984	Regional Regional MW 1st MW 1st MW 1st MW 2nd Round W 1st W 1st W 1st W 1st W 2d W 1st-2nd W 1st-2nd W Rgnl WIA Round E 1st E 1st E 1st	Oklahoma City Oklahoma City Stillwater Stillwater Stillwater Stillwater Stillwater City Corvallis Eugene Eugene Eugene Eugene Fortland City Cheyney Cheyney Cheyney	#Ford Center #Ford Center Gallagher-Iba Arena Gallagher-Iba Arena Gallagher-Iba Arena Gallagher-Iba Arena Gallagher-Iba Arena Facility Gill Coliseum McArthur Court
3 3 1 1 1 1 1 OR G 1 1 1 3 3 3 3 PE G 1 1 1 1 1 1 1 1 1	2 2 1 1 1 1 1 1 1 2 2 2 2 NNS 5 1 1 1 1 1 1 1 2 2 1 1 1 1 1 1 1 1 1 1	2008 2009 1989 1990 1991 1991 ON Yr. 1983 1982 1987 2000 2003 2000 SYLVAN Yr. 1983 1984 1987 1988	Regional Regional MW 1st MW 1st MW 1st MW 2nd Round W 1st W 1st W 1st W 1st W 2d W 1st-2nd W 1st-2nd W Rgnl NIA Round E 1st E 1st E 1st E 1st ME 1st	Oklahoma City Oklahoma City Stillwater Stillwater Stillwater Stillwater Stillwater City Corvallis Eugene Eugene Eugene Eugene Fortland City Cheyney Cheyney Philadelphia Philadelphia	#Ford Center #Ford Center Gallagher-lba Arena Gallagher-lba Arena Gallagher-lba Arena Gallagher-lba Arena Gallagher-lba Arena Gallagher-lba Arena Facility Gill Coliseum McArthur Court Memorial Coliseum Facility Cope Hall Cope Hall Cope Hall Alumni Memorial Fieldhouse Alumni Memorial Fieldhouse
3 3 1 1 1 1 0 6 1 1 1 1 3 3 3 3 9 1 1 1 1 1 1 1 1 1 1 1	2 2 1 1 1 1 1 1 1 2 2 2 2 NNS 5 1 1 1 1 1 1 1 1 1 1 1 1 1 1 1 1 1 1	2008 2009 1989 1990 1991 1991 ON Yr. 1983 1982 1987 2000 2003 2000 SYLVAN Yr. 1982 1983 1984 1987 1988 2000 1983 1988	Regional Regional Regional MW 1st MW 1st MW 1st MW 2nd Round W 1st W 1st W 1st W 1st W 1st W 2d W 1st-2nd W 1st-2nd W 1st-2nd W 1st-2nd E 1st E 1st E 1st E 1st E 1st Final Four ME OR ME 1st ME 1st ME 1st	Oklahoma City Oklahoma City Stillwater Stillwater Stillwater Stillwater Stillwater Stillwater Stillwater Stillwater Stillwater City Corvallis Eugene Eugene Eugene Eugene Fortland City Cheyney Cheyney Cheyney Philadelphia Philadelphia Philadelphia Philadelphia Philadelphia Philadelphia	#Ford Center #Ford Center Gallagher-lba Arena Gallagher-lba Arena Gallagher-lba Arena Gallagher-lba Arena Gallagher-lba Arena Gallagher-lba Arena Facility Gill Coliseum McArthur Court Memorial Coliseum Facility Cope Hall Cope Hall Cope Hall Alumni Memorial Fieldhouse Alumni Memorial Fieldhouse #First Union Center (now named Wachovia Center) Hayman Hall Hayman Hall McGonigle Hall
3 3 1 1 1 1 0 0 6 1 1 1 1 3 3 3 3 9 1 1 1 1 1 1 1 1 1 1 1	2 2 1 1 1 1 1 1 1 2 2 2 2 NNS 5 1 1 1 1 1 1 1 1 1 1 1 1 1 1 1 1 1 1	2008 2009 1989 1990 1991 1991 ON Yr. 1983 1982 1987 2000 2003 2000 SYLVAN Yr. 1982 1983 1984 1987 1988 2000 1983 1988	Regional Regional Regional MW 1st MW 1st MW 1st MW 2nd Round W 1st W 1st W 1st W 1st W 2d W 1st-2nd W 1st-2nd W 1st-2nd E 1st E 1st E 1st E 1st E 1st Final Four ME OR ME 1st	Oklahoma City Oklahoma City Stillwater Stillwater Stillwater Stillwater Stillwater Stillwater Stillwater Stillwater Stillwater City Corvallis Eugene Eugene Eugene Eugene Fortland City Cheyney Cheyney Cheyney Philadelphia Philadelphia Philadelphia Philadelphia	#Ford Center #Ford Center Gallagher-lba Arena Gallagher-lba Arena Gallagher-lba Arena Gallagher-lba Arena Gallagher-lba Arena Gallagher-lba Arena Facility Gill Coliseum McArthur Court Memorial Coliseum Facility Cope Hall Cope Hall Cope Hall Alumni Memorial Fieldhouse Alumni Memorial Fieldhouse #First Union Center (now named Wachovia Center) Hayman Hall Hayman Hall
3 3 1 1 1 1 1 1 3 3 3 3 PE G 1 1 1 1 1 3 1 1 1 1 3 3 1 1 1 1 1 3 3 1 1 1 1 1 3 3 1 1 1 1 1 3 3 1 1 1 1 1 3 3 1 1 1 1 1 3 3 1 1 1 1 1 3 3 1 1 1 1 1 3 3 1 1 1 1 1 3 3 1 1 1 1 1 3 3 1 1 1 1 1 3 3 1 1 1 1 1 1 3 3 1 1 1 1 1 1 3 3 1 1 1 1 1 3 3 1 1 1 1 1 1 3 3 1 1 1 1 1 1 3 3 1 1 1 1 1 1 3 3 1 1 1 1 1 1 3 3 1 1 1 1 1 1 3 3 1 1 1 1 1 1 3 3 1 1 1 1 1 1 3 3 1 1 1 1 1 1 1 3 3 1 1 1 1 1 1 1 1 3 3 1	2 2 1 1 1 1 1 1 2 2 2 2 NNS 5 1 1 1 1 1 1 2 2 2 1 1 1 1 1 1 1 1 1 1	2008 2009 1989 1990 1991 1991 ON Yr. 1983 1982 1987 2000 2003 2000 SYLVAN Yr. 1982 1983 1984 1987 1988 2000 1983 1988 1989 1986 1986	Regional Regional Regional MW 1st MW 1st MW 1st MW 2nd Round W 1st W 1st W 1st W 1st W 1st W 2d W 1st-2nd W 1st-2nd W 1st-2nd E 1st E 1st E 1st E 1st E 1st Final Four ME OR ME 1st E 1st	Oklahoma City Oklahoma City Oklahoma City Stillwater Stillwater Stillwater Stillwater Stillwater Stillwater Stillwater City Corvallis Eugene Eugene Eugene Eugene Fortland City Cheyney Cheyney Cheyney Cheyney Philadelphia	#Ford Center #Ford Center Gallagher-lba Arena Gallagher-lba Arena Gallagher-lba Arena Gallagher-lba Arena Gallagher-lba Arena Gallagher-lba Arena Facility Gill Coliseum McArthur Court Memorial Coliseum Facility Cope Hall Cope Hall Cope Hall Alumni Memorial Fieldhouse Alumni Memorial Fieldhouse #First Union Center (now named Wachovia Center) Hayman Hall Hayman Hall McGonigle Hall #Palestra #Palestra #Palestra
3 3 1 1 1 1 1 1 1 3 3 3 3 3 3 3 3 3 3 3	2 2 1 1 1 1 1 1 2 2 2 2 2 2 2 2 2 2 2 2	2008 2009 1989 1990 1991 1991 ON Yr. 1983 1982 1987 2000 2003 2000 SYLVAN Yr. 1982 1983 1984 1987 1988 2000 1983 1988 1989 1986 1986 1991 2004 2004	Regional Regional Regional MW 1st MW 1st MW 1st MW 2nd Round W 1st W 1st W 1st W 1st W 2d W 1st-2nd W 1st-2nd W Rgnl NIA Round E 1st E 1st E 1st E 1st E 1st Final Four ME OR ME 1st E 1st	Oklahoma City Oklahoma City Stillwater Stillwater Stillwater Stillwater Stillwater Stillwater Stillwater Stillwater City Corvallis Eugene Eugene Eugene Eugene Fortland City Cheyney Cheyney Cheyney Cheyney Philadelphia	#Ford Center #Ford Center Gallagher-lba Arena Gallagher-lba Arena Gallagher-lba Arena Gallagher-lba Arena Gallagher-lba Arena Gallagher-lba Arena Facility Gill Coliseum McArthur Court Memorial Coliseum Facility Cope Hall Cope Hall Cope Hall Alumni Memorial Fieldhouse Alumni Memorial Fieldhouse #First Union Center (now named Wachovia Center) Hayman Hall Hayman Hall McGonigle Hall #Palestra #Palestra #Palestra #Palestra The Liacouras Center The Liacouras Center
3 3 1 1 1 1 OFF G 1 1 1 1 3 3 3 3 3 3 3 3 6	2 1 1 1 1 1 1 2 2 2 2 NNS 5 1 1 1 1 1 2 2 2 2 1 1 1 1 1 1 1 1 1 1	2008 2009 1989 1990 1991 1991 ON Yr. 1983 1982 1987 1987 2000 2003 2000 SYLVAI Yr. 1982 1983 1984 1987 1988 2000 1983 1988 1989 1986 1986 1991 2004 2005 2011 2001 2001	Regional Regional Regional MW 1st MW 1st MW 1st MW 2nd Round W 1st W 1st W 1st W 1st W 1st W 2d W 1st-2nd W 1st-2nd W 1st-2nd W 1st-2nd E 1st	Oklahoma City Oklahoma City Oklahoma City Stillwater Stillwater Stillwater Stillwater Stillwater Stillwater City Corvallis Eugene Eugene Eugene Eugene Portland City Cheyney Cheyney Cheyney Cheyney Cheyney Cheyney Philadelphia	#Ford Center #Ford Center Gallagher-lba Arena Gallagher-lba Arena Gallagher-lba Arena Gallagher-lba Arena Gallagher-lba Arena Gallagher-lba Arena Facility Gill Coliseum McArthur Court Memorial Coliseum Facility Cope Hall Cope Hall Cope Hall Alumni Memorial Fieldhouse Alumni Memorial Fieldhouse #First Union Center (now named Wachovia Center) Hayman Hall Hayman Hall Hayman Hall #Palestra
3 3 1 1 1 1 1 1 1 3 3 3 3 3 3 3 3 3 3 3	2 2 1 1 1 1 1 1 2 2 2 2 2 2 2 3 3	2008 2009 1989 1990 1991 1991 ON Yr. 1983 1982 1987 2000 2003 2000 SYLVAN Yr. 1982 1983 1984 1987 1988 2000 1983 1988 1989 1986 1986 1991 2004 2005 2011 2001	Regional Regional Regional MW 1st MW 1st MW 1st MW 2nd Round W 1st W 1st W 1st W 1st W 1st W 1st-2nd W 1st-2nd W 1st-2nd W Rgnl NIA Round E 1st Final Four ME OR ME 1st E Rgnl E Rgnl E 1st-2nd Rgnl Rgnl E Rgnl 1st-2nd	Oklahoma City Oklahoma City Oklahoma City Stillwater Stillwater Stillwater Stillwater Stillwater Stillwater Stillwater City Corvallis Eugene Eugene Eugene Eugene Fortland City Cheyney Cheyney Cheyney Cheyney Philadelphia	#Ford Center #Ford Center Gallagher-lba Arena Gallagher-lba Arena Gallagher-lba Arena Gallagher-lba Arena Gallagher-lba Arena Gallagher-lba Arena Facility Gill Coliseum McArthur Court Memorial Coliseum Facility Cope Hall Cope Hall Cope Hall Alumni Memorial Fieldhouse Alumni Memorial Fieldhouse #First Union Center (now named Wachovia Center) Hayman Hall Hayman Hall Hayman Hall #McGonigle Hall #Palestra #Palestra #Palestra #Palestra The Liacouras Center The Liacouras Center The Liacouras Center #Mellon Arena



Arkansas' Delmonica DeHorney.

Question...

Name the eight cities that have hosted the Women's Final Four more than once?

Answer...

Atlanta (1993, 2003); Austin, Texas (1985, 1987); Indianapolis (2005, 2011); Los Angeles (1984, 1992); New Orleans (1991, 2004); Norfolk, Virginia (1982, 1983); San Antonio, Texas (2002, 2010); and Tacoma, Washington (1987, 1988).

1	1	1986	E 2nd	University Park	Recreation Hall
1	1	1991	E 2nd	University Park	Recreation Hall
1 1	1 1	1992 1993	W 2nd E 2nd	University Park University Park	Recreation Hall Recreation Hall
3	2	1994	MW 1st-2nd	University Park	Recreation Hall
3	2	1995	MW 1st-2nd	University Park	Recreation Hall Recreation Hall
	2	1996 2000	W 1st-2nd	University Park	
3 3	2	2000	MW 1st-2nd ME 1st-2nd	University Park University Park	Bryce Jordan Center Bryce Jordan Center
3	2	2003	ME 1st-2nd	University Park	Bryce Jordan Center
6	3	2006 2011	1st-2nd 1st-2nd	University Park University Park	Bryce Jordan Center Bryce Jordan Center
1	1	1987	E 2nd	Villanova	John E. duPont Pavilion
i	i	1988	E 1st	Villanova	John E. duPont Pavilion
RH	OD	E ISLAI	ND		
G	S	Yr.	Round	City	Facility
1	1	1986 1990	E 1st E 2nd	Providence Providence	Alumni Hall Alumni Hall
i	i	1991	E 1st	Providence	Alumni Hall
1	1	1992	ME 1st	Providence	Alumni Hall
		I CARC		C:L-	For allian
G	S	Yr. 1989	Round ME 2nd	City Clemson	Facility Littlejohn Coliseum
i	i	1990	E 1st	Clemson	Littlejohn Coliseum
1	1	1991	E 2nd	Clemson	Littlejohn Coliseum
1 1	1 1	1992 1993	E 1st MW 1st	Clemson Clemson	Littlejohn Coliseum Littlejohn Coliseum
3	2	1996	MW 1st-2nd	Clemson	Littlejohn Coliseum
3	2	1999	ME 1st-2nd	Clemson	Littlejohn Coliseum
1	1	1982	MW 1st	Columbia	Carolina Coliseum
1	1	1986 1988	ME 1st MW 1st	Columbia Columbia	Carolina Coliseum Carolina Coliseum
1	1	1989	MW 1st	Columbia	Carolina Coliseum
1	1	1990	ME 1st	Columbia	Frank McGuire Arena (name change)
3	2	1997 1997	E Rgnl E 1st-2nd	Columbia Columbia	Frank McGuire Arena Frank McGuire Arena
		SSEE	L 13t ZIIG	Coldinibia	Trank Wedaire Arena
G	S	Yr.	Round	City	Facility
3	2	2004	MW 1st-2nd	Chattanooga	McKenzie Arena
3	2	2005 2009	Rgnl 1st-2nd	Chattanooga	McKenzie Arena McKenzie Arena
1	1	1987	ME 1st	Chattanooga Cookeville	Eblen Center
i	i	1990	ME 1st	Cookeville	Eblen Center
1	1	1982	ME 1st	Knoxville	Stokely Athletics Center
3	2	1982	ME Rgnl	Knoxville	Stokely Athletics Center
1 1	1 1	1983 1984	ME 1st ME 1st	Knoxville Knoxville	Stokely Athletics Center Stokely Athletics Center
3	2	1984	ME Rgnl	Knoxville	Stokely Athletics Center
1 1	1 1	1985 1986	ME 1st ME 2nd	Knoxville Knoxville	Stokley Athletics Center Stokely Athletics Center
i	i	1987	ME 2nd	Knoxville	Stokely Athletics Center
3	2	1987	ME Rgnl	Knoxville	Stokely Athletics Center
1	1	1988	E 2nd	Knoxville	Thompson-Boling Arena
1 1	1 1	1989 1990	E 2nd E 2nd	Knoxville Knoxville	Thompson-Boling Arena Thompson-Boling Arena
3	2	1990	Final Four	Knoxville	Thompson-Boling Arena
1 3	1	1991 1991	ME 2nd ME Rgnl	Knoxville Knoxville	Thompson-Boling Arena Thompson-Boling Arena
1	1	1992	ME 2nd	Knoxville	Thompson-Boling Arena
1	1 2	1993 1994	ME 2nd ME 1st-2nd	Knoxville Knoxville	Thompson-Boling Arena
3	2	1995	ME 1st-2nd	Knoxville	Thompson-Boling Arena Thompson-Boling Arena
3	2	1995	ME Rgnl	Knoxville	Thompson-Boling Arena
3	2	1996 1997	E 1st-2nd MW 1st-2nd	Knoxville Knoxville	Thompson-Boling Arena Thompson-Boling Arena
3	2	1998	ME 1st-2nd	Knoxville	Thompson-Boling Arena
3	2	1999 2000	E 1st-2nd ME 1st-2nd	Knoxville Knoxville	Thompson-Boling Arena Thompson-Boling Arena
3	2	2001	ME 1st-2nd	Knoxville	Thompson-Boling Arena
3	2	2002	MW 1st-2nd	Knoxville	Thompson-Boling Arena
3	2	2003 2003	ME 1st-2nd ME Rgnl	Knoxville Knoxville	Thompson-Boling Arena Thompson-Boling Arena
6	3	2005	1st-2nd	Knoxville	Thompson-Boling Arena
333333333333633	2	2010 2011	1st-2nd 1st-2nd	Knoxville Knoxville	Thompson-Boling Arena Thompson-Boling Arena
1	1	1982	ME 1st	Memphis	MSU Fieldhouse
3	2	2000	ME Rgnl	Memphis	#The Pyramid
3	2	2010	Regional	Memphis	#FedEx Forum
1	1	1989	E 1st	Nashville	Alumni Memorial Fieldhouse
1	1	1990	ME 1st	Nashville	Memorial Gym (name change)
1 1	1 1	1991 1992	ME 1st E 2nd	Nashville Nashville	Memorial Gym Memorial Gym
3	2	1994	E 1st-2nd	Nashville	Memorial Gym

3 3 3 3 6	2 2 2 2 2 2 3	1995 1996 1998 2001 2002 2006 1993	W 1st-2nd ME 1st-2nd ME Rgnl MW 1st-2nd MW 1st-2nd 1st-2nd MW 2nd	Nashville Nashville Nashville Nashville Nashville Nashville Nashville	Memorial Gym Memorial Gym Memorial Gym Memorial Gym Memorial Gym Memorial Gym #Striplin Gymnasium
TE	XAS	5			, ,
G 1 1 3 1 3 1 3 1 3 1	\$ 1 1 1 2 1 2 1 2 1 2 1 2 1 2 1	Yr. 1983 1984 1985 1985 1986 1986 1987 1987 1988 1988 1988 1989	Round MW 1st MW 1st ME 1st Final Four MW 2nd MW Rgnl E 2nd Final Four MW 2nd WW Rgnl W 2nd W Rgnl W 2nd	City Austin	Facility Frank Erwin Center
3	2	1990	MW Rgnl	Austin	Frank Erwin Center
1 3	1	1991 1991	MW 1st MW Rgnl	Austin Austin	Frank Erwin Center Frank Erwin Center
1 1	1 1	1992 1993	W 2nd MW 2nd	Austin	Frank Erwin Center
3	2	1994	MW Rgnl	Austin Austin	Frank Erwin Center Frank Erwin Center
3	2	1997 2002	E 1st-2nd E 1st-2nd	Austin Austin	Frank Erwin Center Frank Erwin Center
3 6	2	2004 2007	W 1st-2nd 1st-2nd	Austin Austin	Frank Erwin Center Frank Erwin Center
3	2	2010	1st-2nd	Austin	Frank Erwin Center
6	3	1991 2005	MW 2nd 1st-2nd	Beaumont Dallas	Montagne Center #Reunion Arena
3	2	2007 2011	Rgnl Rgnl	Dallas Dallas	#Reunion Arena American Airlines Center
1 1	1 1	1992 1993	MW 2nd W 2nd	Lubbock Lubbock	Lubbock Municipal Coliseum Lubbock Municipal Coliseum
3	2	1994	MW 1st-2nd	Lubbock	Lubbock Municipal Coliseum
3	2	1995 1996	ME 1st-2nd MW 1st-2nd	Lubbock Lubbock	Lubbock Municipal Coliseum Lubbock Municipal Coliseum
3	2	1998 1998	MW 1st-2nd MW Rgnl	Lubbock Lubbock	Lubbock Municipal Coliseum Lubbock Municipal Coliseum
3	2	1999	MW 1st-2nd	Lubbock	Lubbock Municipal Coliseum
3	2	2000	ME 1st-2nd ME 1st-2nd	Lubbock Lubbock	United Spirit Arena United Spirit Arena
3	2	2002	W 1st-2nd MW 1st-2nd	Lubbock Lubbock	United Spirit Arena United Spirit Arena
3 1	2 1	2009 1988	1st-2nd W 1st	Lubbock Nacogdoches	United Spirit Arena Stephen F. Austin Coliseum
1 1	1	1989 1990	W 2nd W 2nd	Nacogdoches Nacogdoches	Stephen F. Austin Coliseum Stephen F. Austin Coliseum
i 1	i 1	1991 1992	MW 1st MW 2nd	Nacogdoches Nacogdoches	Stephen F. Austin Coliseum
1	1	1993	MW 2nd	Nacogdoches	Johnson Coliseum (name change) Johnson Coliseum
3	2	1993 1996	MW Rgnl MW Rgnl	Nacogdoches Nacogdoches	Johnson Coliseum Johnson Coliseum
3	2	2002 2006	Final Four Regional	San Antonio San Antonio	#Alamodome #AT&T Center
3	2	2010	Final Four	San Antonio	#Alamodome
3	2	2002 2011	E 1st-2nd 1st-2nd	Waco Waco	Ferrell Center Ferrell Center
	ΆH	Yr.	Daund	City	Engility
G 3	S	2001	Round MW 1st-2nd	City Salt Lake City	Facility Jon M. Huntsman Center
3 VF	2 RM	2011 ONT	1st-2nd	Salt Lake City	Jon M. Huntsman Center
G	S	Yr.	Round	City	Facility
1 VII	1 RGII	1993 NIA	E 1st	Burlington	Patrick Gym
G	S	Yr.	Round	City	Facility
3	2	1999 2004	E 1st-2nd E 1st-2nd	Blacksburg Blacksburg	Cassell Coliseum Cassell Coliseum
1	1	1986	E 2nd	Charlottesville	University Hall
1 1	1 1	1987 1988	ME 2nd E 2nd	Charlottesville Charlottesville	University Hall University Hall
1	1	1989	E 2nd	Charlottesville	University Hall
1 1	1 1	1990 1991	E 2nd MW 2nd	Charlottesville Charlottesville	University Hall University Hall
1 3	1	1992 1992	E 2nd E Rgnl	Charlottesville Charlottesville	University Hall University Hall
1	1	1993	E 2nd	Charlottesville	University Hall
3	2	1994	ME 1st-2nd	Charlottesville	University Hall

Question...

How many times has the Women's Final Four been hosted by the same city in consecutive years?


Answer...

Norfolk, Virginia, hosted the Women's Final Four in 1982 and 1983, and Tacoma, Washington, did the honors in 1987 and 1988.



Connecticut's Tina Charles

3	2	1995	E 1st-2nd	Charlottesville	University Hall			
3 3 3 3 3	2	1996 1996	E 1st-2nd E Rgnl	Charlottesville Charlottesville	University Hall University Hall			
3	2	1997	W 1st-2nd	Charlottesville	University Hall			
3	2	2000	ME 1st-2nd	Charlottesville	University Hall			
3 1	2 1	2011 1987	1st-2nd E 2nd	Charlottesville Harrisonburg	John Paul Jones Arena JMU Convocation Center			
i	i	1988	E 2nd	Harrisonburg	JMU Convocation Center			
1	1	1989	E 1st	Harrisonburg	JMU Convocation Center			
1	1	1991	E 1st	Harrisonburg	JMU Convocation Center			
1 1	1	1982 1983	E 1st E 1st	Norfolk Norfolk	ODU Field House ODU Field House			
1	1	1984	E 1st	Norfolk	ODU Field House			
3	2	1984	E Rgnl	Norfolk	ODU Field House			
1 3	1 2	1985 1985	E 1st E Rgnl	Norfolk Norfolk	ODU Field House ODU Field House			
3	2	1988	E Rgnl	Norfolk	ODU Field House			
1	1	1989	ME 1st	Norfolk	ODU Field House			
1 3	1	1990 1990	E 1st E Rgnl	Norfolk Norfolk	ODU Field House ODU Field House			
1	1	1993	ME 1st	Norfolk	ODU Field House			
1 3	1 2	1993	ME 2nd	Norfolk	ODU Field House			
3	2	1996 1997	E 1st-2nd ME 1st-2nd	Norfolk Norfolk	ODU Field House ODU Field House			
3	2	1998	E 1st-2nd	Norfolk	ODU Field House			
3	2	1999 2000	E 1st-2nd MW 1st-2nd	Norfolk Norfolk	ODU Field House ODU Field House			
3	2	1982	Final Four	Norfolk	#The Scope			
3	2	1983	Final Four	Norfolk	#The Scope			
3	2	2003	E 1st-2nd	Norfolk	Ted Constant Convocation Center			
3 6	2	2004 2006	ME Rgnl 1st-2nd	Norfolk Norfolk	Ted Constant Convocation Center Ted Constant Convocation Center			
6	3	2008	1st-2nd	Norfolk	Ted Constant Convocation Center			
3	2	2010	1st-2nd	Norfolk	Ted Constant Convocation Center			
3	2	1984 1993	Final Four	Richmond Richmond	Richmond Coliseum Richmond Coliseum			
3 1	1	1993	E Rgnl E 1st	Richmond	Robins Center			
3	2	2000	E Rgnl	Richmond	Stuart Siegel Center			
WASHINGTON								
VV.	чэп	INGIO	IN					
G	S	Yr.	Round	City	Facility			
G 1	S	Yr. 1985	Round W 1st	Seattle	Hec Edmundson Pavilion			
G	S	Yr.	Round					
G 1 1 1 1	S 1 1 1 1	Yr. 1985 1986 1987 1988	Round W 1st W 1st W 1st W 2nd	Seattle Seattle Seattle Seattle	Hec Edmundson Pavilion Hec Edmundson Pavilion Hec Edmundson Pavilion Hec Edmundson Pavilion			
G 1 1 1 1 1	\$ 1 1 1 1 1 1	Yr. 1985 1986 1987 1988 1989	Round W 1st W 1st W 1st W 2nd W 1st	Seattle Seattle Seattle Seattle Seattle	Hec Edmundson Pavilion Hec Edmundson Pavilion Hec Edmundson Pavilion Hec Edmundson Pavilion Hec Edmundson Pavilion			
G 1 1 1 1	S 1 1 1 1	Yr. 1985 1986 1987 1988	Round W 1st W 1st W 1st W 2nd	Seattle Seattle Seattle Seattle	Hec Edmundson Pavilion Hec Edmundson Pavilion Hec Edmundson Pavilion Hec Edmundson Pavilion			
G 1 1 1 1 1 1 1 1 3	\$ 1 1 1 1 1 1 1 2	Yr. 1985 1986 1987 1988 1989 1990 1991 1992	Round W 1st W 1st W 1st W 2nd W 1st ME 2nd W 2nd W 2nd W 2nd	Seattle Seattle Seattle Seattle Seattle Seattle Seattle Seattle	Hec Edmundson Pavilion			
G 1 1 1 1 1 1 1 3 1	\$ 1 1 1 1 1 1 1 1 1 1 1 1 1 1 1 1 1 1 1	Yr. 1985 1986 1987 1988 1989 1990 1991 1992 1993	Round W 1st W 1st W 1st W 2nd W 1st ME 2nd W 2nd W Rgnl W 1st	Seattle	Hec Edmundson Pavilion			
G 1 1 1 1 1 1 1 1 3	\$ 1 1 1 1 1 1 1 2	Yr. 1985 1986 1987 1988 1989 1990 1991 1992	Round W 1st W 1st W 1st W 2nd W 1st ME 2nd W 2nd W 2nd W 2nd	Seattle Seattle Seattle Seattle Seattle Seattle Seattle Seattle	Hec Edmundson Pavilion			
G 1 1 1 1 1 1 1 3 1 3	\$ 1 1 1 1 1 1 1 2 1 2	Yr. 1985 1986 1987 1988 1989 1990 1991 1992 1993 1995	Round W 1st W 1st W 1st W 2nd W 1st ME 2nd W 2nd W 8gnl W 1st ME 1st-2nd	Seattle	Hec Edmundson Pavilion Bank of America Arena at			
G 1 1 1 1 1 1 1 3 1 3 3	\$ 1 1 1 1 1 1 2 1 2 2	Yr. 1985 1986 1987 1988 1989 1990 1991 1992 1993 1995 1996	Round W 1st W 1st W 1st W 2nd W 1st ME 2nd W 2nd W 2nd W 1st ME 1st-2nd W Rgnl W Rgnl	Seattle	Hec Edmundson Pavilion Bank of America Arena at Hec Edmundson Pavilion			
G 1 1 1 1 1 1 1 3 1 3 3	\$ 1 1 1 1 1 1 2 1 2 2	Yr. 1985 1986 1987 1988 1989 1990 1991 1992 1993 1995 1996	Round W 1st W 1st W 1st W 2nd W 1st ME 2nd W 2nd W 2nd W 1st ME 1st-2nd W Rgnl W Rgnl	Seattle	Hec Edmundson Pavilion Bank of America Arena at Hec Edmundson Pavilion (name change) Bank of America Arena at			
1 1 1 1 1 1 1 3 3 3 3 3	\$ 1 1 1 1 1 1 1 2 1 2 2 2 2	Yr. 1985 1986 1987 1988 1989 1990 1991 1992 1993 1995 1996 2004	Round W 1st W 1st W 1st W 2nd W 1st ME 2nd W 2nd W 2nd W Rgnl W 1st ME 1st-2nd W Rgnl W Rgnl	Seattle	Hec Edmundson Pavilion Bank of America Arena at Hec Edmundson Pavilion (name change) Bank of America Arena at Hec Edmundson Pavilion			
1 1 1 1 1 1 1 3 3 3 3 3 6	\$ 1 1 1 1 1 1 1 1 1 2 1 2 2 2 2 3 3 3	Yr. 1985 1986 1987 1988 1990 1991 1992 1993 1995 1996 2004 2005	Round W 1st W 1st W 1st W 2nd W 1st ME 2nd W 2nd W 8gnl W 1st ME 1st-2nd W 8gnl W 1st A 1st-2nd W 1st-2nd	Seattle	Hec Edmundson Pavilion Gank of America Arena at Hec Edmundson Pavilion Name change) Bank of America Arena at Hec Edmundson Pavilion Bank of America Arena at Hec Edmundson Pavilion			
1 1 1 1 1 1 1 3 3 3 3 3	\$ 1 1 1 1 1 1 1 1 2 1 2 2 2 2 3	Yr. 1985 1986 1987 1988 1989 1990 1991 1992 1993 1995 1996 2004	Round W 1st W 1st W 1st W 2nd W 1st ME 2nd W 2nd W 2nd W Rgnl W 1st ME 1st-2nd W Rgnl W 1st	Seattle	Hec Edmundson Pavilion Bank of America Arena at Hec Edmundson Pavilion (name change) Bank of America Arena at Hec Edmundson Pavilion Bank of America Arena at Hec Edmundson Pavilion			
G 1 1 1 1 1 1 1 1 3 3 3 3 3 6 6 6 3	\$ 1 1 1 1 1 1 1 1 2 1 2 2 2 2 3 3 2	Yr. 1985 1986 1987 1988 1989 1990 1991 1992 1993 1995 1996 2004 2005 2010	Round W 1st W 1st W 1st W 2nd W 1st ME 2nd W 2nd W 2nd W Rgnl W 1st ME 1st-2nd W Rgnl W 1st Agnl Tst-2nd St-2nd St-2nd	Seattle	Hec Edmundson Pavilion Gank of America Arena at Hec Edmundson Pavilion Name change) Bank of America Arena at Hec Edmundson Pavilion			
G 1 1 1 1 1 1 1 1 3 3 3 3 3 6 6 3 3 3 3 3	\$ 1 1 1 1 1 1 1 1 1 2 2 2 2 2 3 3 2 2	Yr. 1985 1986 1987 1988 1989 1990 1991 1992 1993 1995 1996 2004 2005 2009 2010	Round W 1st W 1st W 1st W 2nd W 1st ME 2nd W Rgnl W 1st ME 1st-2nd W Rgnl W Rgnl W 1st-2nd W Rgnl	Seattle	Hec Edmundson Pavilion Grand Favilion Hec Edmundson Pavilion Hec Edmundson Pavilion Bank of America Arena at Hec Edmundson Pavilion			
G 1 1 1 1 1 1 1 1 3 3 3 3 3 3 3 3 3 3	\$ 1 1 1 1 1 1 1 1 2 1 2 2 2 2 2 2 2 2 2	Yr. 1985 1986 1987 1988 1989 1990 1991 1992 1993 1995 1996 2004 2005 2009 2010	Round W 1st W 1st W 1st W 2nd W 2nd W 2nd W 8gnl W 1st ME 2rd W 8gnl W 1st A 1st-2nd W 8gnl W 1st-2nd W 8gnl U 8gnl W 8gnl	Seattle	Hec Edmundson Pavilion Game Edmundson Pavilion Bank of America Arena at Hec Edmundson Pavilion			
G 1 1 1 1 1 1 1 1 3 3 3 3 3 6 6 3 3 3 3 3	\$ 1 1 1 1 1 1 1 1 1 2 2 2 2 2 2 3 3 2 2 2 2	Yr. 1985 1986 1987 1988 1989 1990 1991 1992 1993 1995 1996 2004 2005 2009 2010	Round W 1st W 1st W 1st W 2nd W 1st ME 2nd W 2nd W Rgnl W 1st ME 1st-2nd W Rgnl W Rgnl W 1st ME 1st-2nd W Rgnl W Rgnl W Rgnl W Rgnl W Rgnl U Rgnl U Rgnl	Seattle	Hec Edmundson Pavilion Gank of America Arena at Hec Edmundson Pavilion (name change) Bank of America Arena at Hec Edmundson Pavilion			
G 1 1 1 1 1 1 1 1 1 3 3 3 3 3 3 3 3 3 3	\$ 1 1 1 1 1 1 1 1 2 1 2 2 2 2 2 2 2 2 2	Yr. 1985 1986 1987 1988 1989 1990 1991 1992 1993 1995 1996 2004 2005 2009 2010 2001 2008 2011 1988	Round W 1st W 1st W 1st W 2nd W 2nd W 1st ME 2nd W 8gnl W 1st ME 1st-2nd W 8gnl W 1st-2nd U 8gnl W 8gnl W 1st-2nd U 8gnl U 8gnl U 9gnl U	Seattle Tacoma	Hec Edmundson Pavilion Grant Gemundson Pavilion Bank of America Arena at Hec Edmundson Pavilion #Spokane Veterans Memorial Arena #Spokane Veterans Memorial Arena #Carthey Athletic Center			
G 1 1 1 1 1 1 1 1 3 3 3 3 3 3 3 3 3 3 3	\$ 1 1 1 1 1 1 1 1 1 2 1 2 2 2 2 2 2 2 2	Yr. 1985 1986 1987 1988 1989 1990 1991 1992 1993 1995 2004 2005 2009 2010 2001 2008 2011 2011 1988 1989	Round W 1st W 1st W 1st W 2nd W 2nd W 1st ME 2nd W 8gnl W 1st ME 1st-2nd W 8gnl W 1st-2nd W 8gnl W 8gnl W 1st-2nd Ist-2nd Ist-2nd Ist-2nd Final Four	Seattle	Hec Edmundson Pavilion Gank of America Arena at Hec Edmundson Pavilion Sank of America Arena at Hec Edmundson Pavilion Sank of America Arena at Hec Edmundson Pavilion Bank of America Arena at Hec Edmundson Pavilion			
G 1 1 1 1 1 1 1 1 3 3 3 3 3 3 3 3 3 3 3	\$ 1 1 1 1 1 1 1 1 1 2 1 2 2 2 2 2 2 2 2	Yr. 1985 1986 1987 1988 1989 1990 1991 1992 1993 1995 1996 2004 2005 2009 2010 2001 2008 2011 1988	Round W 1st W 1st W 1st W 2nd W 2nd W 1st ME 2nd W 8gnl W 1st ME 1st-2nd W 8gnl W 1st-2nd W 8gnl W 8gnl W 1st-2nd Ist-2nd Ist-2nd Ist-2nd Final Four	Seattle Tacoma	Hec Edmundson Pavilion Gank of America Arena at Hec Edmundson Pavilion (name change) Bank of America Arena at Hec Edmundson Pavilion #Spokane Veterans Memorial Arena #Spokane Veterans Memorial Arena #Spokane Veterans Memorial Arena McCarthey Athletic Center #Tacoma Dome #Tacoma Dome			
G 1 1 1 1 1 1 1 1 1 3 3 3 3 3 3 3 3 3 3	\$ 1 1 1 1 1 1 1 1 1 1 2 1 2 2 2 2 2 2 2	Yr. 1985 1986 1987 1988 1989 1990 1991 1992 1993 1995 1996 2004 2005 2009 2010 2001 2008 2011 2011 1988 1989 VIRGIN	Round W 1st W 1st W 1st W 2nd W 2nd W 1st ME 2nd W 8gnl W 1st ME 1st-2nd W 8gnl W 8gnl W 1st-2nd U 8gnl W 8gnl W 1st-2nd U 8gnl U 1st-2nd U 8gnl U 1st-2nd U 8gnl U 1st-2nd U 8gnl U 9gnl U 9gn	Seattle Tacoma Tacoma	Hec Edmundson Pavilion Bank of America Arena at Hec Edmundson Pavilion (name change) Bank of America Arena at Hec Edmundson Pavilion #Spokane Veterans Memorial Arena #Spokane Veterans Memorial Arena #Spokane Veterans Memorial Arena McCarthey Athletic Center #Tacoma Dome			
G 1 1 1 1 1 1 1 1 3 3 3 3 3 3 3 3 3 3 4 W G G G G G G G G G G G G G G G G G G	\$ 1 1 1 1 1 1 1 1 1 2 1 2 2 2 2 2 2 2 2	Yr. 1985 1986 1987 1988 1989 1990 1991 1992 1993 1995 1996 2004 2005 2009 2010 2001 2008 2011 2008 2011 1988 1989 VIRGIN Yr. 1992 DNSIN	Round W 1st W 1st W 1st W 2nd W 2nd W 1st ME 2nd W 8gnl W 1st ME 1st-2nd W 8gnl W 1st Ast-2nd U 8gnl W 8gnl W 1st-2nd U 8gnl U 9gnl U 9	Seattle Seattle Ceattle Seattle Seattle Cety Morgantown	Hec Edmundson Pavilion Gank of America Arena at Hec Edmundson Pavilion (name change) Bank of America Arena at Hec Edmundson Pavilion #Spokane Veterans Memorial Arena #Spokane Veterans Memorial Arena #Spokane Veterans Memorial Arena #Spokane Veterans Memorial Arena #Spokane Dome #Tacoma Dome #Tacoma Dome			
G 1 1 1 1 1 1 1 1 1 3 3 3 3 3 3 3 3 3 W G G G G G G G G G G	\$ 1 1 1 1 1 1 1 1 1 1 1 2 2 2 2 2 2 2 2	Yr. 1985 1986 1987 1988 1989 1990 1991 1992 2004 2005 2009 2010 2001 2008 2011 2008 2011 1988 1989 VIRGIN Yr. 1992 DNSIN Yr.	Round W 1st W 1st W 1st W 2nd W 2nd W 2nd W 8gnl W 1st ME 2nd W 8gnl W 1st ME 1st-2nd W 8gnl W 8gnl W 1st ME 1st-2nd Ist-2nd Ist-2nd Ist-2nd Ist-2nd Ist-2nd Regional Ist-2nd Final Four Final Four Final Four Final Four Final Four	Seattle Cety Morgantown City	Hec Edmundson Pavilion Gank of America Arena at Hec Edmundson Pavilion (name change) Bank of America Arena at Hec Edmundson Pavilion #Spokane Veterans Memorial Arena #Spokane Veterans Memorial Arena #Spokane Veterans Memorial Arena McCarthey Athletic Center #Tacoma Dome #Tacoma Dome Facility WVU Coliseum			
G 1 1 1 1 1 1 1 1 3 3 3 3 3 3 3 3 3 3 4 W G G G G G G G G G G G G G G G G G G	\$ 1 1 1 1 1 1 1 1 1 2 1 2 2 2 2 2 2 2 2	Yr. 1985 1986 1987 1988 1989 1990 1991 1992 1993 1995 1996 2004 2005 2009 2010 2001 2008 2011 2008 2011 1988 1989 VIRGIN Yr. 1992 DNSIN	Round W 1st W 1st W 1st W 2nd W 2nd W 1st ME 2nd W 8gnl W 1st ME 1st-2nd W 8gnl W 1st Ast-2nd U 8gnl W 8gnl W 1st-2nd U 8gnl U 9gnl U 9	Seattle Seattle Ceattle Seattle Seattle Cety Morgantown	Hec Edmundson Pavilion Gank of America Arena at Hec Edmundson Pavilion (name change) Bank of America Arena at Hec Edmundson Pavilion #Spokane Veterans Memorial Arena #Spokane Veterans Memorial Arena #Spokane Veterans Memorial Arena #Spokane Veterans Memorial Arena #Spokane Dome #Tacoma Dome #Tacoma Dome			



Maryland's Kristi Toliver.

Future Dates and Sites

Tournament

Year	First Round	Second Round	Regionals	Women's Final Four
2011	March 19-20	March 21-22	March 26-29	April 3 & 5
2012	March 17-18	March 19-20	March 24-27`	April 1 & 3

2012

FIRST AND SECOND ROUNDS

MARCH 17 AND 19 or MARCH 18 AND 20

- Hilton Coliseum, Ames, Iowa Host: Iowa State University
- Pete Maravich Assembly Center, Baton Rouge, Louisiana Host: Louisiana State University
- Stroh Center, Bowling Green, Ohio Host: Bowling Green State University
- -Arena at Harbor Yard, Bridgeport, Connecticut Host: Fairfield University
- Carmichael Arena, Chapel Hill, North Carolina Host: University of North Carolina, Chapel Hill
- Allstate Arena, Chicago, Illinois Host: DePaul University
- Comcast Center, College Park, Maryland Host: University of Maryland
- Reed Arena, College Station, Texas Host: Texas A&M University, College Station
- Jack Stephens Center, Little Rock Arkansas Host: University of Arkansas, Little Rock
- Memorial Gymnasium, Nashville, Tennessee
- Host: Vanderbilt University
- Ted Constant Center, Norfolk Virginia
- Host: Old Dominion University - Lloyd Noble Center, Norman, Oklahoma
- Host: University of Oklahoma
- Joyce Center, Notre Dame, Indiana Host: University of Notre Dame
- McCarthey Athletic Center, Spokane, Washington
- Host: Gonzaga University
- -Tucker Center, Tallahassee, Florida Host: Florida State University
- Mackey Arena, West Lafayette, Indiana Host: Purdue University

REGIONALS

MARCH 24 AND 26 or March 25 AND 27

 Wells Fargo Arena, Des Moines, Iowa Host: University of Northern Iowa **DES MOINES** FRESNO

— SaveMart Center, Fresno, California
 Host: California State University, Fresno

- The Ryan Center, Kingston, Rhode Island Host: University of Rhode Island KINGSTON

RALEIGH PNC Arena, Raleigh, North Carolina Host: North Carolina State University



LSU's Seimone Augustus.

Women's Final Four

Year	Dates	Site and Hosts
2012	April 1 and 3	Pepsi Center, Denver Host: Mountain West Conference
2013	April 7 and 9	New Orleans Arena, New Orleans Host: University of New Orleans
2014	April 6 and 8	Bridgestone Arena, Nashville, Tennessee Host: Ohio Valley Conference
2015	April 5 and 7	St. Pete Times Forum, Tampa Bay, Florida Host: University of South Florida
2016	April 3 and 5	Site TBA, Indianapolis Host: Butler University, Indiana University-Purdue University, Indianapolis (IUPUI), Horizon League



The NCAA's Sue Donohoe (center) and Division I Women's Basketball Committee member Lynn Parkes (right) were on hand to congratulate Tennessee's Pat Summitt (left) after she became the all-time winningest coach in basketball history in 2006. Summitt scored her 1,000th career win on Feb. 6, 2009.